6000 COLUMBUS ROADWAY 8" to 10" Diameters

SPECIFICATIONS

GENERAL

The ____ ft tall decorative post shall be aluminum or steel, one piece construction. The post shall have a cast aluminum, decorative two-piece split base that clasps around the pole and base plate. The 23" diameter x 45" tall cover shall have one access door.

CONSTRUCTION

The decorative base cover shall be designed with a curviform shape and be made of heavy wall, 356 alloy cast aluminum.

Indicate the type of shaft needed.

____ The **round tapered fluted shaft** shall be made of ASTM A572 grade 50, high-strength structural <u>steel</u> or ASTM 6063 <u>aluminum</u>.

The **round tapered smooth shaft** shall be made of ASTM 6063 extruded <u>aluminum</u> and tempered to a T6 condition or ASTM A572 steel.

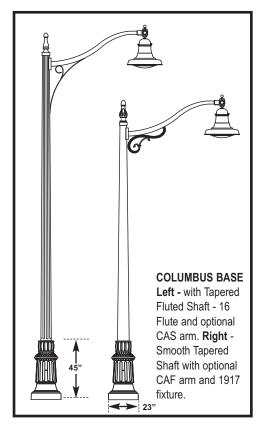
____ The **round straight fluted shaft** shall be made of ASTM A595 grade A, high-strength structural <u>steel</u> or ASTM 6061 <u>aluminum</u>.

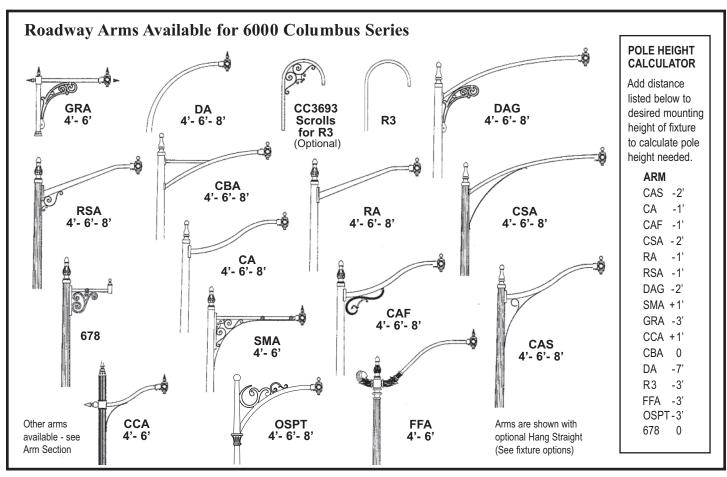
____ The **round straight smooth shaft** shall be made of ASTM 6061 extruded <u>aluminum</u> and tempered to a T6 condition or ASTM A572 steel. It shall have a decorative fluted tenon.

____ The **octagonal tapered shaft** shall be made of ASTM A607 high-strength, tapered structural steel.

INSTALLATION

The cast aluminum fluted base cover shall clamp around the base plate and lower shaft of the pole assembly. It shall be clamped together using tamper-proof stainless steel screws. An access door shall be provided in the pole shaft and in the cast aluminum fluted base cover for wiring and mechanically secured with tamper-proof, stainless steel screws.

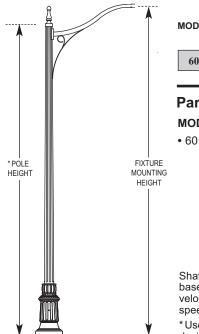




8" to 10" Diameters 6000 COLUMBUS ROADWAY

POSTS / OPTIONS / POST CAPS

BUILDING A PART NUMBER



MODEL / *POLE **FLUTED SHAPE** POST CAP OPTIONS FINISH SHAFT SHAFT **HEIGHT MATERIAL** STYLE (If Applicable) CENTER 60 25 S RTF RDBP BK

Part Number Selections

MODEL *POLE

SHAFT MATERIAL HEIGHT

- S-Steel 20' • 23' A - Aluminum
- G Galvanized • 25
- 30'
- 32'
- 35 40'

SHAFT SHAPE

- RTF Round Tapered Fluted
- RTS-Round Tapered Smooth
- RSF-Round Straight Fluted • RSS-Round
- Straight Smooth • OTS**-Octagon-
- al Tapered Smooth

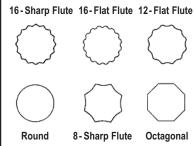
Shaft diameters and wall thickness will be determined by the factory, based on desired pole design with selected options and basic wind velocity (Referenced by AASHTO). Check your local area for wind speed or any other structural requirements.

* Use Pole Height Calculator to determine pole height based on desired mounting height of fixture.

FLUTED SHAPE SHAFT TYPE (Pole Shapes)

(If Applicable)

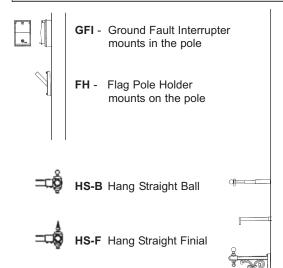
- 16FF 16SF
- 12FF
- 12SF
- 8SF



All Tapered Shafts have a taper of 0.14 inch per foot of length, most shafts are available in steel and/or aluminum.

OPTIONS AVAILABLE

See Accessories Section for more options and information



SBA - Single Banner Arm mounts on the pole **DBA** - Double Banner Arms mount on same side of the pole SBAR-Single Banner Arm and Ring **DSPA**-Double Stepped Planter Arms mount on either side **DHPA**- Double Hooked Planter Arms mount on either side PA478-Decorative Planter Arms with planter rings

PCD - Photo Control mounts 0 on door on pole (SH - Speaker Hub for mounting speaker, floodlight or signal SB - Sign Bracket mounts on pole to hold signs J. WHK - Wreath Hook mounts on pole to hold

POST CENTER CAPS (If Required)

POST CENTER CAP

- RC • RBCC3
- RSSCC
- RSB4 RSB5 RPBP RDBP
- RC RBCC3 RSSCC RSB4
- **OPTIONS AVAILABLE (Above)**
- PCD • GFI • SBAR
- FH • DSPA • SH
- DHPA
- SB • SBA • PA478 WHK DBA
- DB Direct Burial HB Helix Burial

STANDARD FINISHES*

- BKT **Black Textured**
 - WHT White Textured
 - PGT Park Green Textured Architectural Medium ABZT
 - Bronze Textured Dark Bronze Textured *Smooth Finishes are available upon request

CUSTOM FINISHES

01 Old Iron

- RT Rust
- WBR Weathered Brown

decorations

- CD Cedar
- WBK Weathered Black
- TT Two Tone

STERNBERG SELECT **FINISHES**

- Verde Green VG
- Swedish Iron SI
- OWGT Old World Grav Textured

