

Model: SPJ160-M

Finish: Rusty

Forever Bright



Finish: Our naturally etched finishes will withstand the test of time. All finishes are

individually treated insuring consistency. Our meticulous application results

in a fixture that truly becomes "a one of a kind".

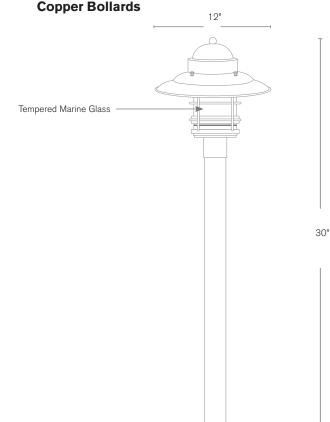
Available in 12V or 120V Electrical:

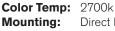
Labels: ETL Standard Wet Label

C-ETL

Higher Lumen Packages Available **Consult Customer Service**

Solid Brass & **Copper Bollards**





DESCRIPTION

Model#:

Material:

Electrical:

Engine: Lumens:

Direct Burial or Anchor Mount

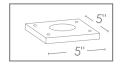
SPJ160-M

Solid Brass

300

12V or 120V FB-TAB-6W

LED: Nichia



Model: DM5 Deck Mount Option



Wet Listed



ORDERING INFORMATION Model# **Finishes Wattage** Color Temp. **Electrical** Lumens **SPJ160-M 6W** 300 2700K **12V** = Verde GM = Gun Metal 6W 300 2700K 12V B = Black 4000K 120V = Moss R = Rusty = Aged Brass 5000K MBR = Matte Bronze PVDP = PVD Polished PVDS = PVD Satin = Raw Copper WWW.SPJLIGHTING.COM