

Model: SPJ-GDG-SQP

Finish: Verde

Forever Bright

SPECIFICATION FEATURES

Finish: Our naturally etched finishes will withstand the test of time. All finishes are

individually treated insuring consistency. Our meticulous application results

in a fixture that truly becomes "a one of a kind".

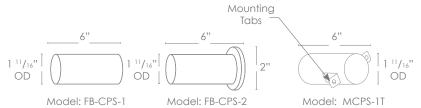
Available in 8-15V or 120V Electrical:

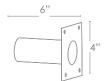
Labels: ETL Standard Wet Label

C-ETL

Mounting Sleeves

The Versatile GDG Series







Model: FB-CPSI-CM

1 11/16" OD

Model: FB-CPS1-4

Lumens: 200 Optic:

DESCRIPTION

Model#:

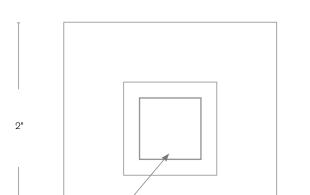
Engine:

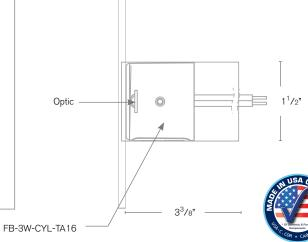
Wide Angle Flood Color Temp: 2700K

SPJ-GDG-SQP

FB-3W-CYL-TA16 (standard)

8-15V, 120V **Electrical:** Recessed Mounting: LED: Nichia







Tempered

Model#	Finishes V		Wattage 3W	Optics WIDE ANGLE FLOOD	Lumens 200	Color Temp.	Electrical 8-15V
SPJ-GDG-SQP							
	M = Moss B AG = Aged Brass R MBR = Matte Bronze P\		3W	Wide Angle Flood	200	2700K 4000K 5000K	8-15V 120V

www.spjlighting.com