#### DESCRIPTION

The Concise™ LED luminaire features a rugged and low profile housing construction incorporating patent pending, modular LED LightBAR™ technology. Through superior optical control, the Concise luminaire delivers uniform and energy conscious illumination optimized to improve vehicular movement and pedestrian safety. UL/cUL listed for wet locations.

Catalog #	Туре
Project	
Comments	Date
Prepared by	

McGraw-Edison

#### SPECIFICATION FEATURES

#### Construction

One-piece, low copper die-cast aluminum housing features heavy wall construction for superior heat transfer and resistance to corrosion. Formed aluminum faceplate is secured via four stainless steel fasteners and is recessed for clean mating of door and housing. Optional tamperproof Torx™-head fasteners offer vandal resistant access to the electrical compartment.

#### Optics

Choice of nine patented, highefficiency AccuLED Optics™ distributions. Optics are precisely designed to shape the light output, maximizing efficiency and application spacing. AccuLED Optics technology creates consistent distributions with the scalability to meet customized application requirements. Offered Standard in 4000K (+/- 275K) CCT and minimum 70 CRI. Optional 3000K CCT, 5000K CCT and 5700K CCT.

#### **Electrical**

LFD drivers mount to die-cast aluminum back housing for optimal heat sinking, operation efficacy, and prolonged life. Standard drivers feature electronic universal voltage (120-277V 50/60Hz), 347V 60Hz or 480V 60Hz operation. 480V is compatible for use with 480V Wye systems only. Greater than 0.9 power factor, less than 20% harmonic distortion, and is suitable for operation in -40°C to 40°C ambient environments. All fixtures are shipped standard with 10kV/10kA common and differential - mode surge protection. LightBARs feature an IP66 enclosure rating and maintain greater than 95% lumen maintenance at 60,000 hours per IESNA TM-21. Occupancy sensor and dimming options available.

#### Mounting

Standard fixture mounts to a square or octagonal 4" surface or recessed j-box via heavy gauge painted quick mount box complete with toolless removable cable allowing for hands-free fixture wiring. Single carton packaging of

housing and quick mounting box for contractor friendly arrival of product to site. Optional mounting methods include rigid or free swinging pendant, trunnion mount and wall mount and surface mount configurations.

#### Finish

Cast components and mounting box finished in a super TGIC polyester powder coat paint, 2.5 mil nominal thickness for superior protection against fade and wear. Standard colors include black, bronze, grey, white, dark platinum and graphite metallic. RAL and custom color matches available. Options to meet Buy American Act requirements.

#### Warranty

Five-year warranty.



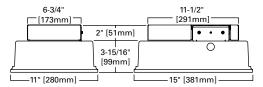
## CNC CONCISE LED

1 - 4 LightBARs Solid State LED

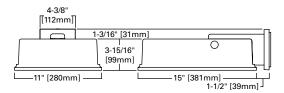
**CANOPY LUMINAIRE** 

## MOUNTING METHODS

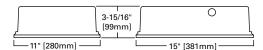
## J-Box Mount [Standard]



## Wall Mount [WM]



## Surface Mount [SM]



## BAA BUY AMERICAN ACT



## CERTIFICATION DATA

UL/cUL Listed LM79 / LM80 Compliant IP65 Fixture Rating IP66 LightBARs ISO 9001

# ENERGY DATA

>0.9 Power Factor <20% Total Harmonic Distortion 120V-277V/50 & 60Hz, 347V/60Hz, 480V/60Hz

-40°C Minimum Temperature 40°C Ambient Temperature Rating 50°C Ambient Temperature Rating (HA option)

SHIPPING DATA Approximate Net Weight: 16 lbs. (8 kgs.)



CNC CONCISE LED page 2

## POWER AND LUMENS BY BAR COUNT (21 LED LIGHTBARS)

Number of LightBARs		E01	E02	E03	E04	
Drive Current		350mA Drive Current				
Power (Wa	tts)	25W	52W	75W	97W	
Current @	<b>120V</b> (A)	0.22	0.44	0.44 0.63		
Current @	<b>277V</b> (A)	0.10	0.20	0.20 0.28		
Power (Wa	tts)	31W	58W	58W 82W		
Current @	<b>347V</b> (A)	0.11	0.19	0.28	0.29	
Current @	Current @ 480V (A)		0.15	0.20	0.21	
cα	Lumens	3,108	6,215	9,323	12,431	
Cu	BUG Rating	B2-U0-G1	B3-U0-G1	B3-U0-G2	B4-U0-G2	
sα	Lumens	3,066	6,131	9,197	12,262	
Su	BUG Rating	B2-U0-G1	B3-U0-G1	B3-U0-G2	B4-U0-G2	
	Lumens	3,092	6,184	9,276	12,368	
WΩ	BUG Rating	B2-U0-G1	B3-U0-G2	B3-U0-G3	B4-U0-G3	
GL2	Lumens	2,928	5,856	8,784	11,712	
GLZ	BUG Rating	B1-U0-G1	B1-U0-G2	B2-U0-G2	B2-U0-G2	
GL3	Lumens	2,969	5,937	8,906	11,875	
GL3	BUG Rating	B1-U0-G1	B1-U0-G2	B2-U0-G2	B2-U0-G2	
CLA	Lumens	2,882	5,764	8,646	11,528	
GL4	BUG Rating	B1-U0-G1	B1-U0-G2	B2-U0-G2	B2-U0-G2	
RW	Lumens	3,004	6,007	9,011	12,015	
RVV	BUG Rating	B2-U0-G2	B3-U0-G3	B3-U0-G3	B3-U0-G3	
CPL/CPR	Lumens	2,693	5,387	8,080	10,774	
GPL/GPR	BUG Rating	B1-U0-G2	B1-U0-G2	B1-U0-G3	B2-U0-G3	

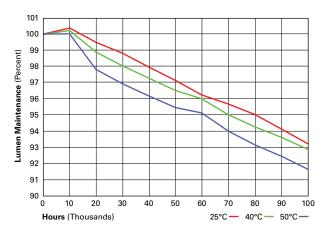
## POWER AND LUMENS BY BAR COUNT (7 LED LIGHTBARS)

Number of LightBARs		F01	F02	F03	F04	
Drive Current		1A Drive Current				
Power (Wa	tts)	26W	55W	78W	102W	
Current @	120V (A)	0.22	0.46 0.66		0.86	
Current @	<b>277V</b> (A)	0.10	0.21	0.29	0.37	
Power (Wa	tts)	32W	60W 85W		105W	
Current @ :	Current @ 347V (A)		0.19	0.19 0.28		
Current @	<b>480V</b> (A)	0.09	0.15	0.21	0.22	
cα	Lumens	2,565	5,131	7,696	10,262	
Cu	BUG Rating	B2-U0-G1	B3-U0-G1	B3-U0-G1	B3-U0-G2	
sα	Lumens	2,531	5,061	7,592	10,123	
Su	BUG Rating	B2-U0-G1	B3-U0-G1	B3-U0-G2	B4-U0-G2	
wα	Lumens	2,553	5,105	7,658	10,210	
WG	BUG Rating	B2-U0-G1	B3-U0-G2	B3-U0-G3	B4-U0-G3	
GL2	Lumens	2,417	4,834	7,251	9,668	
GLZ	BUG Rating	B1-U0-G1	B1-U0-G1 B1-U0-G2		B2-U0-G2	
GL3	Lumens	2,451	4,901	7,352	9,803	
GLS	BUG Rating	B1-U0-G1	B1-U0-G1	B1-U0-G2	B2-U0-G2	
GL4	Lumens	2,379	4,758	7,138	9,517	
GL4	BUG Rating	B1-U0-G1	B1-U0-G2	B1-U0-G2	B2-U0-G2	
RW	Lumens	2,480	4,959	7,439	9,918	
L NA	BUG Rating	B1-U0-G1	B2-U0-G2	B3-U0-G3	B3-U0-G3	
CPL/CPR	Lumens	2,224	4,447	6,671	8,894	
CPL/CPR	BUG Rating	B1-U0-G1	B1-U0-G2	B1-U0-G3	B1-U0-G3	

## LUMEN MAINTENANCE

Ambient Temperature	25,000 Hours*	50,000 Hours*	60,000 Hours*	100,000 Hours	Theoretical L70 (Hours)
25°C	> 99%	> 97%	> 96%	> 93%	> 450,000
40°C	> 98%	> 97%	> 96%	> 92%	> 425,000
50°C	> 97%	> 96%	> 95%	> 91%	> 400,000

<sup>\*</sup> Per IESNA TM-21 data.



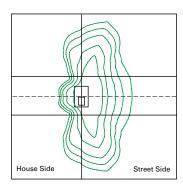
## LUMEN MULTIPLIER

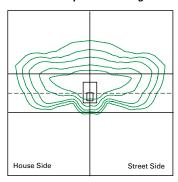
Ambient Temperature	Lumen Multiplier		
10°C	1.02		
15°C	1.01		
25°C	1.00		
40°C	0.99		
50°C	0.96		

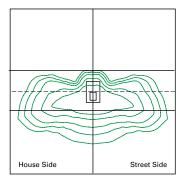
page 3 **CNC** CONCISE LED

## **OPTIC ORIENTATION**

## Dotted lines represent driving lanes.







## ORDERING INFORMATION

Sample Number: CNC-E04-LED-E1-SQ-TW

Product Family	Number of LightBARs 1, 2	Lamp Type	Voltage	Distribution		Color
CNC=Concise BAA-CNC=Concise, Buy American Act Compliant <sup>13</sup>	E01=(1) 21 LED LightBAR <sup>3</sup> E02=(2) 21 LED LightBARs E03=(3) 21 LED LightBARs E04=(4) 21 LED LightBARs F01=(1) 7 LED LightBARs F02=(2) 7 LED LightBARs F03=(3) 7 LED LightBARs F04=(4) 7 LED LightBARs	LED=Solid State Light Emitting Diodes	E1=Electronic (120V-277V) 347=347V 480=480V <sup>4</sup>	CQ=Concentrated Type V Square SQ=Type V Square WQ=Wide Type V Square GL2=Type II w/Glare Control GL3=Type III w/Glare Control GL4=Type IV w/Glare Control RW=Rectangular CPL=90° Forward Throw Perimeter CPR=90° Forward Throw Perimeter		AP=Grey BZ=Bronze BK=Black DP=Dark Platinum GM=Graphite Metallic TW=True White
Options (Add as Suffix)				Access	ories (Order Separately)14	
HA=50°C High Ambient Temperature Rating 6 2L=Two Circuits 7.8 7050= WM=Wall Mount 190=Optics Rotated 90° Left R90=Optics Rotated 90° Right TR=Tamper-Resistant Fasteners 1703= 7050=				r 277V. Must Specify Voltage) <sup>11</sup> phtBARs) <sup>12</sup>		3=10kV Circuit Module Replacement =Field-Installed Wire Guard

- NOTES:

  1. Standard 4000K CCT and greater than 70CRI.

  2. 21 LED LightBAR powered at 350mA, 7 LED LightBAR powered at 1A.
- 2. 21 LED LightBAR powered at 350mA, 7 LED LightBAR powered at 1A.
  3. Not available with 2L two circuits option.
  4. Only for use with 480v Wye systems. Per NEC, not for use with ungrounded systems, impedance grounded systems or corner grounded systems (commonly known as Three Phase Three Wire Delta, Three Phase High Leg Delta and Three Phase Corner Grounded Delta systems).
  5. Not available with 14 A option. Not available in E04 or F04.
  6. Not available in models with E04 or F04.
  7. Available in models with E02-E04, or F02-F04. Low-level output varies by bar count specified. Consult factory.
  8. Consult factory before ordering in combination with OSX option.
  9. Surface mount configuration limited to 25°C ambient conditions.
  10. Lead times apply. See website for IES files.
  11. Available with E01 and F01 configurations only. Rated for 25°C ambient operating temperature.
  12. Housed in external box mounted to the luminaire. Available in E02-E04 and F02-F04 configurations. Replace X with number of LightBARs (e.g., OS2) controlled by the occupancy sensor, default time delay setting is 15-minutes. Standard lens covers up to 12' mounting height, 360° and maximum 20' diameter. For other configurations, consult customer service.
  13. Only product configurations with this designated prefix are built to be compliant with the Buy American Act of 1933 (BAA). Please refer to DOMESTIC PREFERENCES website for more information. Components shipped separately malyzed under domestic preference requirements.

- 14. Accessories sold separately will be separately analyzed under domestic preference requirements. Consult factory for further information.

