Project	(Catalog #	Туре	
Prepared by		Notes	Date	



Lumière

EON 303-B2-LEDB4

Bollard

Typical Applications

- Hospitality Commerical Landscape Outdoor Area/Site Residential
- Architectura

Interactive Menu

- Order Information page 2
- Product Specifications page 2
- Lumen Maintenance page 3
- Product Warranty

Product Certification







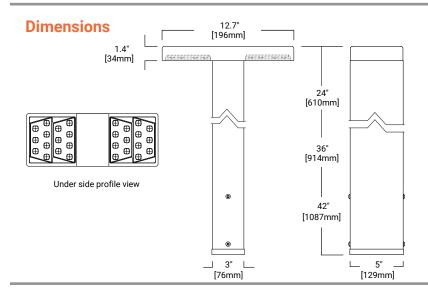


Product Features



Top Product Features

- Full Cut Off Downlight, 24", 36" or 42" height
- 2700K, 3000K, 3500K or 4000K Color Temperature and Amber 585-595nm)
- · Type II, Type IV or Type V Optics
- Patented AccuLED OpticsTM System
- Universal Input LED Driver Included (120 277V, 50/60 Hz)
- ELV or 0-10 Dimming



TECHNICAL DATA

50°C Maximum Temperature Rating External Supply Wiring 90°C Minimum



Lumière **EON 303 B2-LEDB4**

Order Information

SAMPLE ORDER NUMBER: 303-B2-LEDB4-2700-120-T2-DIM10-BK-42-EDGE-PC1-LAB

Domestic Preferences	Series	Color Temperature	Input Voltage	Optics	Dimming	Finish	Height	Options
Domestic Preferences ⁽⁸⁾	Series	Color Temperature	Input Voltage	Optics	Dimming	Finish ⁽³⁾	Height ⁽⁴⁾	Options ⁽⁵⁾
[Blank]=Standard BAA=Buy American Act	303-B2-LEDB4 Head contains four (4) Mini LightBAR™	2700K=2700K 3000K=3000K 3500K=3500K 4000K=4000K TSAM=Turtle Safe Amber (585-595nm)	UNV=120-277V ⁽¹⁾ 120=120V 277=277V ⁽²⁾	T2=Type II, Lateral Throw T4=Type IV, Forward Throw T5X=Type V, Extra Wide Flood	DIMELV =Trailing Edge Phase Dimming Driver DIM10 =0-10V Dimming Driver	Painted BK=Black BZ=Bronze CS=City Silver WT=White Premium Paint AP=Grey DP=Dark Platinum GM=Graphite Metallic	24=24" 36=36" 42=42"	EDGE=Edge lit glass lens PC1=Photocontrol 120V ^(e) PC2=Photocontrol 208- 277V ^(e) LAB=Less Anchor Bolts & Template ⁽⁷⁾
Notes (8) Only product configurations with this designated prefix are built to be compliant with the Buy American Act of 1933 (BAA). Please refer to <u>DOMESTIC PREFERENCES</u> website for more information. Components shipped separately may be separately analyzed under domestic preference requirements.	Notes	Notes	Notes (1) Universal Voltage (UNV) is standard unless specifying Photocontrol or Receptacle (RIU or RL - 120V) options. (2) Specify for PC2 option only.	Notes	Notes	Notes (3) Custom and RAL color matching available upon request. Consult factory for further information.	Notes (4) Bollard heights are nominal (shown in inches).	Notes (5) Add suffix in the order shown. (6) Must specify voltage when ordering. (7) When specifying LAB option the anchor bolts and template need to be ordered seperately 7581-01PK.

Product Specifications

Construction

- The head of the 303-B2-LEDB4 is precision machined from corrosion resistant 6061-T6 aluminum
- · Body is extruded aluminum and adjustable mounting base is cast from corrosion resistant aluminum alloy
- · Stainless steel hardware is included
- Four (4) 3/8" x 12" galvanized anchor bolts and a galvanized steel anchor bolt template are standard
- Specify option -LAB and order the anchor bolt/ template kit seperately (Catalog: 7581-01PK)

Optical

- LightBAR™ and optical assembly are sealed by a clear, impact resistant tempered glass lens
- The optical assembly is available in three distributions: T2 (lateral throw), T4 (forward throw) and T5X (Flood)
- Available in several color temperatures: 2700K, 3000K, 3500K, 4000K and TSAM (Amber)
- Both color temperature and distribution must be specified when ordering - see catalog logic for
- · edge-lit option is available

Electrical

- · The bollard is standard with an ELV trailing edge phase dimmable driver that accepts a universal input (120-277, 50/60Hz)
- The standard driver is ELV trailing edge phase dimable
- · An optional 0-10V dimming driver is also available
- · Both driver options incorporate surge protection
- The photocell option comes in either a 120V or 277V
- Please see Option section for more detail

- Luminaire and mounting base are double protected by a RoHS compliant chemical film undercoating and polyester powdercoat paint finish
- The mounting base is painted black
- The luminaire housing and head are available in a variety of standard colors
- RAL and custom color matches are available upon request
- As an option, the Eon bollards are also available in colors to match other outdoor Cooper lighting Solutions product lines, such as Invue
- See the Finish section in the ordering detail for more

 $\bullet\,$ The LightBAR $^{\text{\tiny TM}}$ cover plates are standard white.

Approvals

- UL and cUL listed standard wet label.
- Tested according to IESNA LM-79 and LM-80 procedures
- **ROHS Compliant**
- IP66 Ingressed Protection rated

Warranty

Lumiere warrants the EON series of fixtures against defects in material and workmanship for five (5) years. Auxiliary equipment such as LED drivers carries the original manufacturer's warranty



Lumen Maintenance

	nbient perature	TM-21 Lumen Maintenance (72,000 Hours)	TM-21 Reported L70(10k) (Hours)	Theoretical L70 (Hours)	
2	25°C				
4	40°C	> 94%	> 60,000	365,000	
	50°C				

Current Draw

Model	Line Voltage	Current Draw		
303-B2-LEDB4	120-277V, 50/60Hz	0.26A		

Max Load Rating

Options	Line Voltage	Max Load Rating		
PC1	120V, 50/60Hz	10001/ + 4 0 2 4		
PC2	208-277V, 50/60Hz	1000V-+A, 8.3A		

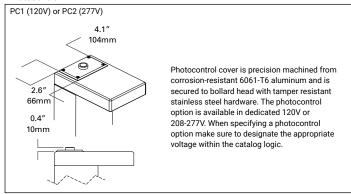
Lumens - CRI/CCT Table

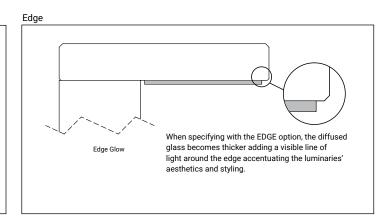
Optic Type	Distribution	Watts	Delivered Lumens	LPW	CCT (K) / Color	CRI nom. / Wavelength	B-U-G Rating
			2408	79	2700	90	
T2		30.6	2477	81	3000	80	
		30.0	2693	88	3500	80	B1-U0-G1
(Lateral Throw)			2634	86	4000	80	
		24	781	33	TSAM	585-595nm	
			2504	82	2700	90	
T4		30.6	2575	84	3000	80	
		30.6	2800	92	3500	80	B1-U0-G2
(Forward Throw)			2739	90	4000	80	
		24	764	32	TSAM	585-595nm	
			2431	79	2700	90	
T5X		30.6	2501	82	3000	80	
			2719	89	3500	80	B1-U0-G3
(Extra Wide Flood)			2660	87	4000	80	
		24	689	29	TSAM	585-595nm	

NOTES: 1 When the LCF option is selected use a lumen multiplier of .85

Options

Photocontrol





Technical Notes

1. Adjustable mounting base - Cast aluminum mounting base is equipped with the patented LumaLevel" leveling system that includes mounting base, 70 shore neoprene base, stainless steel hardware and a slot to accommodate two inbound and outbound 3/4" conduits. It provides quick installation, easy adjustment, secure mounting and protection from vibration.

