Lumière

DESCRIPTION

Cambria 204 is an ultra-compact MR16 low voltage halogen fixture. The housing design incorporates an integral heat sink that promotes longer lamp life. An integral, adjustable lamp shroud provides convection cooling and glare control. It is available with a fully adjustable side swivel stem (204) or adjustable center rear swivel (204-CRS). Various lenses, louvers and color or dichroic filters can be combined - up to three at once - to create multiple lighting effects. Lumière's exclusive Siphon Protection System (S.P.S.) prevents water from siphoning into the fixture through its own lead wires.

Catalog #	Туре
Project	
Comments	Date
Prepared by	

SPECIFICATION FEATURES

Material

Housing, hood, lamp shroud and mounting stem are precisionmachined from corrosionresistant 6061-T6 aluminum billet, brass, bronze, copper or stainless steel.

Finish

Fixtures are double protected by a chromate conversion undercoating and polyester powdercoat paint finish, surpassing the rigorous demands of the outdoor environment. A variety of standard colors are available.

Hood & Lamp Shroud

Hood is removable for easy relamping and accepts up to three internal accessories at once (lenses, louvers, filters) to achieve multiple lighting effects. The flush lens design sheds water and minimizes debris collection. The integral, adjustable lamp shroud provides convection cooling and glare control.

Gasket

Housing and hood are sealed with a high temperature silicone o-ring gasket to prevent water intrusion.

ens

Tempered glass lens, factory sealed with high temperature adhesive to prevent water intrusion and breakage due to thermal shock.

Mounting Stem

Model 204 includes fully adjustable side-mounted swivel stem, providing 340° tilt and 360° rotation for easy aiming. An adjustable center rear swivel model is also available (204-CRS). All models include 1/2" NPS threaded male fitting. Stainless steel aim-locking mechanisms are standard. Lumière's exclusive Siphon Protection System (S.P.S.) prevents water from siphoning into the fixture through its own lead wires.

Hardware

Stainless steel hardware is standard to provide maximum corrosion-resistance.

Socket

Ceramic socket with 250° CTeflon® coated lead wires and GU5.3 bi-pin base.

Electrical

Remote 12V transformer required (not included). Available from Lumière as an accessory - see the Accessories & Technical Data section of this catalog for details.

Lamp

Not included. Soraa lamp compatible (10W Max).

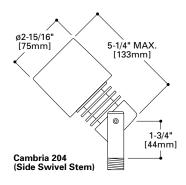
Warranty

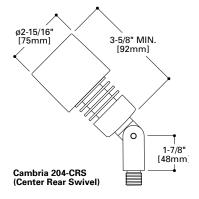
Lumière warrants its fixtures against defects in materials & workmanship for three (3) years. Auxiliary equipment such as transformers, ballasts and lamps carry the original manufacturer's warranty.



204 CAMBRIA HALOGEN

APPLICATIONS: ACCENT / FLOOD







CERTIFICATION DATA

UL and cUL Wet Location Listed LM79 / LM80 Compliant ROHS Compliant IP66 Ingressed Protection Rated

TECHNICAL DATA 75W (max.) MR16 Low Voltage

ORDERING INFORMATION

Sample Number: 204-CRS-75MR16-12-BZ

Series	Construction	Source	Voltage	Finish
204=MR16 Cambria Accent Fixture w/ Integral Heat Sink and Adjustable Hood	=Standard Side Swivel Stem, 1/2" NPS CRS=Center Rear Swivel Stem, 1/2" NPS	75MR16 =75W Max Halogen MR16, GU5.3 Base	12 =12V	Painted BK=Black BZ=Bronze CS=City Silver VE=Verde WT=White



OPTICAL ACCESSORIES - ORDER SEPARATELY

Filters (2.00" Diameter)	Optical Lenses (2.00" Diameter)	Optical Louvers (2.00" Diameter)
F71 = Peach Dichroic	LSL=Linear Spread Lens	LVR=45° Hex Cell Louver
F72 = Amber Dichroic	(elongates standard beam	(reduces glare)
F73 = Green Dichroic	spread)	
F74 = Medium Blue	DIF=Diffused Lens	
F75 = Yellow Dichroic	(provides even illumination)	
F76 = Red Dichroic	OSL=Overall Spread Lens	
F77 = Dark Blue Dichroic	(increases standard beam	
F78 = Light Blue Dichroic	spread)	
F79 = Neutral Density Dichroic		
F80 = Magenta Dichroic		
F22 = Red Color		
F33 = Blue Color		
F44 = Green Color		
F55 =Yellow Color		
F66 = Mercury Vapor		

MOUNTING ACCESSORIES - ORDER SEPARATELY

Ground Mounting

GS01= 1-1/2"x 6-3/4" (38mm x 171mm) cast zinc ground spike.

GS03= 2-3/8" x 6-5/8" 960mm x 168mm) aluminum ground spike with integral 12V wiring compartment. Specify powder paint finish (BK.BZ.CS.VE.WT)

GS04= 1" x 16-1/2" (25mm x 419mm) aluminum ground spike with integral 12V wiring com-

partment. Specify powder paint finish (BK,BZ,CS,VE,WT) $\textbf{GS05} = 1\text{''} \times 16\text{-}1/2\text{''} (48\text{mm} \times 438\text{mm}) \text{ black polycarbonate ground spike with } 2\text{''}-13\text{''} \text{ height}$

adjustment - requires fixture with extended stem. $\textbf{GS06} = 2^{\prime\prime} \times 10\text{-}1/2^{\prime\prime} \text{ (51mm x 267mm) plate steel/brass spiral ground spike.}$

GS08 = 1-7/8" x 8" (48mm x 203mm) black ABS ground spike.

GS13= 3-3/4" x 4-1/2" (95mm x 114mm) brass/stainless steel 3 prong ground spike.

Surface / Wall Mounting - specify powder paint finish (BK,BZ,CS,VE,WT)

FS1 = 2-7/8" x 4-5/8" (73mm x 117mm) rectagular wall plate or box cover with single 1/2 NPS mounting hole.

FS2 = 2-7/8" x 4-5/8" (73mm x 117mm) rectagular wall plate or box cover with dual 1/2 NPS mounting holes.

RS1= 4-1/2" (144mm) machined aluminum standard round wall plate with single 1/2 NPS mounting hole.

RS2= 4-1/2" (114mm) machined aluminum standard round wall plate with single 1/2 NPS mounting hole.

 $\label{thm:model} \textbf{TM01} = 2 \cdot 3/16'' \times 1 \cdot 1/2'' \ (71 \text{mm x 38mm}) \ \text{round mount for installation on trees or other wood surfaces with 1/2 NPS mounting hole.}$

 $\label{thm:compartment} \textbf{TM05} = 3-7/8'' \times 2'' \ (98\text{mm} \times 51\text{mm}) \ \text{rectangular tree/surface mount with wiring compartment} \\ \text{and single 1/2 NPS mounting hole.}$

Low Voltage Tree Mounting - specify finish (BK,BZ,CS,VE,WT)

 $\label{thm:modes} \textbf{TM04} = 2 \cdot 1/2'' \times 4 \cdot 1/4'' \ (64 \text{mm x } 108 \text{mm}) \ \text{expanding tree strap with self adjusting tension release for one fixture mount. Designed for a maximum tree diameter of 24'' (610 \text{mm}).$

TM04-2= two fixture mount.

TM04-3= three fixture mount.

TM04-4 = four fixture mount.

TR07= tree friendly ring with adjustable stand-offs. Accomidates 18"-24" (457mm - 610mm) treR diameter.

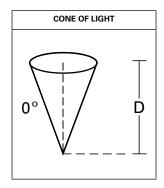
TR07-2= two fixture mount.

TR07-3= three fixture mount.

TR07-4 = four fixture mount. **TR07-6** = six fixture mount.

CAMBRIA 204 MR16 HALOGEN PHOTOMETRY DATA

Horizontal Illuminance on Surface - Cambria 204 Standard Recessed Hood - 75W MR16



Filename	204-75MR16-12-BK-NSP.ies		
Lamp	75W MR16 NSP		
СВСР	12,300		
Distance	FC	Beam Diameter	
2'	3075	0'6"	
4'	769	1'0"	
6'	342	1'6"	
8'	192	2'0"	
10'	123	3'0"	
15'	54	4'0"	

Filename	204-75MR16-12-BK-NFL.ies		
Lamp	75W MR16 NFL		
CBCP	4,600		
Distance	FC	Beam Diameter	
2'	1150	1'0"	
4'	287	2'0"	
6'	128	3'6"	
8'	72	4'6"	
10'	46	6'0"	
15'	20	9'0"	

CCT MULTIPLIER TABLE

LAMP WATTAGE	MULTIPLIER
20W	0.27
35W	0.48
50W	0.82

Filename	204-75MR16-12-BK-FL.ies		
Lamp	75W MR16 FL		
СВСР	2,100		
Distance	FC	Beam Diameter	
2'	525	0'6"	
4'	131	1'0"	
6'	58	1'6"	
8'	33	2'0"	
10'	21	3′0"	
15'	9	4'0"	

NOTES AND FORMULAS

- Beam diameter is to 50% of maximum footcandles, rounded to the nearest half-foot.
- Footcandle values are initial. Apply appropriate light loss factors where necessary.
- Bare lamp data shown. Consult lamp manufacturers to obtain detailed specifications for their lamps.

