## LUMEC by (§ignify

Urban

### Renaissance

RN20-RN30-RNS20 Pendant

Designed to exceed the aesthetic expectations of city planners, lighting designers, and other outdoor lighting professionals, the **Renaissance** stands as a tribute to history. The **Renaissance** mixes refinement together with ambition. The design reflects and evokes late 19th and early 20th century styling and is perfectly suited for most urban and rural areas. The state-of-the-art technology inside provides exceptional photometric performance, a long lifespan, and ease of maintenance.



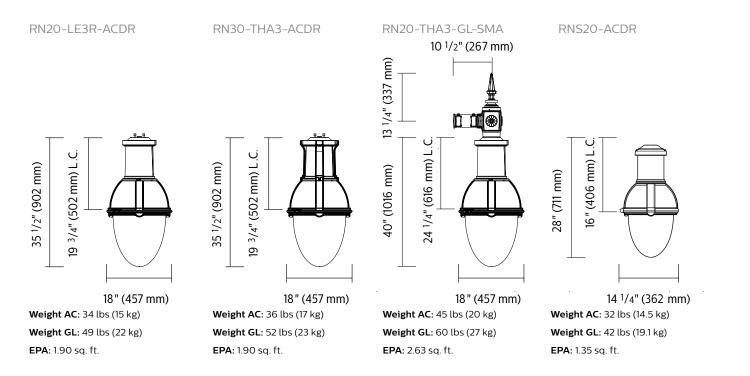
Project:	
Location:	
Cat.No:	
Туре:	
Lamps:	Qty:
Notes:	

### Ordering guide sample



### Luminaires

Conform to the UL 1598 and CSA C22.2 No. 250.0-08 standards.



# RN20-RN30-RNS20 Renaissance

Pendant

### Lamp/HID

Wattage	RN20 / RN30		RNS20 / RNS30		
	THA3-GL THB3-GL	THA3-ACDR THB3-ACDR	THB3-ACDR	THC3-ACDR TSC3-ACDR	THC3-GL TSC3-GL
50 MH, medium			•		
70 MH, medium			•	•	
100 MH, medium			•		
150 MH, medium					
175 MH, mogul					
200 MH, mogul				RB	RB
250 MH, mogul			N/A	N/A	N/A
400 MH, mogul		N/A	N/A	N/A	N/A
50 HPS, mogul					
70 HPS, mogul					
100 HPS, mogul					
150 HPS, mogul					
200 HPS, mogul				N/A	RB
250 HPS, mogul			N/A	N/A	RB
400 HPS, mogul		N/A	N/A	N/A	N/A

Options

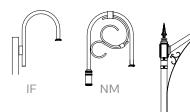
Available. N/A: Not available. RB: Remote Ballast Required.

### Voltage / HID

HID <sup>1</sup>	FS	Fusing
120	HS	House shield
208	PH7	Button-type photoelectric cell
240	PHE	
277		cover and finial. Available with SMA option only)
347	CR1	Decorative crown #1
480	DC1	4 decorative hooks
Multi-top	ballast also available. DE1	Decorative deflector

### Mountings

Consult the eCatalog for details and the complete line of mountings





YR4/YR6/YR8

### Adaptors





The luminaire is suspended by means of a mounting adaptor

with a 1-1/4" (32mm) npt threaded hole accepting a threaded tube from the mounting. (retrofit adaptor for existing mounting)



MA2 1-1/2" (38mm) npt threaded hole accepting a threaded tube from the mounting. (retrofit adaptor for existing mounting)



RS61 RS856 R92



### SMA

The luminaire is suspended by means of a decorative side-mounting cast-aluminum adaptor. This adaptor accepts tubes from 1-5/8" to 2-3/8" (41 to 60 mm) and is adjustable to more or less than 50. The adaptor features a cast-aluminum decorative cover and finial.

### Optical System / HID

(Lamps	s not included) THA optics (RN20/RN30) Sealed optical chamber consisting of a reflector permanently assembled of top of an internal prismatic globe. Horizontal lamp.		Asymmetrical shield available on (HS)
	THB optics (RN20/RN30) Sealed optical chamber consisting of a reflector permanently assembled of top of an internal prismatic globe. Vertical lamp.	THB3 Asymmetrical > House shield available in option (HS)	
	THC/TSC optics (RNS20/ RNS30) Optical system with an identical structure as the THB with a vertical reflector. Made for lower mounting heights.		Asymmetrical Asymmetrical shield available on (HS)

In the above optics, the sleeve and shutter permit exact positioning of the lamp.

THA & THB refrators available in:

ACDR: Acrylique (max.250 W: THA, 200 W: THB) - GL: Borosilicate glass Add suffix to optical system code.

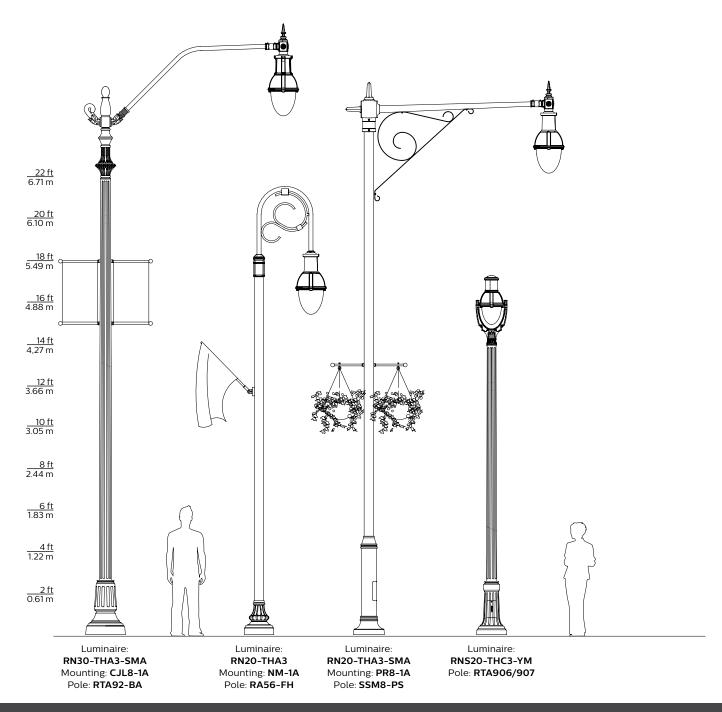
### Poles and Pole Options

Consult the eCatalog for details and the complete line of poles.

## RN20-RN30-RNS20 Renaissance

### Pendant

### Assembly examples



# (s)ignify