### LIGHTOLIER

by Signify

## **Downlighting**

Calculite 2"

C2LW Lensed Wall Wash



The Calculite 2" family features downlight, accent adjustable, and lensed wall wash serving as a complete recessed offering to accommodate all recessed application needs. The 50° light cut off and multiple adjustable beam angles provide quality light in a miniature aperture.

Complete luminaire = Engine + Trim + Accessories (optional)
Optional frames available (see page 2)

Project:	
Location:	
Cat.No:	
Туре:	
Lamps:	Qty:
Nata -	

#### **Engine**

Series <sup>1</sup>	Style	Lumens	CRI	ССТ	Beam	Dimming/Voltage	Flange
	LW		9				
C2R Calculite 2" round C2S Calculite 2" square	LW Lensed Wall Wash	06 600lm 09 900lm 15 1500lm	<b>9</b> 90CRI	27 2700K 30 3000K 35 3500K 40 4000K		UPZU 0-10V 1%, ELV 3%, Triac 3% Unv (120V/277V) LU Lutron PEQ, 100% - 0.1% Unv (120V/277V)	- Flanged (leave blank) F Flangeless <sup>2</sup>

Trim example: C2RLWWT

Series	Style LW	Finish	Flange
C2R Calculite 2" round	LW Lensed Wall Wash	WT Textured white	- White F Flangeless <sup>2</sup>
C2S Calculite 2" square		WH White (matte) BK Black (painted matte) BT Textured black BZ Bronze D Aluminum diffuse CD Clear diffuse (applied finish)  Special painted finishes available with RAL number.	White (matte)     Matching reflector     F Flangeless <sup>2</sup>

- 1. Standard light engine may be used as a remodeler. Optional traditional frame-in kits are available.
- $2. \ \ \mathsf{Flangeless} \ \mathsf{option} \ \mathsf{code} \ \mathsf{must} \ \mathsf{be} \ \mathsf{ordered} \ \mathsf{for} \ \mathsf{both} \ \mathsf{light} \ \mathsf{engine} \ \mathsf{and} \ \mathsf{trim}. \ \mathsf{Mud-in} \ \mathsf{ring} \ \mathsf{is} \ \mathsf{integral} \ \mathsf{with} \ \mathsf{the} \ \mathsf{light} \ \mathsf{engine}.$
- 3. Requires IRT9015 IR remote & Interact Pro App for commissioning.

#### Accessories (order & install separately)

example: C2RLW06927FLUPZU

#### Accessories

SBA Interact Ready System Bridge Accessory (refer to Philips System Bridge Accessory specification sheet for options and details)<sup>3</sup>

SWZDT SpaceWise wireless controller with dwell time functionality (order with UPZ dimming option only)









## Round and Square Lensed Wall Wash

#### **Applications**

- Ideal for use in retail, restaurants, residential, and office spaces to accentuate the space and provide tactical or ambience lighting from a minimalistic aperture
- The light engine is designed to be installed as a retrofit without need for a frame. Frames are optional to accommodate ceiling construction.
- · Driver pod is tethered electrically to light engine.
- All components are designed to accommodate below ceiling accessibility through the aperture without need for tools.

#### **Dimensions**

- · Max Ceiling Thickness: 1.50"
- · Ceiling Cutout: 3"

#### Frame-in-kits (optional)

- Light engines are designed to be installed as a retrofit without need for a separate frame
- Die formed steel construction with 1/2" collar for ease of cutting the hole in ceiling.
- Optional new construction frames are available to support rought-in wiring in advance of finishing section.
- Rough-in wiring is done on the light engine driver pod.
- · Four models offered:
- 2RN: 2" Round New Construction, Non-IC
- · 2SN: 2" Square New Construction, Non-IC
- · 2RA: 2" Round New Const., IC, AirSeal, CCEA
- 2SA: 2" Square New Const., IC, AirSeal, CCEA

#### **Optical systems**

- TIR optics precisely control the beam pattern. Optics are field changeable.
- PET film provides a clean beam with mitigated spill and precise color mixing. Specially designed upper optic optimizes light distribution on the wall.
- COB (chip on board) provides long useful life with precise color control over time.
- Finishing section trims are durable die cast aluminum with precision painted finish.
   May be easily repainted in the field to match desired aesthetic appeal.
- 50° cutoff angle.

#### **Dimming**

- UPZ option is universal 0-10v (1%), electronic low voltage (3%), and triac (3%) in a single driver
- · Lutron PEQ (L) dimming to 0.1%

#### MesoOptics optical diffusion film

- PET film containing surface relieved, microscopic light diffusing structures/elements.
- Provides a clean beam with mitigated spill at articulated angles.
- Optimizes luminaire efficacy via high optical transmission.
- Homogenizes light engine luminance providing smooth gradients of white light.
- Uniformly lit optical aperture creates a balance of beam precision coupled with smooth gradients of pure white light.

#### **Interact Pro Enterprise**

#### System Bridge Accessory with -SB option:

- A wireless IoT connected lighting solution for large enterprises that span across multiple floors, buildings and require multiple gateways.
- View all your projects under one dashboard and easily compare insights from multiple projects in one view
- Compatible with UID8451/10 wireless dimmer switch, SWS200 wireless scene switch, wireless Occ sensor (OCC SENSOR IA CM IP42 WH 10/1) and wireless Day/Occ sensor (OCC MULTI SENSOR IA CM WH 10/1) and wireless Occupancy or Daylight & Occupancy sensors available.
- Use Interact software and insights to increase building efficiency, achieve building wide integration and optimize space through occupancy analytics.
- SB option in addition to occupancy and daylight sensing supports advanced IoT capabilities such as people estimation analysis, desk level temperature & humidity sensing, noise classification, and BLE beacon.
- Requires compatible Gateway and internet connectivity for commissioning.
- For more information, visit: www.interact-lighting.com/office or www.usa.lighting.philips.com/systems/systemareas/offices

#### SpaceWiseDT (SWZDT)

- Remote mounted and centralized SWZDT module accessory controls multiple luminaires.
- · Compatible with any 0-10v driver
- · 120-347V mains input voltage
- · Up to 730VA load at 120V

#### Light engine

- Die cast heat sinks provide optimized passive thermal management to maximize LED lumen maintenance.
- Precision spun lower collar mechanically attaches to heat sink assembly tool-free via springs.
   Integral leaf springs for flanged configurations allow easy installation into the ceiling or on optional frame-in kits.
- For flangeless applications, mesh mud-in ring is integral to the lower collar eliminating the need to handle/order an accessory. Must specify flangeless light engine and trim.
- Predicted 70% lumen maintenance to >70,000 hours.
- · 32°-86°F ambient operating range (0°-30°C).

#### Labels and listings

- · cULus listed for damp locations
- · CEC Title 24 JA8 certified (full list pending)
- CCEA listing on 2RA/2SA frames

#### Warranty



5 year limited warranty Visit Signify.com/warranties for more information on Signify's standard 5-year limited warranty on complete luminaire systems.

#### 0-10v/ELV/Triac Electrical Tables

Light Engine	Input volts	Input current	Drive current	Input power
C2_06_UPZU	120V	0.08A	250mA	9.8W
	277V	0.04A	_	_
C2_09_UPZU	120V	0.11A	350mA	13.4W
	277V	0.05A	_	_
C2_15_UPZU	120V	0.19A	600mA	23.3W
	277V	0.08A	_	_

#### **Lutron Electrical Tables**

Light Engine	Input volts	Input ourrent	Drive current	Input power
Light Engine	iliput voits	input current	Drive Current	ilibut bowei
C2_06_LU	120V	0.08A	250mA	9.7W
	277V	0.04A	_	_
C2_09_LU	120V	0.11A	350mA	13.6W
	277V	0.05A	_	-
C2_15_LU	120V	0.19A	600mA	23.3W
	277V	0.08A	_	_

## Round and Square Lensed Wall Wash

# interact

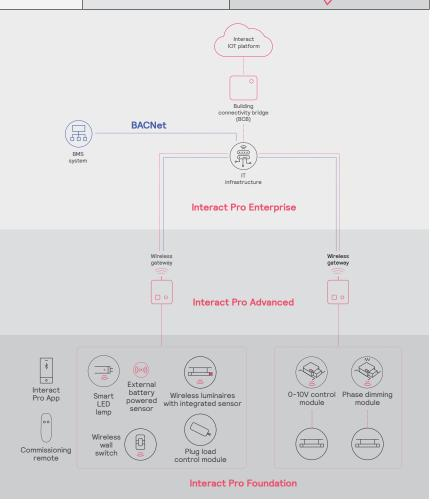
interact			
	Foundation	Advanced	Enterprise
Dimming, grouping, and zoning	<b>✓</b>	<b>✓</b>	<b>~</b>
Bluetooth and ZigBee enabled	<b>✓</b>	<b>✓</b>	<b>~</b>
Motion sensing and daylight harvesting	<b>✓</b>	<b>✓</b>	<b>✓</b>
Integration with 0-10V and phase dimming fixtures	<b>✓</b>	<b>✓</b>	<b>~</b>
Code compliance	<b>✓</b>	<b>✓</b>	<b>~</b>
Granular dimming and dwell time	<b>✓</b>	<b>✓</b>	<b>✓</b>
Energy reporting and monitoring		<b>✓</b>	<b>✓</b>
Scheduling		<b>✓</b>	<b>~</b>
Demand response		<b>✓</b>	<b>~</b>
BMS integration (BACnet)			<b>~</b>
Floor plan visualization			<b>~</b>
IoT sensors for wellness			<b>✓</b>
IoT Apps for productivity			<b>✓</b>

Interact Pro scalable system

#### Currently supported maximum system size

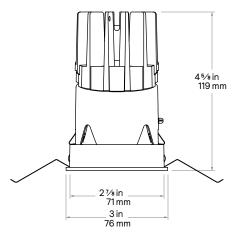
To be able to design the lighting system correctly for the customer, it is important to know the prime characteristics of the system, its possibilities and limitations.

System level	
Total number of gateways	Unlimited
Total number of devices	200 per network
luminaires with integrated sensors	150
• smart TLEDS	150
Total number of ZGP devices (sensors and switches)	50
• sensors	30
• switches	50
zones and groups	64
Group level	
Recommended number of lights	40 (recommended 25)
Number of ZGP devices	5
Number of scenes	16

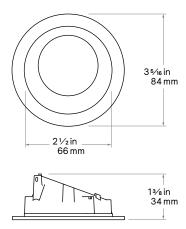


## Round and Square Lensed Wall Wash

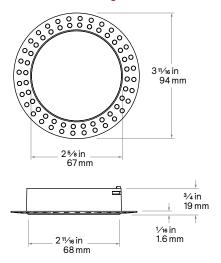
#### **Round Engine**



#### **Round Trim**

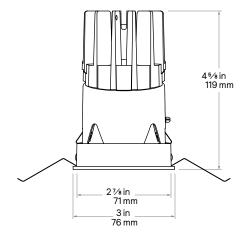


#### Round Mud-in ring

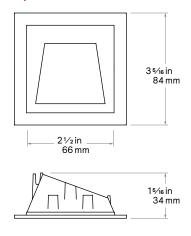


\* Mud-in rings are integral to the light engine. Must order flangeless light engine and trim with (F) option code.

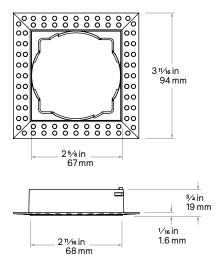
#### **Square Engine**



#### **Square Trim**



#### Square Mud-in ring

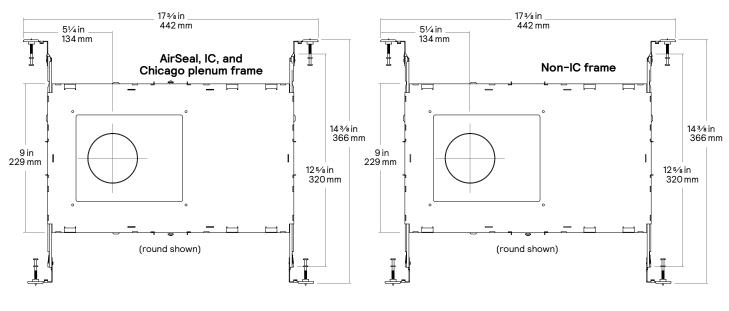


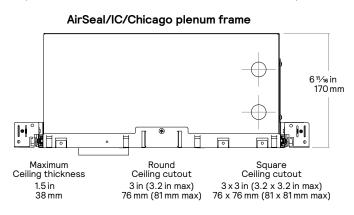
\* Mud-in rings are integral to the light engine. Must order flangeless light engine and trim with (F) option code.

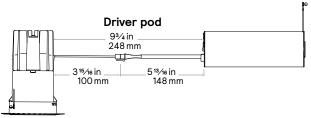
## Round and Square Lensed Wall Wash

#### **Frames**

The standard C2R/C2S light engines may be installed non-IC as a remodeler with no additional frame-in kit required. Optional frames below are available to facilitate ceiling construction







## Round and Square Lensed Wall Wash

Finishes Shown as round reflectors but represent the finish of Calculite square reflectors.



**Matched Reflector** 

Flangeless

Clear diffuse (CD): Diffused painted finish with a hint of sparkle where a refined finish is desired.



**Matched Reflector** 

Flangeless

**Aluminum diffuse (D):** Semi-specular finish that softens the light at the source of the reflector and creates a subtle, even luminance from the reflector cone.



Matched Reflector

Flangeless

**Black Textured (BT):** Textured Matte finish that provides the lowest aperture brightness possible and significantly reduces source identification in a ceiling.



Matched Reflector

Flangeless

**Bronze (BZ):** Matte finish that provides the lowest aperture brightness possible and significantly reduces source identification in a ceiling.



Matched Reflector

Flangeless

White Textured (WT): Textured finish that provides the brightest illuminated aperture and provides the smoothest transition to most ceilings when off (white is only available with a white flange).

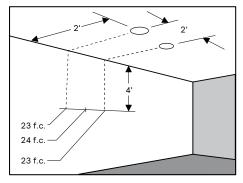




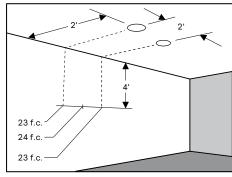
**Mud-in ring (WH):** Low profile, machined aluminum mud-in ring provides a raised rib to plaster up to and a 3/16" flange thickness. The ring is attached to the ceiling material directly via flat head screws (contractor supplied).

## Round and Square Lensed Wall Wash

#### Round



#### Square

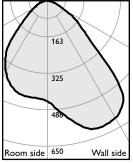


#### Adjustment Factors

Finish	CCT (90CRI)	Lumens
WT = 100% BT = 97% BZ = 97% D = 101% CD = 102%	4000K = 107% 3500K = 100% 3000K = 93% 2700K = 93%	1500Im = 167% 600Im = 66%

#### Round, Wall Wash, 900lm engine, 69 lm/W at 14W

#### Candela Curve



Engine: C2RLW09935FLUPZU Trim: C2RLWWT

Output lumens: 958 lms Input watts: 14 W CRI: 90 min CCT¹: 3500K

Efficacy: 69.0 lm/w Report<sup>2</sup>: STMR-181-R

#### Multiple unit data Footcandles on wall

1.5' on ctr. Distance from ceiling in feet 2 50 52 50 3 40 42 40 26 28 26 5 17 18 17 6 11 12 11 7 8 9 8 8 6 6 9 5

1.5' from wall

#### Multiple unit data Footcandles on wall

	2' from wall				
	5	2' on ctr			
ಕ್ಕ 1	16	17	16		
Distance from ceiling in feet 6 8 2 9 5 7 8 6	28	29	28		
ing 3	29	30	29		
<del></del> 4	23	24	23		
€ 5	16	17	16		
₽ 6	12	13	12		
ဦ 7	9	10	9		
star 8	9 7 5	8	7		
ĕ 9	5	6	5		

#### Multiple unit data

Footcandles on wall

		2' from wall				
		5	3' on ctr	: 💍		
et	1	12	10	12		
n Fe	2	20	18	20		
ng.	2	21	21	21		
<b>≡</b>	4	17	17	17		
E	5	12	9	12		
£	6	9	7	9		
og.	7	7	6	7		
Distance from ceiling in feet	8	5	4	5		
ä	9	5 4	4	4		
				l		

#### Square, Wall Wash, 900lm engine, 69 lm/W at 14W

# Room side 900 Wall side

Engine: C3L10935NZ10U Trim: C3RLWCC

Output lumens: 971 lms lnput watts: 14 W CRI: 90 min CCT 1: 3500K

Efficacy: 69.0 lm/w Report<sup>2</sup>: STMR-173-R

#### Multiple unit data

1.5' from wall

	<u> </u>	.5' on ct	r. 📥		
호 1	28	28	28		
Distance from ceiling in feet 6 8 2 9 5 7 8 6 7 8 9 7 8 9 7 8 7 8 7 8 7 8 7 8 9 9 9 9	37	38	37		
ju 2 Bu 3	26	27	26		
<del></del> 4	18	19	18		
€ 5	14	14	14		
₽ 6	10	11	10		
ဦ 7	8	8	8		
8 sta	6	6	6		
<u>ä</u> 9	5	5	5		

#### Multiple unit data

Footcandles on wall

	2' from wall				
	5	2' on ctr			
± 1	13	13	13		
2 ي	22	23	22		
Distance from ceiling in feet 6 8 2 9 9 6 7 8 7 1	20	21	20		
<del>≣</del> 4	15	15	15		
Ĕ 5	11	12	11		
£ 6	9	10	9		
ဦ 7	8	8	8		
8 gt	6	6	6		
ë 9	5	5	5		
			l		

#### Multiple unit data

Footcandles on wall

		2' from wall		
		6	2' on ctr	
stance from ceiling in feet	1 2	9 16	8 15	9 16
	3	14	14	14
	4	11	11	11
	5	8	9	8
	6	7	7	7
	7	6	6	6
	8	5	4	5 4
ä	9	4	4	4
	Distance from ceiling in feet	Distance from ceiling in feet 6 8 2 9 5 7 8 5 1	1 9 16 16 16 17 18 18 19 19 19 19 19 19 19 19 19 19 19 19 19	2'on ctr 2'on ctr 2'on ctr 2 1 9 8 2 16 15 5 3 14 14 11 11 5 8 9 6 7 7

- 1. Correlated Color Temperature within specs as defined in ANSI\_NEMA\_ANSLG C78.377-2008: Specifications for the Chromaticity of Solid State Lighting Products.
- 2. Tested using absolute photometry as specified in LM79: IESNA Approved Method for the Electrical and Photometric Measurements of Solid-State Lighting Houcust.



© 2021 Signify Holding. All rights reserved. The information provided herein is subject to change, without notice. Signify does not give any representation or warranty as to the accuracy or completeness of the information included herein and shall not be liable for any action in reliance thereon. The information presented in this document is not intended as any commercial offer and does not form part of any quotation or contract, unless otherwise agreed by Signify.

Signify North America Corporatior 200 Franklin Square Drive, Somerset, NJ 08873 Telephone 855-486-2216 Signify Canada Ltd. 281 Hillmount Road, Markham, ON, Canada L6C 2S3 Telephone 800-668-9008

All trademarks are owned by Signify Holding or their respective owners.