

## Floor Lite Dark Lighter Square

PROJECT:		
TYPE:		
SOURCE:		
NOTES:		

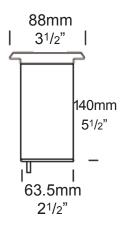
# PURELED SPECIFICATIONS ( C UL) US



LED Chip	Cree XHP-50-2 Plug and Play field replaceable LED board
Luminaire Output	600 Lumens @ 1050mA (6 watts), 420 Lumens @ 700mA (4 watts), 240 Lumens @ 350mA (2 watts), delivered from luminaire with unobstructed beam.
Lumens Per Watt	100 Lumens @ 6 watts minimum, delivered from luminaire with unobstructed beam
CRI (3000K)	90+
Colour Temperatures	2700K, 3000K, 4000K
Beam Angles	15, 25, 38, 60
Ingress Protection	IP67
	Flastronics - F veers
Marranty	Flectronics = 5 years

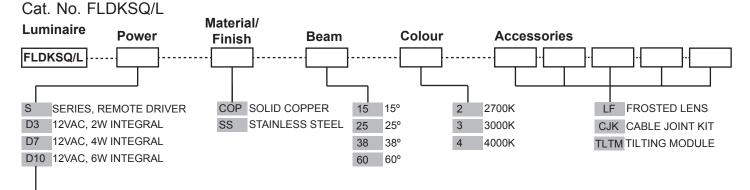
Ingress Protection	IP67
Warranty	Electronics = 5 years Body Cop/SS = 10 years
Standards	AS/NZS 61046 cUL 1838, 2108 CSA C22.2 No.250.7, No.250.0-08 CE





## PRODUCT CONFIGURATION

Please fill in appropriate codes into boxes provided



#### SERIES,

stainless steel)

#### **REMOTE DRIVER REQUIRED:**

Constant current driver Individual fixtures require 6vdc @ 1050mA maximum

#### **12VAC INTEGRAL DRIVER:**

Hunza integrated plug and play driver (included) Input:9-15VAC. Output: 6vdc @ D3=350mA, D7=700mA, D10=1050mA (1050mA limited to ≤ 40°C (104°F) ambient temperature in

#### **OTHER LAMP OPTIONS:**

FLDKSQ/H - MR16 Halogen 12V Lamp

FLDKSQ/SL - MR16 LED Retrofit 12V Lamp (lamps vary by market - please refer to supplier for details)

FLDKSQ/GUH - GU10 120/240V Halogen Lamp (body length increases for all GU10 lamps)

FLDKSQ/GUSL - GU10 LED Retrofit 120/240V Lamp (lamps vary by market - please refer to supplier for details)

Click here for 240v Remote Power Supply Guidance Charts **Click here for USA Remote Power Supply Guidance Charts** 



Click here for halogen specification sheet

## **LUMINAIRE CONSTRUCTION**

## CNC machined from one of the following

#### metals: Copper

Body:  $63.5 \text{mm} (2^{1/2"}) \times 10 \text{mm} (3/8")$ . End cap: solid copper  $63.5 \text{mm} (2^{1/2"}) \text{ rod}$ . Flange: solid copper  $90 \text{mm} (3^{1/2"})$ .

#### 316 Stainless Steel

Body: solid 316 stainless steel 63.5mm ( $2^{1/2}$ ") x 9mm (3/8").

End cap: solid 316 stainless steel 63.5 (21/2") rod. Flange: 316 stainless steel 90mm (31/2").

#### Lens

10mm (3/8") extra clear low iron flush fit shatter resistant glass. Lifetime warranty.

#### Gaskets:

Silicone, iron impregnated 220°C (428°F)

#### Mounting:

Canister to be cast into concrete, concrete block, brick, etc.

#### **Luminaire Weight:**

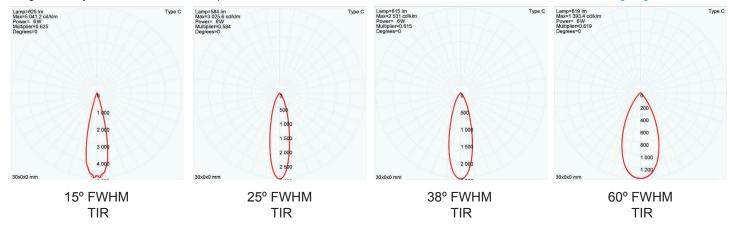
Cop: 2.000kg (4lb 7oz) SS: 1.630kg (3lb 9oz)

## **ACCESSORIES**

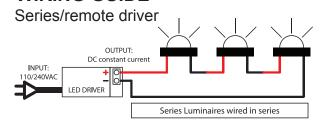
## **BEAM ANGLES**

High efficiency PMMA TIR lenses. Field replaceable

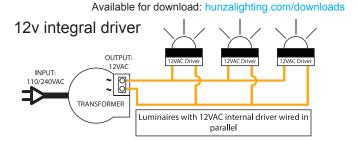
IES files available for download: hunzalighting.com/downloads



## **WIRING GUIDE**



Diagrams are a guide only, wire colours and polarity may change depending on fixture and country



Specifications may change without notification

Aug 2017