HALO OUTDOOR

DESCRIPTION

The HALO entry light provides dependable security lighting with nighttime ON and daytime OFF funtionality. Suitable for mounting heights up to 10ft, these fixtures are ideal for residential applications such as entrances, patios and walkways. Produces light output equivalent to 75W incandescent, available in white or bronze finish.

Catalog #	Туре
Project	
Comments	Date
Prepared by	

SPECIFICATION FEATURES

Construction

- Corrosion resistant polycarbonate housing
- UV stable frosted polycarbonate lens
- Available in bronze or white finish
- Suitable for recessed junction boxes

Electrical

- Maintenance-free LEDs with 25,000 hours of life
- Fixture operating temperature range from -30°C to 40°C
- Integral photo control included
- Electrical operating voltage 120VAC 60Hz
- cULus listed for wet locations
- External supply wiring 75°C minimum

Optics

- Diffused lens
- 5000K CCT

Warranty

5 year limited warranty

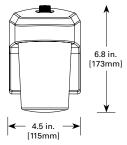


FE0650 LED ENTRY LIGHT

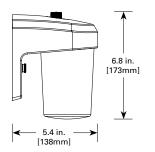
DIMENSIONS

FE0650LPC

Front View



Side View



ORDERING INFORMATION

ModelFinishFE0650LPCBronzeFE0650LPCWWhite

CERTIFICATION DATA

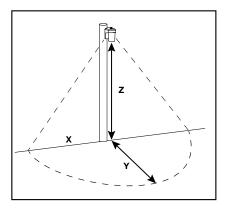
cULus Wet Location Listed

TECHNICAL DATA

-30°C to 40°C Temperature Rating External Supply Wiring 75° Minimum Wall and Pole Mount



PHOTOMETRICS



	0.25 Fc Coverage Area							
Mounting Height	8	3	1	0	15			
Catalog Number	Х	Y	Х	Y	х	Y		
FE0650 Series	13	24	13	24	8.5	17		

X = Forward ThrowY = Wall SpreadZ = Mounting Heights

Technical Information

		Voltage (V)	Power (W)	Delivered Lumens	Efficacy (Lum/Watt)	LED Color Temperature (K)	CRI
FE0650 Series	Bronze	120	9	811	91	5000	83
	White	120	9	927	104	5000	83