

## Bollard

Round full cutoff

BR840/842





Gardco LED round full cutoff bollards feature LEDs concealed below cast louvers to provide down lighting for landscape and pathway applications. The BR40 series bollards have 4" diameter extruded aluminum shafts. Available mountings include the standard shaft, with a welded cast base mounted firmly to anchor bolts. They are also available with a galvanized steel base tenon reinforced shaft (BR842) for applications requiring additional support, such as schools.

Project:	
Location:	
Cat.No:	
Туре:	
Lamps:	Qty:
Notes:	

## Ordering guide

example: BR840-42-14L-175-3-NW-G2-UNV-BZ

Prefix	Shaft Height	Number of LEDs	Drive Current	LED Color - Generation	Distribution	Voltage		
BR840 Standard shaft BR842 School bollard reinforced shaft with galvanized steel tenon	<ul><li>30 Standard shaft 30"</li><li>36 Standard shaft 36"</li><li>42 Standard shaft 42"</li></ul>	<b>14L</b> 14 LEDs	<b>175</b> 175mA 350 350mA	WW-G2Warm White 3000K, 70 CRI Generation 2 NW-G2 Neutral White 4000K, 70 CRI Generation 2 CW-G2 Cool White 5000K, 70 CRI Generation 2 WY-G2 Warm Yellow 2700K, 80 CRI Generation 2 AM-G2 Direct Amber (590nm) Generation 2	3 Type 3 5 Type 5	120 120V 208 208V 240 240V 277 277V UNV120-277V (50/60Hz)		
Options  Controls  Photo-sensing			Surge Protection	otection		Finish		
DD PCB 0-10V External dimming (by others) <sup>2</sup> IMRI Integral infrared			Surge Protection (10kA standard) SP2 Increased 20kA		Textured BK Black WH White BZ Bronze DGY Dark Gray MGY Medium Gray  Customer specified RAL Specify optional color or RAL (ex: RAL702. CC Custom color (Must supply color chip for required factory quote)			

- 1. Consult factory for lead times.
- 2. Not available with other control options.
- 3. Must specify input voltage.





# BR840 series LED bollard

## **Bollard - Round Full Cutoff**

## **LED Wattage and Lumen Values**

		LED		Average	Type 3			Type 5		
Ordering Code	LED Qty	Current (mA)	Color Temp.	System Watts	Lumen Output	BUG Rating	Efficacy (LPW)	Lumen Output	BUG Rating	Efficacy (LPW)
BR84X-14L-175-NW-G2-XX	14	175	4000	8.2	986	B0- U0-G0	120	1051	B1-U0-G0	128
BR84X-14L-350-NW- G2-XX	14	350	4000	16.8	1876	B0- U0-G0	112	1999	B2-U0-G1	119

Values from photometric tests performed in accordance with IESNA LM-79 and are representative of the configurations shown. Actual performance may vary due to installation and environmental variables, LED and driver tolerances, and field measurement considerations. It is highly recommended to confirm performance with a photometric layout.

NOTE: Some data may be scaled based on tests of similar (but not identical) luminaires. Contact factory for configurations not shown.

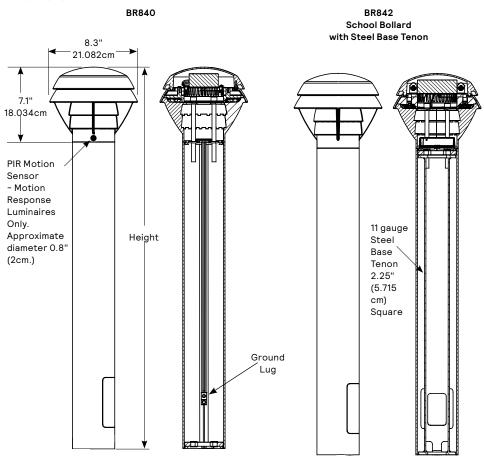
## **Predicted Lumen Depreciation Data**

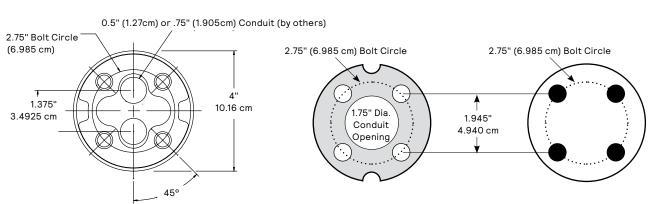
Predicted performance derived from LED manufacturer's data and engineering design estimates, based on IESNA LM-80 methodology. Actual experience may vary due to field application conditions.  $L_{70}$  is the predicted time when LED performance depreciates to 70% of initial lumen output. Calculated per IESNA TM21-11. Published  $L_{70}$  hours limited to 6 times actual LED test hours

ſ	25°C	350mA	350mA	>100,000 hours	>60,000 hours	95%
ı	Ambient Temperature °C	System Current	LED Current	Calculated L <sub>70</sub> Hours	L <sub>70</sub> per TM-21	Lumen Maintenance % at 60,000 hrs

## **Bollard - Round Full Cutoff**

## **Dimensions**





**NOTE**: Factory supplied template must be used when setting anchor bolts. Gardco will not honor any claim for incorrect anchorage placement from failure to use factory supplied templates.

## BR840 series LED bollard

## **Bollard - Round Full Cutoff**

#### **Specifications**

#### **Upper Housing**

Cast aluminum upper housing featuring shielding louvers to provide down light.

#### Lower Housing

BR840 : The lower housing assembly consists of a .140" wall by 4" diameter high strength 6063–T6 extruded aluminum section incorporating a flush, weather-tight gasketed hand hole cover.

BR842: The lower housing assembly consists of a .140" wall by 4" diameter high strength 6063-T6 extruded aluminum section, incorporating a flush, weather-tight gasketed hand hole cover, for placement over the galvanized steel tenon support structure. Tenon support structure is made from a .12" thick wall, 11 gauge steel, 2.25" square tube, welded to top and bottom round steel support plates. The steel tenon support structure includes an opening aligned with the aluminum shaft hand hole to permit wiring. The entire steel tenon support structure is hot dipped galvanized after fabrication.

#### Light engine

Light engine comprises of a 14-LED module made out of aluminum metal clad board fully sealed with optics. Module is RoHS compliant. Color temperatures: 3000K +/- 125K, 4000K, 5000K +/- 200K. Minimum CRI of 70. Also available in 2700K and Amber (590nm) with extended lead times. Contact factory for details. LED light engine is rated IP66 in accordance to IEC 60598.

#### **Energy saving benefits**

System efficacy up to 100 lms/W with significant energy savings over Pulse Start Metal Halide luminaires. Optional control options provide added energy savings during unoccupied periods.

#### Optical systems

Type 3 and 5 distributions available. Performance tested per LM-79 and TM-15 certifying its photometric performance. Luminaire designed with 0% uplight (U0 per IESNA TM-15).

### Mounting

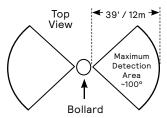
Base assembly consists of a cast aluminum platform. Assembly is secured and leveled to the mounting foundation with four (4) 3/8" X 8" x 11/2" (.953 cm x 20.32 cm x 3.81 cm)-16 anchor bolts on a 23/4" (6.9 cm) bolt circle.

## Control options

**0-10V dimming (DD):** Access to 0-10V dimming leads supplied through base of luminaire (for secondary dimming controls by others). Cannot be used with other control options.

#### Motion response options

Infrared Motion Response Integral (IMRI): Bi-level motion response module is mounted integral to luminaire factory pre-programmed to 20% dimming when not ordered with other control options. IMRI is set/operates in the following fashion: When motion is not detected for a 5 -minute period, luminaires automatically dim to 20% power and light, gradually over a 2-minute period. Once Motion is detected, luminaires immediately ramp to full power and light output until motion is not detected for a 5-minute period.



#### Electrical

**Driver:** Driver efficiency (>90% standard). 120-277V available. Open/short circuit protection. Optional 0-10V dimming to 10% power. RoHS compliant.

Surge protection: Each luminaire is provided as standard with surge protector tested in accordance with ANSI/IEEE C62.45 per ANSI/IEEE C62.41.2 Scenario I Category C High Exposure 10kV/5kA waveforms for Line Ground, Line Neutral and Neutral Ground, and in accordance with U.S. DOE (Department of Energy) MSSLC (Municipal Solid-State Street Lighting Consortium) Model Specification for LED Roadway Luminaires Appendix D Electrical Immunity High Test Level 10kV / 5kA. Optional 20kV is available for additional protection.

#### Listings

UL 1598 standard, suitable for Wet Locations. Suitable for use in ambients from -40° to 40°C (-40° to 104°F). The quality systems of this facility have been registered by UL to the ISO 9001 series standards. All configurations are DesignLights Consortium® qualified. Consult DLC Qualified Products list for more details.

#### Finish

Each standard color luminaire receives a fade and abrasion resistant, electrostatically applied, thermally cured, triglycidal isocyanurate (TGIC) textured polyester powdercoat finish. The surface treatment achieves a minimum of 1000 hours for salt spray resistant finish in accordance with testing performed and per ASTM B117 standard. Standard colors include bronze (BZ), black (BK), white (WH), dark gray (DGY), and medium gray (MGY). Consult factory for specs on optional or custom colors.

## Warranty

BR84X luminaires feature a 5-year limited warranty.

See signify.com/warranties for complete details and exclusions.

## Buy American Act of 1933 (BAA):

This product is manufactured in one of our US factories and, as of the date of this document, this product was considered a commercially available off-the-shelf (COTS) item meeting the requirements of the BAA. This BAA designation hereunder does not address (i) the applicability of, or availability of a waiver under, the Trade Agreements Act, or (ii) the "Buy America" domestic content requirements imposed on states, localities, and other non-federal entities as a condition of receiving funds administered by the Department of Transportation or other federal agencies. Prior to ordering, please visit www.signify.com/baa to view a current list of BAA-compliant products to confirm this product's current compliance.



© 2022 Signify Holding. All rights reserved. The information provided herein is subject to change, without notice. Signify does not give any representation or warranty as to the accuracy or completeness of the information included herein and shall not be liable for any action in reliance thereon. The informatior presented in this document is not intended as any commercial offer and does not form part of any quotation or contract, unless otherwise agreed by Signify.

Signify North America Corporation 400 Crossing Blvd, Suite 600 Bridgewater, NJ 08807 Telephone: 855-486-2216 Signify Canada Ltd. 281 Hillmount Road, Markham, ON, Canada L6C 2S3 Telephone: 800-668-9008

All trademarks are owned by Signify Holding or their respective owners