




| Project: | |
|-----------|------|
| Location: | |
| Cat.No: | |
| Туре: | |
| Lamps: | Qty: |
| Notes: | |

Example: F1WIC



Accessories³ (Order Separately)

FBHK - Bar Hanger Kit for Mechanical Ceilings T15TPTOOL - Tamperproof Screwdriver WMLK - Wall Mount Lens Kit CMLK - Ceiling Mount Lens Kit ICIR - Intelli-Charge Infra-Red Remote

IC

Model Designator

IC - Intelli-Charge Diagnostics

Options

- EX Special Input Transformer (specify voltage & frequency)1
- T Self-Testing Diagnostics

 TA Audible Self-Testing Diagnostics
- TD Time Delay2 TP - Tamperproof

Footnotes

- Some options impact UL listing. Consult factory for specifics.
- ² 15 minute time delay
- Consult Signify to confirm whether specific accessories are BAA-compliant.

codes and standards

- UL 924 listed for insulated ceiling systems (IC rated)
- NFPA 101, NEC, IBC, BOCA, and OSHA illumination standard
- Meets ADA specifications for wall mounted lighting fixtures

construction

- Backbox constructed of 20 gauge galvanized steel
- Flush cover and diffusers constructed of impact resistant polycarbonate.
- Faceplate may be painted or wall-papered to match wall or ceiling decor.

installation

- Suitable for wall or ceiling mounting.
- Wall mounted units can be fastened to wood or metal studs from either the left or right
- Mechanical ceiling mounting is accomplished with grid ceiling bar hangers (ordered separately).
- Mechanical or sheetrock ceiling installation is enabled using optional bar hangers and/ or structural support wire (supplied by others).

electronics

- 120/277 VAC dual voltage input with surge protection is standard on all models.
- All models feature the Intelli-Charge circuit where the charging system is microprocessor driven with software embedded diagnostic routine and temperature compensation
- All models include brownout detection, AC lockout, low voltage disconnect, AC power indicator, charge status indicator, audible user-interface controls, visual LED system fault indicator, and tactile push-to-test switch.
- Additional equipment safety features include reverse battery polarity detection and protection, and reverse utility power detection and protection.
- All models include an on-board IR receiver for use with the optional hand-held remote (ICIR).
- (optional self-testing electronics) The diagnostic/charging platform with optional self-testing mode automatically runs a one minute self-test once a month and a 30 minute test on the sixth and twelfth month in accordance with NFPA 101
- A one minute or 90 minute test may be initiated via the push to test switch on the unit or by activating the appropriate test command on the optional IR test device.
- Power Consumption
 - . 27 A (120 VAC), . 13 A (277 VAC)
- Operating temperature range 65°F (19°C) to 85°F (30°C)

lamps

- Illumination is provided by two high performance 35 W MR16 lamps combined with a reflector system.
- Optical assemblies can be rotated from 0° to 90° for corner installations.
- The Fusion is supplied with ceiling mount optics. Wall mount units require the wall mount lens kit accessory (WMLK).

battery

- Maintenance free sealed lead calcium batteries with an estimated service life of 5 to 7 years.
- Provides a minimum of 90 minutes emergency illumination.

warrantv

Five full year on electronics and unit (excluding lamps).

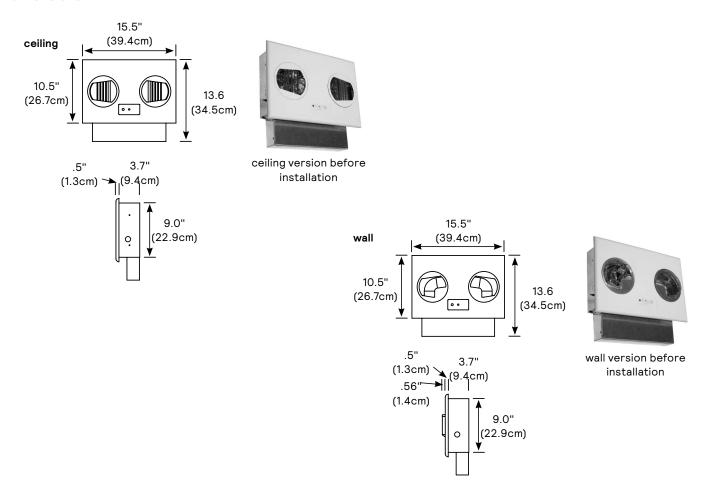


F1 Polycarbonate recessed emergency unit

options

- EX The special input transformer option allows for input voltage and frequencies beyond the standard 120/277 VAC, 60 Hz input.
- T The self-testing option enables a periodic self-test of the equipment
 where a test routine is established to perform a one minute test once a
 month with a 30 minute test performed on the sixth and twelfth month in
 accordance with NFPA 101. Equipment readiness faults are indicated with a
 visual LED display.
- TA The audible self-testing option enables a periodic self-test of the
 equipment where a test routine is established to perform a one minute test
 once a month with a 30 minute test performed on the sixth and twelfth
 month in accordance with NFPA 101. Equipment readiness faults are
 indicated with a visual LED display and an audible alarm.
- TD The time delay circuit causes the emergency lighting equipment to remain under battery power for a period of 15 minutes after the utility power has been restored.
- TP The tamperproof option provides torx T15 hardware with center pin reject and the bit required to secure and access the equipment for future servicing.

dimensions




F1 Polycarbonate recessed emergency unit

performance

Meets Life Safety Code illumination standard; average of 1.0 FC, no point less than 0.1 FC, max to min ratio of 40:1. Assumes open space with no obstructions, mounting height: 7.5' and reflectances: 80/50/20. Analysis based on independently tested photometrics.

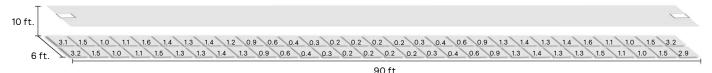
Recessed Wall Mount Version, 7.5' AFF, Two Fixtures



40 ft

Test No.: 30608 Average initial footcandles at floor = 1.00 Minimum initial footcandles at floor = .3 Maximum initial footcandles at floor = 2.2 Maximum to minimum ratio = 7.33

Recessed Ceiling Mount Version, 10' AFF, Two Fixtures



Test No.: 30607 Average initial footcandles at floor = 1.07 Minimum initial footcandles at floor = .2 Maximum initial footcandles at floor = 4.8 Maximum to minimum ratio = 24.00

1.5

Buy American Act of 1933 (BAA):

This product is manufactured in one of our US factories and, as of the date of this document, this product was considered a commercially available off-the-shelf (COTS) item meeting the requirements of the BAA. This BAA designation hereunder does not address (i) the applicability of, or availability of a waiver under, the Trade Agreements Act, or (ii) the "Buy America" domestic content requirements imposed on states, localities, and other non-federal entities as a condition of receiving funds administered by the Department of Transportation or other federal agencies. Prior to ordering, please visit www.signify.com/baa to view a current list of BAA-compliant products to confirm this product's current compliance.



© 2021 Signify Holding. All rights reserved. The information provided herein is subject to change, without notice. Signify does not give any representation or warranty as to the accuracy or completeness of the information included herein and shall not be liable for any action in reliance thereon. The information presented in this document is not intended as any commercial offer and does not form part of any quotation or contract, unless otherwise agreed by Signify.

Signify North America Corporation 200 Franklin Square Drive, Somerset, NJ 08873 Telephone 855-486-2216 Signify Canada Ltd. 281 Hillmount Road, Markham, ON, Canada L6C 2S3 Telephone 800-668-9008

All trademarks are owned by Signify Holding or their respective owners.