

Report No: L111407205

Date: 12/11/2014

NVLAP LAB CODE 200927-0

Report No: L111407205

Report Prepared For: Cast Lighting

1120-A Goffle Rd., Hawthorne, NJ., 07506

Model Number: CMU1CBLED

Test: Electrical and Photometric tests

Standards Used: Appropriate part or all test guidelines were used for test performed: *IESNA LM79: 2008* Approved Methods for Electrical and Photometric Measurements of Solid-State Lighting Products *ANSI NEMA ANSLG C78.377: 2008* Specification of the Chromaticity of Solid State Lighting Products *ANSI C82.77:2002:* Harmonic Emission Limits-Related Quality Requirements for Lighting Equipment

Description of Sample: Client submitted the sample. Catalog number is CMU1CBLED . Received in working and

undamaged condition. No modifications were necessary.

Testing Condition: Fixture is tested with no special conditions.

Sample Arrival Date: 12/8/14

Date of Tests: 12/9/14 - 12/9/14

Seasoning of Sample: No seasoning was performed in accordance with IESNA LM-79.

Equipment List

Equipment Used	Model No	Stock No	Calibration Due Date
Chroma Programmable AC Source	61604	PS-AC02	
Yokogawa Digital Power Meter	WT210	MT-EL06-S1	01/04/15
Xitron Power Analysis System	2503AH	MT-EL01	01/09/15
BK Precision DC Power Supply	1747	PSDC-04	01/08/15
Fluke Digital Thermometer	52k/J	MT-TP02-GC	01/04/15
LLI Type C Goniophotometer System	RMG-C-MKII	CD-LL04-GC	
LLI 2M Sphere	2MR97	CD-SN03-S2	
LLI Spectroradiometer	SPR-3000	MT-SC01-S2	Before Use

^{*}All Results in accordance to IESNA LM-79-2008: Approved Method for the Electrical and Photometric Testing of Solid-State Lighting.



8165 E Kaiser Blvd. Anaheim, CA 92808

p. 714.282.2270

f. 714.676.5558

Report No: L111407205 Date: 12/11/2014

NVLAP LAB CODE 200927-0

Test Summary	
Manufacturer:	Cast Lighting
Model Number:	CMU1CBLED
Driver Model Number:	N/A
Total Lumens:	104.20
Input Voltage (VAC/60Hz):	12.00
Input Current (Amp):	0.41
Input Power (W):	4.40
Input Power Factor:	0.89
Current ATHD @ 12V(%):	50%
Current ATHD @ 24V(%):	N/A
Efficacy:	24
Color Rendering Index (CRI):	82
Correlated Color Temperature (K):	2769
Chromaticity Coordinate x:	0.4605
Chromaticity Coordinate y:	0.4207
Ambient Temperature (°C):	25.0
Stabilization Time (Hours):	1:00
Total Operating Time (Hours):	1:35
Off State Power(W):	0.00



FIG. 1 LUMINAIRE

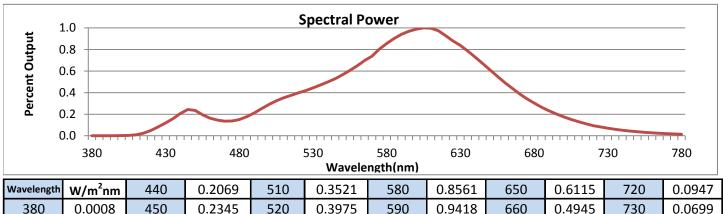
^{*}All Results in accordance to IESNA LM-79-2008: Approved Method for the Electrical and Photometric Testing of Solid-State Lighting.



8165 E Kaiser Blvd. Anaheim, CA 92808 p. 714.282.2270 f. 714.676.5558 Report No: L111407205

Date: 12/11/2014

NVLAP LAB CODE 200927-0



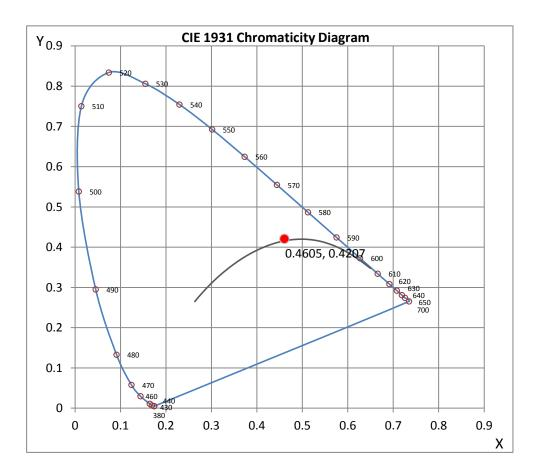
Wavelength	W/m ² nm	440	0.2069	510	0.3521	580	0.8561	650	0.6115	720	0.0947
380	0.0008	450	0.2345	520	0.3975	590	0.9418	660	0.4945	730	0.0699
390	0.0009	460	0.1641	530	0.4436	600	0.9885	670	0.3886	740	0.0509
400	0.0018	470	0.1356	540	0.4986	610	0.9974	680	0.3025	750	0.0373
410	0.0098	480	0.1507	550	0.5654	620	0.9284	690	0.2318	760	0.0266
420	0.0497	490	0.2119	560	0.6488	630	0.8371	700	0.1752	770	0.0197
430	0.1196	500	0.2902	570	0.7377	640	0.7292	710	0.1313	780	0.0145

CRI & CCT

х	0.4605
у	0.4207
'n	0.2584
v'	0.5312
CRI	81.80
ССТ	2769
Duv	0.00365

R Values

R Values				
R1	79.18			
R2	89.27			
R3	97.83			
R4	80.36			
R5	79.33			
R6	87.68			
R7	83.53			
R8	57.51			
R9	4.49			
R10	76.53			
R11	79.48			
R12	74.13			
R13	81.14			
R14	99.08			



^{*}All Results in accordance to IESNA LM-79-2008: Approved Method for the Electrical and Photometric Testing of Solid-State Lighting.



Report No: L111407205

Date: 12/11/2014

NVLAP LAB CODE 200927-0

Test Methods

Photometric Measurements - Goniophotometer

A Custom Light Laboratory Type C Rotating Mirror Goniophotometer was used to measure candelas(intensity) at each angle of distribution as defined by IESNA for the appropriate fixture type.

Ambient temperature is set to 25°C and is measured from the center of the fixture, within 1ft from the outside of the fixture. Temperature is maintained at 25°C throughout the testing process and the sample is stabilized for at least 30mins and longer as necessary for the sample to achieve stabilization.

Electrical measurements are measured using the listed equipment.

Spectral Measurements - Integrating Sphere

A Sensing Spectroradiometer SPR-3000, in conjunction with Light Laboratory 2 meter integrating sphere was used to measure chromaticity coordinates, correlated color temperature(CCT) and the color rendering index(CRI) for each sample.

Ambient temperature is set to 25°C and is measured from the center of the fixture, within 1ft from the outside of the fixture. Temperature is maintained at 25°C throughout the testing process and the sample is stabilized for at least 30mins and longer as necessary for the sample to achieve stabilization.

Electrical measurements are measured using the listed equipment.

Disclaimers:

This report must not be used by the customer to claim product certification, approval or endorsement by NVLAP, NIST or any agency of Federal Government.

Report Prepared by: Wilson Khounlavong

Test Report Released by:

UM

Test Report Reviewed by:

Jeff Ahn

Engineering Manager

Steve Kang

Quality Assurance

^{*}Attached are photometric data reports. Total number of pages: 11



8165 E. Kaiser Blvd. Anaheim, CA 92808 p. 714.282.2270 f. 714.676.5558

Photometric Test Report

IES ROAD REPORT

PHOTOMETRIC FILENAME: L111407205.IES

DESCRIPTIVE INFORMATION (From Photometric File)

IESNA:LM-63-2002

[TEST] L111407205

[TESTLAB] LIGHT LABORATORY, INC.

[ISSUEDATE] 12/11/2014 [MANUFAC] CAST LIGHTING

[LUMCAT] CMU1CBLED

[LUMINAIRE] 5-1/2"DIA X 30-1/2"H. LED LUMINAIRE

[MORE] CLEAR LENS

[BALLASTCAT] N.A.

[BALLAST] N.A.

[LAMPPOSITION] 0,0

[LAMPCAT] N/A

[OTHER] INDICATING THE CANDELA VALUES ARE ABSOLUTE AND

[MORE] SHOULD NOT BE FACTORED FOR DIFFERENT LAMP RATINGS.

[INPUT] 12VAC, 4.4W

[TEST PROCEDURE] IESNA:LM-79-08

CHARACTERISTICS

IES Classification
Longitudinal Classification
Very Short
Lumens Per Lamp
N.A. (absolute)
Total Lamp Lumens
N.A. (absolute)

Luminaire Lumens 104

Downward Total Efficiency N.A. (absolute)
Total Luminaire Efficiency N.A. (absolute)

Luminaire Efficacy Rating (LER)24Total Luminaire Watts4.4Ballast Factor1.00Upward Waste Light Ratio0.00Maximum Candela37.45Maximum Candela Angle0H 10VMaximum Candela (<90 Degrees Vertical)</td>37.45

Maximum Candela Angle (<90 Degrees Vertical)

Maximum Candela At 90 Degrees Vertical

0 H 10V
0 (0.0% Luminaire Lumens)

Maximum Candela from 80 to <90 Degrees Vertical 2.04 (2.0% Luminaire Lumens)

Cutoff Classification (deprecated) N.A. (absolute)

IES ROAD REPORT

PHOTOMETRIC FILENAME: L111407205.IES

LUMINAIRE CLASSIFICATION SYSTEM (LCS)

FL - Front-Low (0-30) FM - Front-Medium (30-60) FH - Front-High (60-80)	Lumens 14.7 29.4 7.5	% Lamp N.A. N.A. N.A.	% Luminaire 14.1 28.2 7.2
FVH - Front-Very High (80-90) BL - Back-Low (0-30) BM - Back-Medium (30-60) BH - Back-High (60-80) BVH - Back-Very High (80-90) UL - Uplight-Low (90-100) UH - Uplight-High (100-180)	0.5 14.7 29.4 7.5 0.5 0.0	N.A. N.A. N.A. N.A. N.A. N.A.	0.5 14.1 28.2 7.2 0.5 0.0
Total	104.2	N.A.	100.0
BUG Rating	B0-U0-G0		

IES ROAD REPORT

PHOTOMETRIC FILENAME: L111407205.IES

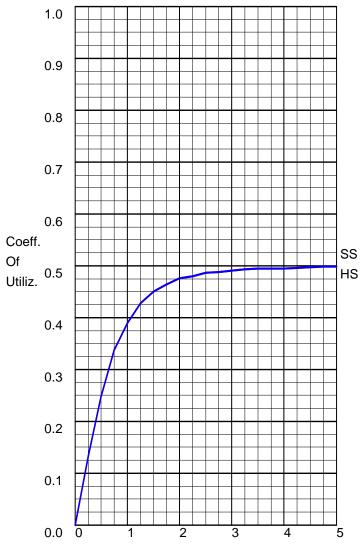
CANDELA TABULATION

Vert. Angles	Horizontal Angles
_	0
0	<u>0</u> 0.00
5	33.72
10	37.45
15	36.61
20	35.83
25	34.93
30	33.91
35	32.34
40	30.38
45	27.65
50	24.02
55	19.61
60	14.81
65	10.41
70	6.73
75	4.02
80	2.04
85	0.92
90	0.00

IES ROAD REPORT

PHOTOMETRIC FILENAME: L111407205.IES

COEFFICIENTS OF UTILIZATION

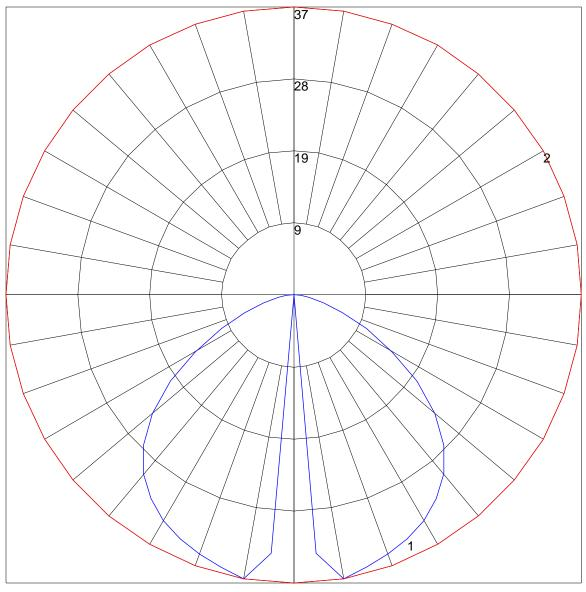


Street Width / Mounting Height

FLUX DISTRIBUTION

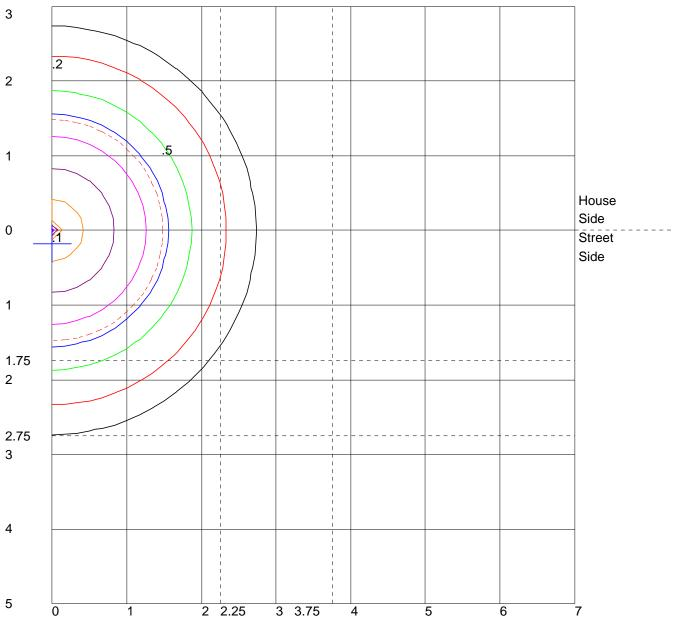
	Lumens	Percent Of Luminaire
Downward Street Side	52.1	50.0
Downward House Side	52.1	50.0
Downward Total	104.2	99.9
Upward Street Side	0.0	0.0
Upward House Side	0.0	0.0
Upward Total	0.0	0.0
Total Flux	104.2	99.9

POLAR GRAPH



Maximum Candela = 37.45 Located At Horizontal Angle = 0, Vertical Angle = 10 # 1 - Vertical Plane Through Horizontal Angles (0 - 180) (Through Max. Cd.) # 2 - Horizontal Cone Through Vertical Angle (10) (Through Max. Cd.)

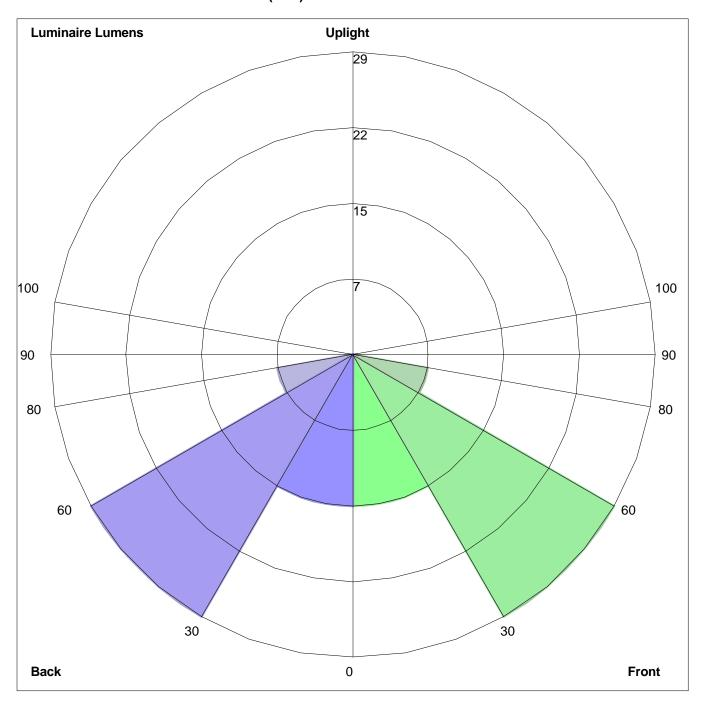
ISOFOOTCANDLE LINES OF HORIZONTAL ILLUMINANCE



Distance In Units Of Mounting Height Values Based On 1.67 Foot Mounting Height 1/2 Maximum Candela Trace Shown As Dashed Curve

(+) = Maximum Candela Point

LUMINAIRE CLASSIFICATION SYSTEM (LCS) GRAPH



Luminaire Lumens:

Front: Low=14.7, Medium=29.4, High=7.5, Very High=0.5 Back: Low=14.7, Medium=29.4, High=7.5, Very High=0.5

Uplight: Low=0.0, High=0.0

BUG Rating: B0-U0-G0