

Report No: L111407109
Date: 12/9/2014
NVLAP LAB CODE 200927-0

Report No: L111407109

Report Prepared For: Cast Lighting

1120-A Goffle Rd., Hawthorne, NJ., 07506

Model Number: CCDL1

Test: Electrical and Photometric tests

Standards Used: Appropriate part or all test guidelines were used for test performed: *IESNA LM79: 2008* Approved Methods for Electrical and Photometric Measurements of Solid-State Lighting Products *ANSI NEMA ANSLG C78.377: 2008* Specification of the Chromaticity of Solid State Lighting Products *ANSI C82.77:2002:* Harmonic Emission Limits-Related Quality Requirements for Lighting Equipment

Description of Sample: Client submitted the sample. Catalog number is CCDL1. Received in working and

undamaged condition. No modifications were necessary.

Testing Condition: Fixture is tested with no special conditions.

Sample Arrival Date: 12/4/14

Date of Tests: 12/8/14 - 12/9/14

Seasoning of Sample: No seasoning was performed in accordance with IESNA LM-79.

Equipment List

| Equipment Used | Model No | Stock No | Calibration Due Date |
|-----------------------------------|------------|------------|----------------------|
| Chroma Programmable AC Source | 61604 | PS-AC02 | |
| Yokogawa Digital Power Meter | WT210 | MT-EL06-S1 | 01/04/15 |
| Xitron Power Analysis System | 2503AH | MT-EL01 | 01/09/15 |
| BK Precision DC Power Supply | 1747 | PSDC-04 | 01/08/15 |
| Fluke Digital Thermometer | 52k/J | MT-TP02-GC | 01/04/15 |
| LLI Type C Goniophotometer System | RMG-C-MKII | CD-LL04-GC | |
| LLI 2M Sphere | 2MR97 | CD-SN03-S2 | - |
| LLI Spectroradiometer | SPR-3000 | MT-SC01-S2 | Before Use |

^{*}All Results in accordance to IESNA LM-79-2008: Approved Method for the Electrical and Photometric Testing of Solid-State Lighting.



8165 E Kaiser Blvd. Anaheim, CA 92808

p. 714.282.2270 f. 714.676.5558 Report No: L111407109
Date: 12/9/2014
NVLAP LAB CODE 200927-0

| Test Summary | |
|-----------------------------------|---------------|
| Manufacturer: | Cast Lighting |
| | • • |
| Model Number: | CCDL1 |
| Driver Model Number: | N/A |
| Total Lumens: | 89.40 |
| Input Voltage (VAC/60Hz): | 12.00 |
| Input Current (Amp): | 0.27 |
| Input Power (W): | 2.88 |
| Input Power Factor: | 0.88 |
| Current ATHD @ 12V(%): | 53% |
| Current ATHD @ 277V(%): | N/A |
| Efficacy: | 31 |
| Color Rendering Index (CRI): | 82 |
| Correlated Color Temperature (K): | 2787 |
| Chromaticity Coordinate x: | 0.4480 |
| Chromaticity Coordinate y: | 0.3997 |
| Ambient Temperature (°F): | 77.0 |
| Stabilization Time (Hours): | 0:45 |
| Total Operating Time (Hours): | 1:35 |
| Off State Power(W): | 0.00 |





FIG. 1 LUMINAIRE

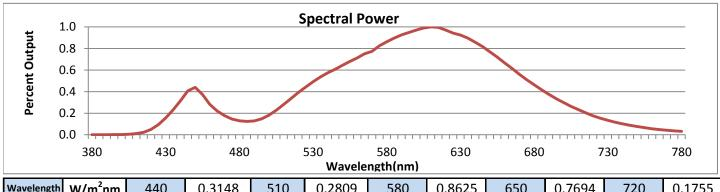
^{*}All Results in accordance to IESNA LM-79-2008: Approved Method for the Electrical and Photometric Testing of Solid-State Lighting.



8165 E Kaiser Blvd. Anaheim, CA 92808 p. 714.282.2270 f. 714.676.5558 Report No: L111407109 Date: 12/9/2014



NVLAP LAB CODE 200927-0



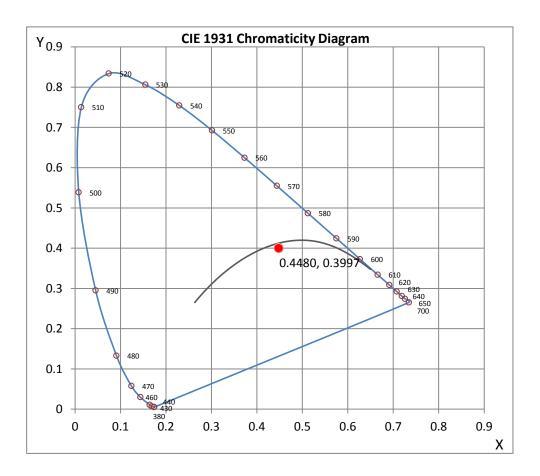
| Wavelength | W/m²nm | 440 | 0.3148 | 510 | 0.2809 | 580 | 0.8625 | 650 | 0.7694 | 720 | 0.1755 |
|------------|--------|-----|--------|-----|--------|-----|--------|-----|--------|-----|--------|
| 380 | 0.0008 | 450 | 0.4394 | 520 | 0.3921 | 590 | 0.9260 | 660 | 0.6663 | 730 | 0.1340 |
| 390 | 0.0011 | 460 | 0.2817 | 530 | 0.4916 | 600 | 0.9709 | 670 | 0.5594 | 740 | 0.1012 |
| 400 | 0.0023 | 470 | 0.1767 | 540 | 0.5742 | 610 | 1.0000 | 680 | 0.4635 | 750 | 0.0757 |
| 410 | 0.0103 | 480 | 0.1294 | 550 | 0.6444 | 620 | 0.9705 | 690 | 0.3752 | 760 | 0.0556 |
| 420 | 0.0499 | 490 | 0.1284 | 560 | 0.7133 | 630 | 0.9246 | 700 | 0.2980 | 770 | 0.0419 |
| 430 | 0.1558 | 500 | 0.1817 | 570 | 0.7739 | 640 | 0.8578 | 710 | 0.2338 | 780 | 0.0311 |

CRI & CCT

| Х | 0.4480 |
|-----|----------|
| у | 0.3997 |
| 'n | 0.2597 |
| v' | 0.5213 |
| CRI | 82.30 |
| ССТ | 2787 |
| Duv | -0.00304 |

R Values

| R values | | | |
|----------|-------|--|--|
| R1 | 81.83 | | |
| R2 | 88.43 | | |
| R3 | 91.83 | | |
| R4 | 80.22 | | |
| R5 | 79.49 | | |
| R6 | 82.62 | | |
| R7 | 86.17 | | |
| R8 | 67.94 | | |
| R9 | 28.00 | | |
| R10 | 70.76 | | |
| R11 | 76.22 | | |
| R12 | 64.23 | | |
| R13 | 82.88 | | |
| R14 | 94.44 | | |



^{*}All Results in accordance to IESNA LM-79-2008: Approved Method for the Electrical and Photometric Testing of Solid-State Lighting.



Report No: L111407109

Date: 12/9/2014

NVLAP LAB CODE 200927-0

Test Methods

Photometric Measurements - Goniophotometer

A Custom Light Laboratory Type C Rotating Mirror Goniophotometer was used to measure candelas(intensity) at each angle of distribution as defined by IESNA for the appropriate fixture type.

Ambient temperature is set to 25°C and is measured from the center of the fixture, within 1ft from the outside of the fixture. Temperature is maintained at 25°C throughout the testing process and the sample is stabilized for at least 30mins and longer as necessary for the sample to achieve stabilization.

Electrical measurements are measured using the listed equipment.

Spectral Measurements - Integrating Sphere

A Sensing Spectroradiometer SPR-3000, in conjunction with Light Laboratory 2 meter integrating sphere was used to measure chromaticity coordinates, correlated color temperature(CCT) and the color rendering index(CRI) for each sample.

Ambient temperature is set to 25°C and is measured from the center of the fixture, within 1ft from the outside of the fixture. Temperature is maintained at 25°C throughout the testing process and the sample is stabilized for at least 30mins and longer as necessary for the sample to achieve stabilization.

Electrical measurements are measured using the listed equipment.

Disclaimers:

This report must not be used by the customer to claim product certification, approval or endorsement by NVLAP, NIST or any agency of Federal Government.

Report Prepared by : Keyur Patel

Test Report Released by:

Test Report Reviewed by:

Jeff Ahn

Engineering Manager

Steve Kang

Quality Assurance

^{*}Attached are photometric data reports. Total number of pages: 8



8165 E. Kaiser Blvd. Anaheim, CA 92808

p. 714.282.2270 f. 714.676.5558

Photometric Test Report

IES FLOOD REPORT

PHOTOMETRIC FILENAME: L111407109.IES

DESCRIPTIVE INFORMATION (From Photometric File)

IESNA:LM-63-2002

[TEST] L111407109

[TESTLAB] LIGHT LABORATORY, INC.

[ISSUEDATE] 12/09/2014

[MANUFAC] CAST LIGHTING

[LUMCAT] CCDL1

[LUMINAIRE] 2"L. X 2-3/4"W. X 2-1/4"H. LED LUMINAIRE

[MORE] CLEAR LENS [BALLASTCAT] N.A. [BALLAST] N.A.

[LAMPPOSITION] 0,0

[LAMPCAT] N/A

OTHER] INDICATING THE CANDELA VALUES ARE ABSOLUTE AND

[MORE] SHOULD NOT BE FACTORED FOR DIFFERENT LAMP RATINGS.

[INPUT] 12VAC, 2.88W

[TEST PROCEDURE] IESNA:LM-79-08

Note: Candela values converted from Type-C to Type-B

CHARACTERISTICS

NEMA Type 7 H x 7 V
Maximum Candela 46
Maximum Candela Angle -1H 5V
Horizontal Beam Angle (50%) 87.9
Vertical Beam Angle (50%) 88.4
Horizontal Field Angle (10%) 148.3
Vertical Field Angle (10%) 134.5

Lumens Per Lamp N.A. (absolute)
Total Lamp Lumens N.A. (absolute)

Beam Lumens 52 Beam Efficiency N.A. Field Lumens 87 Field Efficiency N.A. Spill Lumens Luminaire Lumens 89 **Total Efficiency** N.A. **Total Luminaire Watts** 2.88 **Ballast Factor** 1.00

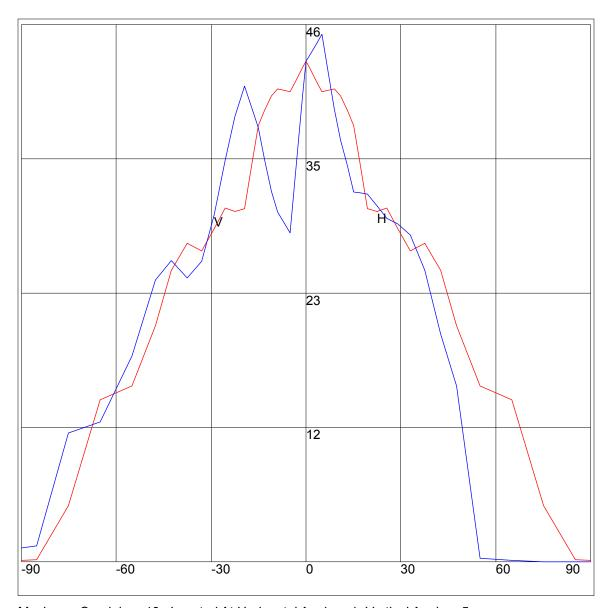
IES FLOOD REPORT

PHOTOMETRIC FILENAME: L111407109.IES

AXIAL CANDELA

| DEG. | HOR. | DEG. | VERT. |
|--|--|---|---|
| 90 85 75 65 54 7.5 42.5 33 25 25 25 17 15 13 11 9 7 5 3 1 0 1 3 5 7 9 1 1 7 1 7 1 7 1 7 1 7 1 7 1 7 1 7 1 | .17 .22 4.84 13.88 15.05 20.23 24.98 27.27 26.6 28.54 30.29 29.99 30.22 34.19 37.36 38.64 39.91 40.49 40.36 40.24 41.29 42.34 42.34 42.34 41.29 40.24 40.36 40.24 41.29 39.91 38.64 37.36 38.64 37.36 38.64 37.36 38.64 37.36 38.64 37.36 38.64 37.36 38.64 37.36 38.64 37.36 38.64 37.36 38.64 37.36 38.65 | 90 85 75 65 55 47.5 33 29 25.5 19.5 15 13 11 9 7 5 3 1 0 -1 -3 -5 -7 -9 -11 -13 -15 -17 -19 -15 -17 -19 -19 -19 -19 -19 -19 -19 -19 -19 -19 | 0 0 0 .17 .31 15.1 19.49 24.97 27.97 28.93 29.44 30.49 31.6 31.68 33.89 36.1 38.79 41.98 45.16 44.24 43.33 42.87 39.92 34.03 28.14 29.03 29.92 31.73 34.45 37.17 38.76 40.75 38.11 34.4 29.69 25.72 24.29 25.81 24.13 17.64 11.05 1.41 1.24 |

AXIAL CANDELA DISPLAY



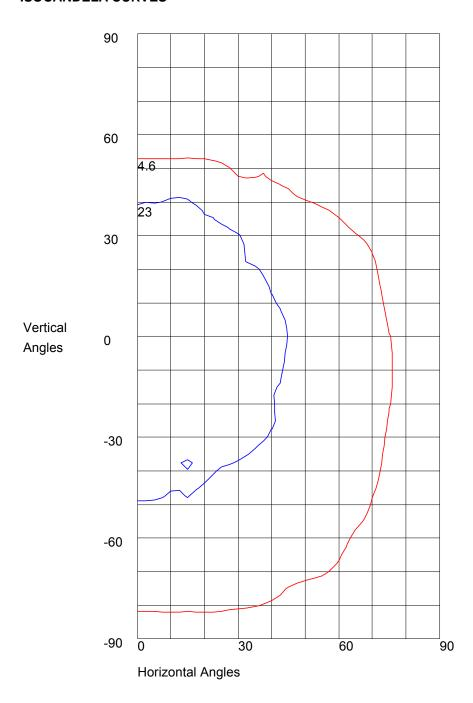
Maximum Candela = 46 Located At Horizontal Angle =-1, Vertical Angle = 5 H - Horizontal Axial Candela

V - Vertical Axial Candela

IES FLOOD REPORT

PHOTOMETRIC FILENAME: L111407109.IES

ISOCANDELA CURVES



Maximum Candela = 46 Located At Horizontal Angle =-1, Vertical Angle = 5 50% Maximum Candela = 23 10% Maximum Candela = 4.6