

CATALOG NUMBER PROJECT

TYPE

FRSL

Architectural Recessed Luminaire



STANDARD

OPTIONAL









PRODUCT SPECIFICATIONS

DESCRIPTION

The FRSL is a beautifully constructed architectural recessed troffer available in 2x2 and 2x4 sizes. The FRSL features an elegant aluminum baffle, and frosted satin acrylic panels. Fixture is illuminated from acrylic panels and center baffle.

CONSTRUCTION

The fixture is constructed of a heavy gauge cold rolled steel body. Knockouts and access plate provided for easy wiring. Fits standard grid systems.

OPTICAL SYSTEM

High output LED's available in 2700K, 3000K, 3500K, 4000K, and 5000K. >82 CRI. Integrated aluminum baffle and high transmission frosted acrylic side panels. Side panels provide a low-brightness glow, while the center rails and high reflectance baffle blades control the primary beam.

ELECTRICAL SYSTEM

0-10V dimming driver included standard, 120/277V applications. Long-life LED system rated for >100K lifehours (L70 @ 45°C. Complies with federal energy efficiency standards.

MOUNTING

This fixture is designed to be recessed mounted.

LISTINGS

Independently tested to IESNA LM-79 and LM-80 specifications. UL and cUL Listed. Made in the USA, BAA Compliant.

WARRANTY

5-Year Limited Warranty. Complete warranty and terms located at: www.aelnow.com/warranty

ORDERING INFORMATION

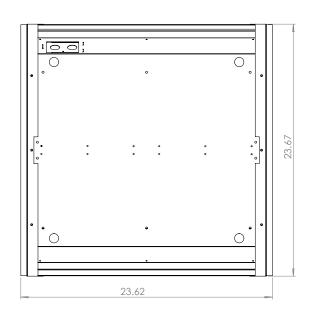
Example: FRSL24-40-6L-M


SERIES		COLOR TEMP		ILLUMINATION LEVEL		VOLTAGE		OPTIONS	
FRSL22 FRSL24	2x2 2x4	27 30 35	2700K 3000K 3500K	2L 3L 4L 5L	2,000 Lumens 3,000 Lumens 4,000 Lumens 5,000 Lumens	М	Multi-Volt (120-277VAC)	12EBL FW SMS	1200 Lumen Emergency Ballast 6' Flex Whip Surface Mount Shroud
		40 50	4000K 5000K	6L 7L 8L 9L 10L XXXXL	6,000 Lumens 7,000 Lumens 8,000 Lumens 9,000 Lumens 10,000 Lumens Custom Lumens			FK22 FK24	2x2 Flange Kit 2x4 Flange Kit

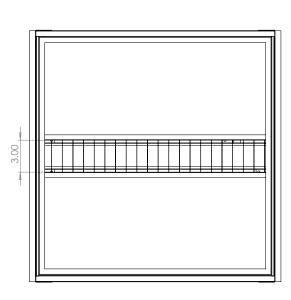
(817) 468-3591 info@aelnow.com www.aelnow.com




2X2 FIXTURE DIMENSIONS









Approximate Color				
Temperature Multiplier				
5000K	1.03			
4000K	1			
3500K	0.97			
3000K	0.94			
2700K	0.91			

^{*} Delivered Lumens shown were tested with 4000K LEDs

ENERGY AND PERFORMANCE DATA

Input Voltage	120/277VAC		
System Input Power	13-65 Watts*		
Delivered Lumen Output	2,000-10,000 Lumens		
Standard Dimming Control	0-10V		
CCT	2700, 3000, 3500, 4000, 5000 Kelvin		
CRI	82 (minimum)		
Life Time Rating	100,000 hrs @ L70		
Input Frequency	50/60 Hz		
Power Factor	>0.9		
Operating Temp	-30° to 50° C		
	-		

*Actual wattage may differ by ±5%	while operating 120/277V ±10%
-----------------------------------	-------------------------------

Output	Delivered Lumens	System Wattage	L70 @45°C (hrs)
2L	2000	13	>100K
3L	3000	20	>100K
4L	4000	26	>100K
5L	5000	32	>100K
6L	6000	39	>100K
7L	7000	45	>100K
8L	8000	51	>100K
9L	9000	58	>100K
10L	10000	65	>100K

(817) 468-3591 info@aelnow.com www.aelnow.com 10/10/2022