



BAT

LED Recessed Wall Mount Step-Light



STANDARD

OPTIONAL







SPECIFICATIONS

DESCRIPTION

The BAT is an LED prison grade recessed wall mount. This durable, vandal proof fixture is the perfect solution for areas such as prison cells, holding cells, restrooms, behavioral health facilities, hallways, corridors, and anywhere that needs a prison grade recessed wall mount.

CONSTRUCTION

Various door materials available. If additional options are needed, please consult factory.

FASTENERS

Torx® Head with center pin security fasteners standard. Allenhead w/center pin security fasteners available with option "AH".

ELECTRICAL SYSTEM

Electronic driver 0-10V dimming standard. Long-life LED system rated for >100K hours (L70 @ 25°C). Complies with federal energy efficiency

OPTICAL SYSTEM

Lens per specification (see options) and secured with heavy duty lens retention system.

LISTINGS

 $\ensuremath{\mathsf{UL}}$ and $\ensuremath{\mathsf{cUL}}$ listed for damp locations.

MOUNTING

Recessed wall mount.

LED

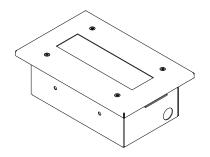
 $80\ \textsc{CRI}$ or $90\ \textsc{CRI}$ LEDs available in 3000K, 3500K, 4000K, 5000K, Red, Blue, and Amber.

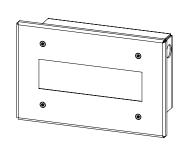
WARRANTY

5 - Year Limited Warranty. Complete warranty and terms located at: www.aelnow.com/warranty

Output	Est. Lumens White	Est. Lumens R/B/A	System Wattage
S	35	30	.25
М	75	64	.45
Н	100	86	.72

^{*} Delivered white lumens shown were tested with 4000K LEDs





www.aelnow.com

Approximate Color
Temperature Multiplier

5000K 1.03
4000K 1
3500K 0.97
3000K 0.94
2700K 0.91

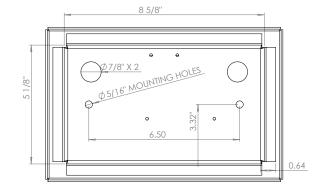


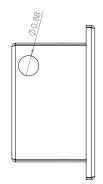
Catalog Number Project Туре

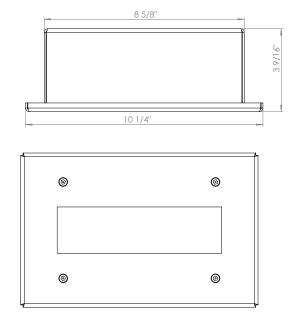
Series	ССТ		Output			Housing	Door Type	
BAT		ОК ОК ОК	S M H	Standard Medium High	B14 B16 B18 B20 SH14 SH16 SH18	Cold Roll 14 Gauge Steel Cold Roll 16 Gauge Steel Cold Roll 18 Gauge Steel Cold Roll 20 Gauge Steel Stainless Steel 14 Gauge Stainless Steel 16 Gauge Stainless Steel 18 Gauge	B14 B16 B18 B20 SH14 SH16 SH18	Cold Roll 14 Gauge Steel Cold Roll 16 Gauge Steel Cold Roll 18 Gauge Steel Cold Roll 20 Gauge Steel Stainless Steel 14 Gauge Stainless Steel 16 Gauge Stainless Steel 18 Gauge

Inner Lens		Outer Lens		Voltage		Options	
N	No Lens	N	No Lens	М	Multi-Volt	AM	Anti-Microbial Paint
125C	.125 Pris. Acrylic	125P	.125 Clear Poly.		(120/277V)	LDE1	Lutron Hi-lume 1% Ecosystem
CP25	.125 Pris. Poly.	156P	.156 Clear Poly.				LED driver with Soft-on, Fade-
CP56	.156 Pris. Poly.	187P	.187 Clear Poly.				To-Black Dimming Driver
CP87	.187 Pris. Poly.	25P	.250 Clear Poly.			90	90 CRI
TG	.156 Pris. Temp. Glass	375P	.375 Clear Poly.			AH	Allenhead w/ Center Pin
156C	.156 Pris. Acrylic	F1	.187 Clear Temp.Glass				Fasteners
G2	.140 DR Acrylic	G1	.250 Clear Temp.Glass				
H2	.125 White Frosted Polycarbonate	H1	.375 Clear Temp.Glass				

DIMENSIONS







www.aelnow.com