

PendantsBA Series

Large decorative pendants tailored to your project needs



Pendants BA Series



Gorgeous new finishes

Intricate new finishes add a decorative design to a classic shape

Digital manufacturing techniques create new surface textures resembling different woven, deeply etched and even floral patterns



Tailored to your preference

Custom designs for demanding project needs

With our flexible digital production system, our fixtures can be modified in a variety of ways. Contact us to discuss your specific needs.



Fast lead times

Custom options delivered fast

We can supply a wide range of customization options without long lead times. Our revolutionary new manufacturing technology allows us to deliver unprecedented speed, flexiblity and economy.



Circular economy ready

Fixtures inherently designed for low environmental impact

We optimize the design of our fixtures expressly to reduce our product's environmental impact: Lightweight materials reduce our carbon footprint during production and reduce the fixture's weight to minimize our transportation footprint.



Power and style



Imagine the possibilities



Matte Black Shell Floral Reflector


Tailored to you

A variety of configurations let you create distinctive styles of pendants to serve a range of applications. Contact us to make a design especially for your project needs.



No ceilings? No problem

With plenty of lighting output, DALI dimming capability, a range of styles and a generous size, let us tailor your fixture for the perfect office lighting solution. Wide beam angles combined with deeply regressed light engines meet stringent uniformity and glare restrictions.







Make a great first impression

Mix and match from our unique textures and optic combinations to create a signature style for areas such as reception desks, coffee corners, or public hallways.



Fresh as the food

Large decorative fixtures equipped with powerful LED engines that project the same power as track lighting. Plus our custom light recipes allow for precision color rendering of your delicacies.

Made you look

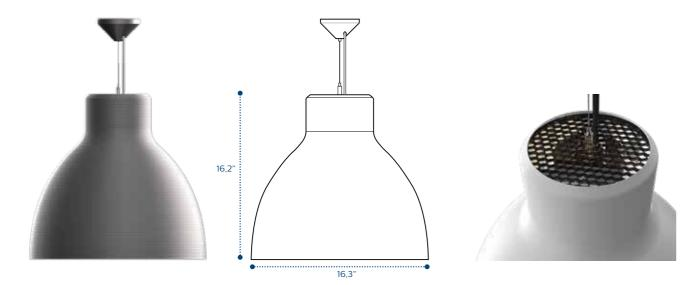
Tailor your ambiance in hospitality projects to draw attention to your service stations. BA series pendants are available with 90+CRI color rendition to make each of your product lines stand out.





Standard configurations

Select from our most popular configurations



Pendant options

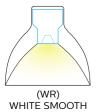
Surface Mount Canopy

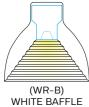
Clear Silver Cord





Optics





REFLECTOR



DIFFUSE GLOW

(WB) WIDE BEAM ACCENT SPOT

Build your fixture

STYLE	MOUNT	LED	ССТ	DRIVER	OPTICS	MATERIAL
ВА	(S) SURFACE	(LED22S) 2200lm	(830) CRI80, 3000K	(PSU) NON- DIMMABLE	(WR) WHITE SMOOTH REFLECTOR	(SI) SILVER
	(T) TRACK	(LED27S) 2700lm	(840) CRI80, 4000K	(PSD) DALI DIMMABLE	(WR-B) WHITE BAFFLE REFLECTOR	(W) WHITE
					(VWB) DIFFUSE GLOW	(BK) BLACK
					(WB) WIDE BEAM ACCENT SPOT	(CL) CLEAR

Creative options

Contact us for tailored options in material selection, surface texture, and light engines

Optics


LED light engines · 2700K • 80+CRI



FLORAL EMBOSSED

· 3000K • 90+CRI · 4000K


Textures







Materials










TRANSPARENT RED FLUORESCENT ORANGE

YE000A TRANSPARENTYELLOW



Create a tailored solution for your specific project needs

© 2020 Philips Lighting Holding B.V. All rights reserved. Philips Lighting reserves the right to make changes in specifications and/or to discontinue any product at anytime without notice or obligation and will not be liable for any consequences resulting from the use of this publication. All data subject to change. July 2020



For more information, please visit: www.tailored.lighting.philips.com.

Be sure to select your country