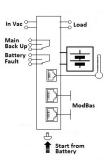
CBI2801224A ALL In One





Input: Single-phase 115 – 230 - 277 Vac
Output Selectable Load:12 Vdc 15A; 24 Vdc 10A
Output Battery charging: 12 Vdc 15A; 24 Vdc 10A
Suited for the following battery types: Open Lead Acid,
Sealed Lead Acid, Lead Gel, Lead Crystal, Ni-Cd, Li-lon
Automatic diagnostic of battery status. Charging curve
IUoU, constant voltage and constant current Battery Life
Test function (Battery Care)

Four charging levels: Boost, Absorption, Float, Recovery Protected against short circuit and inverted polarity Signal output (contact free) for discharged or damaged battery

Signal output (contact free) for mains or Back-UP Modbus RTU for all parameter battery and system Protection degree IP20 - DIN rail; Space saving

Fault System & Main or Back Uniterminal

Technical features

Thanks to the All In One units (DC-UPS), it will be possible to optimize power management. The available power is automatically allocated between load and battery, supplying power to the load is the first priority of the unit thus it is not necessary to double the power, because also the power going to the battery will go to the load if the load so requires. The maximum available current on the load output is 2 times the value of the device rated current In. We call "Battery Care" the concept base on algorithms that implement rapid and automatic charging, battery charge optimization during time, flat batteries recovery and real time diagnostic during installation and operation. The Real Time Auto-diagnostic system, monitoring battery faults such as, battery Sulfated, elements in short circuit, accidental reverse polarity connection, disconnection of the battery, they can easily be detected and removed by help of Blink Code of Diagnosis Led; during the installation and after sell. The continuous monitoring of battery efficiency, reduces battery damage risk and allows a safe operation in permanent connection. Each device is suited for all battery types, by means of jumpers it is possible setting predefined curves for Open Lead Acid, Sealed Lead Acid, Gel, Ni-Cd (option). They are programmed for two charging levels, boost and charge, but they can be changed to single charging level by the user. A rugged casing with bracket for DIN rail mounting provides IP20 protection degree. They are extremely compact and cost-effective.

Norms and Certifications

In Conformity to: EN60950 / UL60950-1 and CSA C22.2 No. 60950-1-07 (Information Technology Equipment Safety Part1); Safety EN IEC 62368-1: 2014/AC:2015; EN54-4 Fire Detection and fire alarm systems; 89/336/EEC; EMC Directive 2014/35/UE and Low voltage Directive 2014/35/UE; DIN41773 (Charging cycle); Emission: IEC 61000-6-4; Immunity: IEC 61000-6-2. CE.

Climatic Data

Ambient temperature (operation)	-25 ÷ +70°C
De Rating Ta > 55°C	- 2.5% (In) /°C
Ambient temperature Storage	-40 ÷ +85°C
Humidity at 25 °C no condensation	95% to 25°C
Altitude: 0 to 2 000m - 0 to 6 560ft	No restrictions
Altitude: 2 000 to 6 000m - 6 560 to 20	De-rating
000ft	5°C/1000m
Cooling	Auto convention
General Data	
Insulation voltage (IN/OUT)	3000 Vac
Insulation voltage (Input / Earth, PE)	2000 Vac
Insulation voltage (Out Load & Battery /	500 Vac
Earth, PE)	
Insulation voltage (Out Load & Battery /	500 Vac

Fault System & Main or Back Up terminal)	
Insulation voltage (Out Load & Battery /	500 Vac
Aux2 & Aux3 / Fault System & Main or Back	
Up terminal)	
Leakage Current	< 5mA
Protection Class (EN/IEC 60529)	IP20
Reliability: MTBF IEC 61709	> 300.000 h
Pollution Degree Environment	2
Connection Terminal Blocks screw Type	2,5mm(24-
	14AWG)
Protection class (PE Connected)	I, with PE
Dimensions (w-h-d)	100x115x135 mm
Weight	0.85 kg
Input Data	
Nominal Input Voltage Vac	115 – 230 – 277
Voltage range Vac	90 - 135:180 - 305
Inrush Current (Vn – In nom. Load) I ² t	\leq 16 A \leq 5 msec.
Frequency	47 ÷ 63 Hz
Input Current (115 – 230 – 277 Vac)	5.5 - 3.0 - 2.0
Internal fuse (not replaceable)	6.3 A
External Fuse (recommended) MCB curve B	16 A
Output Data (internal power supply)	
Select Output Voltage 12 or 24 Vdc. By:	Jumper Enabling
Continuous current (without battery)	llood-lo
Continuous current (without battery)	Iload=In
Continuous current (With battery)	
	2xin
Continuous current (With battery)	2xln
Continuous current (With battery) Iload= In+ Ibatt Max. current Output Load (Main + Battery) Iload (4 sec.)	
Continuous current (With battery) Iload= In+ Ibatt Max. current Output Load (Main + Battery) Iload (4 sec.) Max. current Output Load (Back Up)	2xIn 3 x In max.
Continuous current (With battery) Iload= In+ Ibatt Max. current Output Load (Main + Battery) Iload (4 sec.) Max. current Output Load (Back Up) Iload (4 sec.)	2xIn 3 x In max. 2 x In max.
Continuous current (With battery) Iload= In+ Ibatt Max. current Output Load (Main + Battery) Iload (4 sec.) Max. current Output Load (Back Up) Iload (4 sec.) Start From Battery Without Main (Remote	2xIn 3 x In max. 2 x In max. RTCONN (cable)
Continuous current (With battery) Iload= In+ Ibatt Max. current Output Load (Main + Battery) Iload (4 sec.) Max. current Output Load (Back Up) Iload (4 sec.) Start From Battery Without Main (Remote Input Control)	2xIn 3 x In max. 2 x In max. RTCONN (cable) Push Button
Continuous current (With battery) Iload= In+ Ibatt Max. current Output Load (Main + Battery) Iload (4 sec.) Max. current Output Load (Back Up) Iload (4 sec.) Start From Battery Without Main (Remote Input Control) Time Buffering; min (switch output off	2xIn 3 x In max. 2 x In max. RTCONN (cable) Push Button 0.5; 2.5; 10; 15;
Continuous current (With battery) Iload= In+ Ibatt Max. current Output Load (Main + Battery) Iload (4 sec.) Max. current Output Load (Back Up) Iload (4 sec.) Start From Battery Without Main (Remote Input Control) Time Buffering; min (switch output off without main input)	2xIn 3 x In max. 2 x In max. RTCONN (cable) Push Button 0.5; 2.5; 10; 15; 20; 30; 45; 60; ∞
Continuous current (With battery) Iload= In+ Ibatt Max. current Output Load (Main + Battery) Iload (4 sec.) Max. current Output Load (Back Up) Iload (4 sec.) Start From Battery Without Main (Remote Input Control) Time Buffering; min (switch output off without main input) Efficiency 230 Vac 24Vdc (rated current)	2xIn 3 x In max. 2 x In max. RTCONN (cable) Push Button 0.5; 2.5; 10; 15; 20; 30; 45; 60; ∞ ≥ 91 %
Continuous current (With battery) Iload= In+ Ibatt Max. current Output Load (Main + Battery) Iload (4 sec.) Max. current Output Load (Back Up) Iload (4 sec.) Start From Battery Without Main (Remote Input Control) Time Buffering; min (switch output off without main input) Efficiency 230 Vac 24Vdc (rated current) Residual Ripple	2xIn 3 x In max. 2 x In max. RTCONN (cable) Push Button 0.5; 2.5; 10; 15; 20; 30; 45; 60; ∞ ≥ 91 % ≤ 80 mV _{pp}
Continuous current (With battery) Iload= In+ Ibatt Max. current Output Load (Main + Battery) Iload (4 sec.) Max. current Output Load (Back Up) Iload (4 sec.) Start From Battery Without Main (Remote Input Control) Time Buffering; min (switch output off without main input) Efficiency 230 Vac 24Vdc (rated current) Residual Ripple Turn-On delay after applying mains voltage	2xIn 3 x In max. 2 x In max. RTCONN (cable) Push Button 0.5; 2.5; 10; 15; 20; 30; 45; 60; ∞ ≥ 91 % ≤ 80 mV _{pp} 1 sec. (max)
Continuous current (With battery) Iload= In+ Ibatt Max. current Output Load (Main + Battery) Iload (4 sec.) Max. current Output Load (Back Up) Iload (4 sec.) Start From Battery Without Main (Remote Input Control) Time Buffering; min (switch output off without main input) Efficiency 230 Vac 24Vdc (rated current) Residual Ripple Turn-On delay after applying mains voltage Start up with Strong Load (capacitive load)	2xIn 3 x In max. 2 x In max. RTCONN (cable) Push Button 0.5; 2.5; 10; 15; 20; 30; 45; 60; ∞ ≥ 91 % ≤ 80 mV _{pp} 1 sec. (max) Yes, Unlimited
Continuous current (With battery) Iload= In+ Ibatt Max. current Output Load (Main + Battery) Iload (4 sec.) Max. current Output Load (Back Up) Iload (4 sec.) Start From Battery Without Main (Remote Input Control) Time Buffering; min (switch output off without main input) Efficiency 230 Vac 24Vdc (rated current) Residual Ripple Turn-On delay after applying mains voltage Start up with Strong Load (capacitive load) Dissipation power load max (W)	2xIn 3 x In max. 2 x In max. RTCONN (cable) Push Button 0.5; 2.5; 10; 15; 20; 30; 45; 60; ∞ ≥ 91 % ≤ 80 mV _{pp} 1 sec. (max) Yes, Unlimited 28
Continuous current (With battery) Iload= In+ Ibatt Max. current Output Load (Main + Battery) Iload (4 sec.) Max. current Output Load (Back Up) Iload (4 sec.) Start From Battery Without Main (Remote Input Control) Time Buffering; min (switch output off without main input) Efficiency 230 Vac 24Vdc (rated current) Residual Ripple Turn-On delay after applying mains voltage Start up with Strong Load (capacitive load) Dissipation power load max (W) Short-circuit protection)	2xIn 3 x In max. 2 x In max. RTCONN (cable) Push Button 0.5; 2.5; 10; 15; 20; 30; 45; 60; ∞ ≥ 91 % ≤ 80 mV _{pp} 1 sec. (max) Yes, Unlimited 28 Yes
Continuous current (With battery) Iload= In+ Ibatt Max. current Output Load (Main + Battery) Iload (4 sec.) Max. current Output Load (Back Up) Iload (4 sec.) Start From Battery Without Main (Remote Input Control) Time Buffering; min (switch output off without main input) Efficiency 230 Vac 24Vdc (rated current) Residual Ripple Turn-On delay after applying mains voltage Start up with Strong Load (capacitive load) Dissipation power load max (W) Short-circuit protection) Over Load protection	2xIn 3 x In max. 2 x In max. RTCONN (cable) Push Button 0.5; 2.5; 10; 15; 20; 30; 45; 60; ∞ ≥ 91 % ≤ 80 mV _{pp} 1 sec. (max) Yes, Unlimited 28 Yes Yes
Continuous current (With battery) Iload= In+ Ibatt Max. current Output Load (Main + Battery) Iload (4 sec.) Max. current Output Load (Back Up) Iload (4 sec.) Start From Battery Without Main (Remote Input Control) Time Buffering; min (switch output off without main input) Efficiency 230 Vac 24Vdc (rated current) Residual Ripple Turn-On delay after applying mains voltage Start up with Strong Load (capacitive load) Dissipation power load max (W) Short-circuit protection Over Voltage Output protection	2xIn 3 x In max. 2 x In max. RTCONN (cable) Push Button 0.5; 2.5; 10; 15; 20; 30; 45; 60; ∞ ≥ 91 % ≤ 80 mV _{pp} 1 sec. (max) Yes, Unlimited 28 Yes Yes Yes (typ. 35 Vdc)
Continuous current (With battery) Iload= In+ Ibatt Max. current Output Load (Main + Battery) Iload (4 sec.) Max. current Output Load (Back Up) Iload (4 sec.) Start From Battery Without Main (Remote Input Control) Time Buffering; min (switch output off without main input) Efficiency 230 Vac 24Vdc (rated current) Residual Ripple Turn-On delay after applying mains voltage Start up with Strong Load (capacitive load) Dissipation power load max (W) Short-circuit protection) Over Load protection Over Voltage Output protection	2xIn 3 x In max. 2 x In max. RTCONN (cable) Push Button 0.5; 2.5; 10; 15; 20; 30; 45; 60; ∞ ≥ 91 % ≤ 80 mV _{pp} 1 sec. (max) Yes, Unlimited 28 Yes Yes
Continuous current (With battery) Iload= In+ Ibatt Max. current Output Load (Main + Battery) Iload (4 sec.) Max. current Output Load (Back Up) Iload (4 sec.) Start From Battery Without Main (Remote Input Control) Time Buffering; min (switch output off without main input) Efficiency 230 Vac 24Vdc (rated current) Residual Ripple Turn-On delay after applying mains voltage Start up with Strong Load (capacitive load) Dissipation power load max (W) Short-circuit protection) Over Load protection Over Voltage Output protection Load Output 24 Vdc (jumper selection)	2xIn 3 x In max. 2 x In max. RTCONN (cable) Push Button 0.5; 2.5; 10; 15; 20; 30; 45; 60; ∞ ≥ 91 % ≤ 80 mV _{pp} 1 sec. (max) Yes, Unlimited 28 Yes Yes Yes (typ. 35 Vdc) Yes
Continuous current (With battery) Iload= In+ Ibatt Max. current Output Load (Main + Battery) Iload (4 sec.) Max. current Output Load (Back Up) Iload (4 sec.) Start From Battery Without Main (Remote Input Control) Time Buffering; min (switch output off without main input) Efficiency 230 Vac 24Vdc (rated current) Residual Ripple Turn-On delay after applying mains voltage Start up with Strong Load (capacitive load) Dissipation power load max (W) Short-circuit protection) Over Load protection Over Voltage Output protection	2xIn 3 x In max. 2 x In max. RTCONN (cable) Push Button 0.5; 2.5; 10; 15; 20; 30; 45; 60; ∞ ≥ 91 % ≤ 80 mV _{pp} 1 sec. (max) Yes, Unlimited 28 Yes Yes Yes (typ. 35 Vdc)



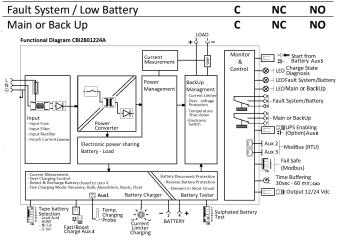
Threshold alarm Battery almost flat	20 – 21 Vdc batt
Protections against total discharge	19 – 20 Vdc batt
Load Output 12 Vdc (jumper selection)	
Output voltage (at In)	10 - 14.4 Vdc
Nominal current In = Iload	15 A ± 5% In
Threshold alarm Battery almost flat	10 – 11 Vdc batt
Protections against total discharge	9 – 10 Vdc batt
Battery Output	
Output Voltage Battery	Follow Out Load
Boost-Fast charge Switch Configuration 25°C	Lead Acid: 2.4
(V/cell)	NiCd:1,51
	Li-ion: 3.65
Float Charge Switch Configuration 25°C	Lead Acid: 2.23;
(V/cell):	2,25;2,27;2,3
	NiCd:1,4
	Li-ion: 3.45
Max.Time Boost–Bulk charge (Typ. at IN)	15 h
Min.Time Boost–Bulk charge (Typ. at IN)	1 min.
Charging current max Ibatt	In ±5%
Charging current limiting ladj	0.2 ÷ 100 % / Ibat
Recovery Charge 12V / 24Vdc	2 – 10V / 2 – 20V
Reverse battery protection	Yes
Sulfated battery check	Yes (by Jumper)
Short circuit Element Detection	Yes
Quiescent Current on the battery	≤5 mA
Charging Curve automatic: IUoU	4 stage
Remote Input Control (RTCONN cable)	Boost /Float
Threshold alarm Battery almost flat	10 - 11 / 20 - 21
12V/24V	Vbatt
LVD. (Protections against total Batt.	9 – 10 / 19 – 20
discharge) 12V / 24V	Vbatt
Signal Output (free switch contacts)	
Main or Backup Input Power	Yes
Low Battery	Yes

Type of Signal Output Contact

Fault Battery or system

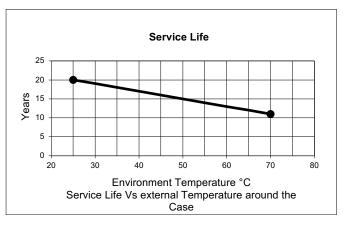
Dry Contact. Current can be switched (EN60947.4.1): Max: DC1: 30 Vdc 1 A; AC1: 60 Vac 1A (Resistive load) Min: 1mA at 5 Vdc (Min permissive load)

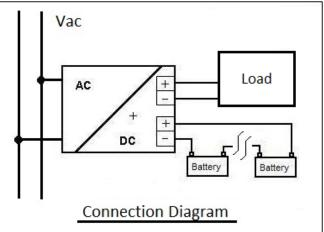
Yes



Signal Input / Output (RJ45)

Temp. Comp. Battery (with external probe)	RJ Temp (cable)
	Aux 1
Remote monitoring data:	RJ45: Aux 2 – Aux
Protocol:	3 Modbus RTU
	(RS485)
UPS Disabling	Yes (RTCONN
	cable)





Accuracy Measurement trough ModBus (RTU) Accuracy on the Input side

Accuracy on the input side	
Measure of the Main Input voltage	±1%
at 47- 63Hz; ±25°C; 90 – 135:180 – 305	of Full Scale Vac
Accuracy on the output side	
Measure of the Output voltage Load Side	± 1.5% of Full
Range: 10 - 31Vdc	Scale Vdc Out
Measure of the Output current Load Side	± 1.5% of Full
Range: 0-15A	Scale I Out
Measure of the Output voltage Battery Side	± 1.5% of Full
Range: 0-15A	Scale Vdc Out
Measure of the Output current Battery Side	± 1.5% of Full
Range: 0-15A	Scale I Out
Temperature Probe	±2°C
Range:-20 – 60°C	

