General Specifications

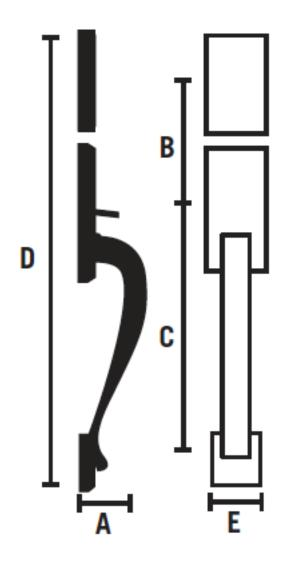
	Cylinder		Strikes	Faceplates		
Traditionale Collection	Standard	Optional	Deadbolt	Handle	Standard	
Handlesets	5 Pin Weslock Keyway	5 Pin Schlage C or Kwikset Keyway	2-1/4" full lip and 1" x 2- 1/4", Radius & Square 2-1/4" full lip, Radius & Square		1" x 2-1/4", Removable Radius Square	
Knobs	5 Pin Weslock Keyway	5 Pin Schlage C or Kwikset Keyway	2-1/4" full lip, Radius & Square		1" x 2-1/4", Removable Radius Square	
Levers	5 Pin Weslock Keyway	5 Pin Schlage C or Kwikset Keyway	2-1/4" full lip, Radius & Square		1" x 2-1/4", Removable Radius Square	
Deadbolts	5 Pin Weslock Keyway	5 Pin Schlage C or Kwikset Keyway	1" x 2-1/4", Radius & Squa	1" x 2-1/4", Removable Radius Square		

Entry Handles

Model	А	В	С	D	E
2100 Lexington™	2-7/8"	5-1/2"	9-1/4"	18"	2-3/4"

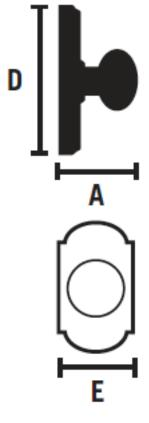
2100 Colonial™	2-1/2"	5-1/2"	9-1/4"	18"	2-3/4"
1300 Lexington™	2-7/8"	*8"	8-3/16"	19-1/2"	3-3/8"
1300 Colonial™	2-1/2"	*8"	8-3/16"	19-1/2"	3-1/6"

*7-1/2" minimum



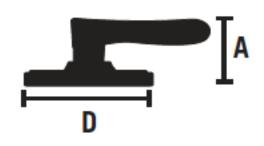
Knobs

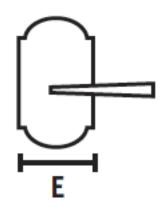
Model	А	В	С	D	E
Ball	2-3/4"	-	-	-	2-1/2"
Julienne	2-1/2"	-	-	-	2-1/2"
Eleganti™	2-1/8"	-	-	-	2-1/2"
Savannah™	2-1/8"	-	-	-	2-1/2"
Impresa™	2-1/8"	-	-	-	2-1/2"



Levers


Model	А	В	С	D	Е
Bordeáu™ Handed Leverset	2-3/8"	-	-	-	2-1/2"
Calais Handed Leverset	2"	-	-	-	2-1/2"
Access™ Non- Handed Leverset	2-1/4"	-	-	-	2-1/2"
Legacy Non- Handed Leverset	2-3/4"	-	-	-	2-1/2"
Urbana Non- Handed Leverset	2-3/8"	-	-	-	2-1/2"





Deadbolts

Model			А	В	С	D	Е
671	Single Cylinder	Interior	7/8"	-	-	-	2-3/4"
		Exterior	7/8"	-	-	-	2-3/4"
672	Double Cylinder	Interior	7/8"	-	-	-	2-3/4"
		Exterior	7/8"	-	-	-	2-3/4"
667	Single Non- Cylinder	Interior	7/8"	-	-	-	2-3/4"
		Exterior	-	-	-	-	-
668	Non- Cylinder w/ Plate	Interior	7/8"	-	-	-	2-3/4"
		Exterior	3/8"	-	-	-	2-3/4"



A - Projection from Door

B - Center to Center

C - Footscrew

D - Full Length

E - Width of Rose (Escutcheon Plate)

ABOUT US

About Weslock In 1932, the Hilgren Family founded Weslock in California. Weslock was later merged with Western Lock Sales to form Weslock Lock Manufacturing. Weslock had always operated as a family owned business until 1960, when the company was sold to Tool Research Engineering. It was at this point that Weslock's corporate owned phase began. During this phase, various large corporate owned companies such as ALCOA, Nalcor, Macklandburg-Duncan and Weslock Brand Company managed Weslock. Manufacturing operations were U.S. based until mid-1998 when Weslock Brand moved manufacturing operations to Mexico in order to be more competitive with other U.S. lock companies. *Click Here To Read More* (http://weslock.com/company-history/)



MAILING LIST

If you are a human and are seeing this field, please leave it blank.

Enter your email to receive important information on Weslock products and warranties.

Your E-mail *

SIGN UP

HOME (HTTP://WESLOCK.COM/) ABOUT & WHY (HTTP://WESLOCK.COM/PAGES/ABOUT-US/)

CONTACT (HTTP://WESLOCK.COM/CONTACT-US/)

Copyright 2016© WESLOCK