WICKED BRICK

PLEASE NOTE:

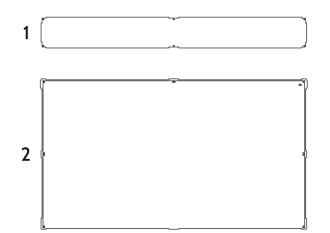
All acrylic parts have protective film applied on both sides.

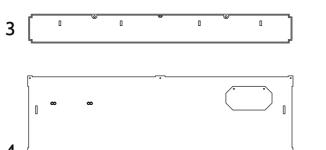
Some pieces appear with slightly translucent film, this will need to be removed before assembly.

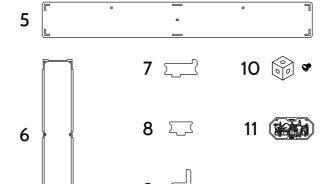
Ensure all engraved lines face outwards.

INSTRUCTIONS FOR: LEGO® DC Batman: The Animated Series Gotham City display case

LDS677.1.7



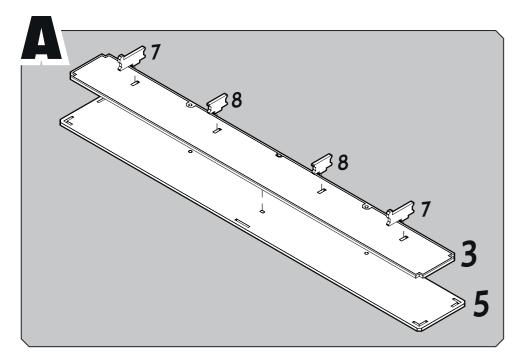


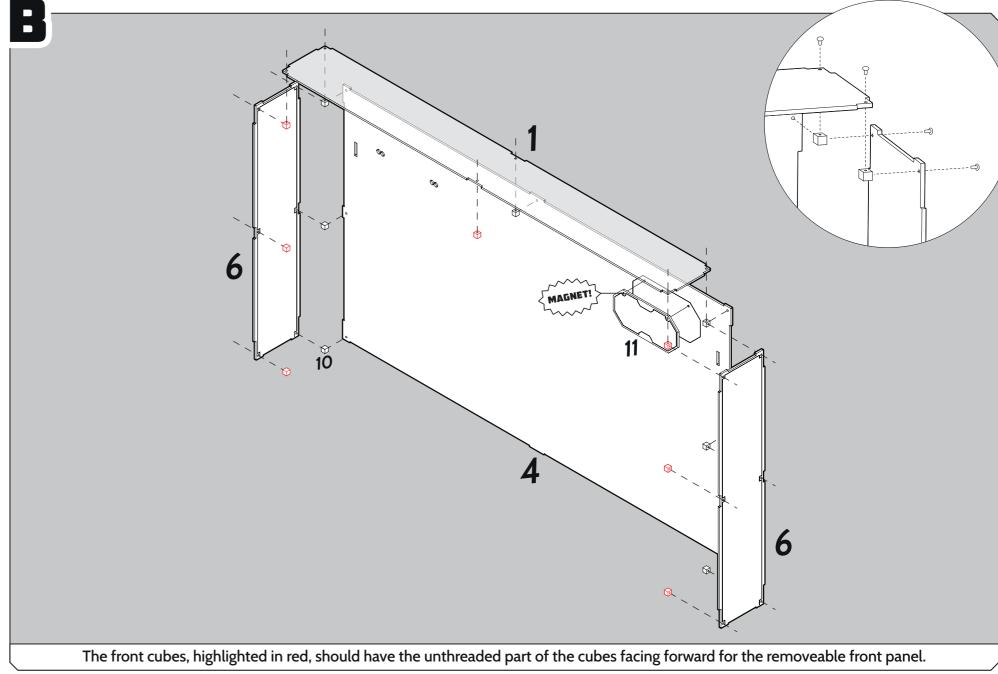


1 - Top panel 7 - Stem 1 2 - Front panel 8 - Stem 2 3 - Add-on 9 - Hook

4 - Back panel5 - Base10 - Cubes & screws11 - Plaque

6 - Side panel





WICKED BRICK

PLEASE NOTE:

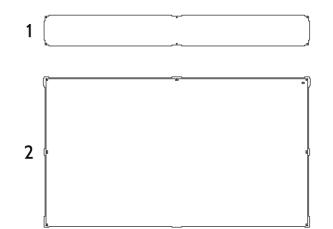
All acrylic parts have protective film applied on both sides.

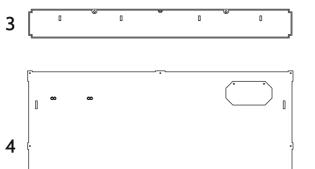
Some pieces appear with slightly translucent film, this will need to be removed before assembly.

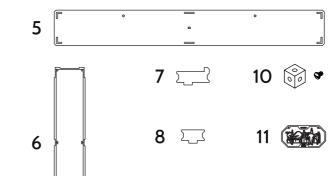
Ensure all engraved lines face outwards.

INSTRUCTIONS FOR: LEGO® DC Batman: The Animated Series Gotham City display case

LDS677.1.7







1 - Top panel
2 - Front panel
3 - Add-on
7 - Stem 1
8 - Stem 2
9 - Hook

4 - Back panel5 - Base10 - Cubes & screws11 - Plaque

6 - Side panel

