



DATA SHEET

TITLE:

150MM TWIN PULLEY

PART NOS:

T42912

MATERIAL:

WEIGHT:

5.30 Kg

SWL:

400 Kg

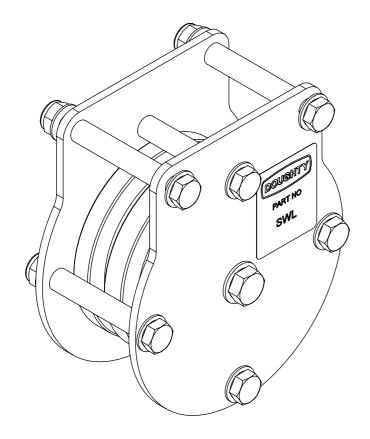
FINISH:

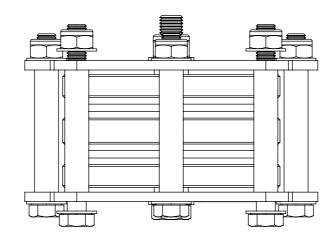
POWDER PAINTED

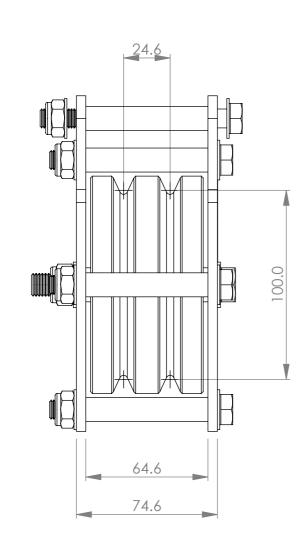
NOTES:

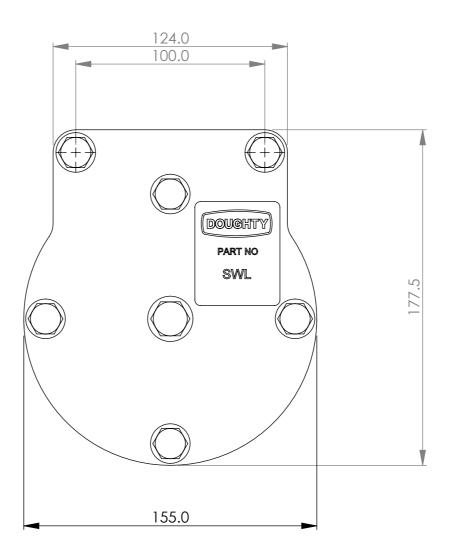
STRICTLY FOR REFERENCE PURPOSES ONLY













DATA SHEET

TITLE: 100MM DOUBLE PULLEY 4MM WIRE ROPE

PART NOS:

T42902

MATERIAL:

MILD STEEL / NYLON

WEIGHT:

tba

SWL:

200 KG

FINISH:

POWDER COATED

NOTES:

STRICTLY FOR REFERENCE PURPOSES ONLY



THIRD ANGLE PROJECTION