

### CHARCOAL DELUXE PRO BARBECUE

### **BUILT-IN DIMENSIONS**

NOTE

Please note the dimensions are to be used as a guide only.

All Customers MUST refer to the user manual supplied with the product for detailed installation instructions.

Please allow sufficient Clearance to combustibles.

Please do not block any airways or vents.

Sizes correct at time of printing.

Measurements are subject to change.

The intended use of the Charcoal Deluxe Pro BBQ is to be installed into brickwork or other non combustible surrounds, alternately it can be installed into a Tucker Insulation Jacket or Cabinet Trolley,

Be sensible when choosing the location to position your BBQ. The BBQ must be located on firm and level ground.

**DO NOT** locate the BBQ near combustible materials or surfaces, either above or around the BBQ.

**DO NOT** obstruct any of the air ventilation openings on the front of the BBQ.

Tucker BBQs can not be held liable for changes to product sizes/ dimensions due to continual product upgrades.

It is recommended you purchase your product prior to starting any building work involved with the installation of the product to make sure the sizes are correct.

**NOTE** When choosing a location to install the BBQ with a roasting hood fit to it.

> We recommend the BBQ be installed to prevent wind from blowing into the back of the BBQ.

Strong winds blowing into the back or across the back of a roasting hood whilst cooking with the hood closed, may cause overheating of the BBQ.

The hot air retained inside the roasting hood may not be able to freely be released through its rear air vent.

**NOTE** No extra space is required behind the BBQ, to open the Flat Lid / Roasting Hood.

### **BBQ CLEARANCES TO** COMBUSTIBLE MATERIALS

Below are the minimum clearances to combustible materials surrounding the BBQ body:

1000mm to the rear wall.

1000mm to the side walls.

1000mm to the base of the BBQ.

1200mm above the BBQ.

### **BBQ CLEARANCES TO COMBUSTIBLE MATERIALS** ABOVE COOKING SURFACE

The clearance to combustible wall surfaces above the BBQ cooking surface are as follows:

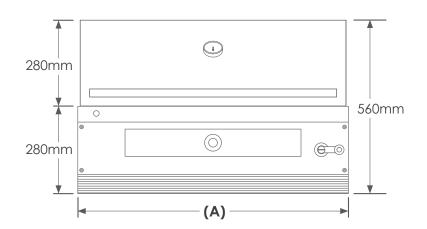
1000mm to the rear wall.

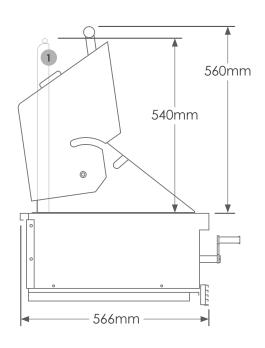
1000mm to the side walls.

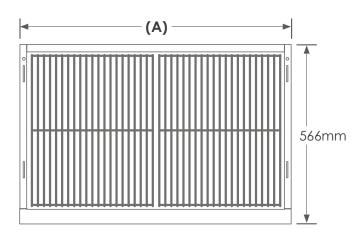
1200mm above the cooking surface.



# CHARCOAL DELUXE PRO BUILT-IN BARBECUE DIMENSIONS AND CLEARANCES TO COMBUSTIBLES MATERIALS







NOTE When Roasting hood is shut, handle will pass front panel by 32.2mm this makes the hood to be 576mm deep.

When hood is open it will overhang the back panel by 25mm.

**NOTE** Roll Down Flat Lid can be fitted only with Insulation Jacket.

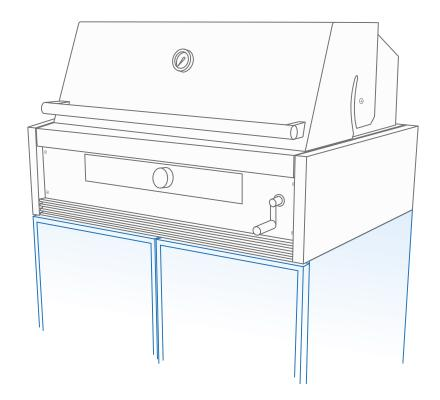


- Height of Lid when closed is 40mm
- Height of Lid when open is 540mm

| Model                 | Charcoal Deluxe Pro | ro Charcoal Deluxe Pro XL |  |
|-----------------------|---------------------|---------------------------|--|
| <b>A</b> 855mm 1015mm |                     | 1015mm                    |  |



### CHARCOAL DELUXE PRO BARBECUE INSTALLED IN A TUCKER INSULATION JACKET



#### **INSULATION JACKET FIT -**

Charcoal Deluxe Pro BBQ can be installed into a tucker insulation jacket which then allows the BBQ to be installed into standard combustible kitchen cabinetry.

The insulation jacket will reduce the BBQs external surrounding temperatures down to 100°C. Check with your material suppliers if the material you intend to use can withstand temperatures of 100°C continually for 24 hours.

## COMBUSTIBLE MATERIALS ABOVE COOKING SURFACE

**BBQ CLEARANCES TO** 

The clearance to combustible wall surfaces above the BBQ cooking surface are as follows:

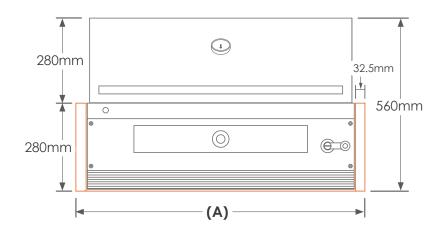
1000mm to the rear wall.1000mm to the side walls.1200mm above the cooking surface.

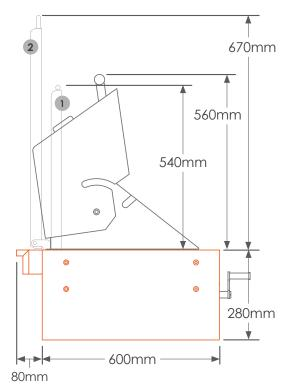
#### IMPORTANT .

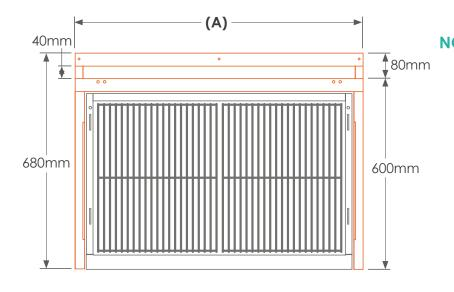
Tucker cannot be held liable for discolouration or distortion of any building materials or cabinetry used to surround the BBQ when it is Fitted into a Tucker Insulation Jacket. Please check with the manufacturers of any building materials before use. PVC or polymer board is especially sensitive to heat, make sure any material used can withstand 100°C for periods of at least 24 hours before using them.



# CHARCOAL DELUXE PRO BUILT-IN BARBECUE WITH INSULATION JACKET DIMENSIONS AND CLEARANCES TO COMBUSTIBLE MATERIAL







**NOTE** When Roasting hood is shut, handle will pass front panel by 32.2mm this makes the hood to be 576mm deep.

When hood is open it will overhang the back panel by 25mm.

### 1 Hinge Flat Lid Height

- Height of Lid when closed is 40mm
- Height of lid when open is 540mm

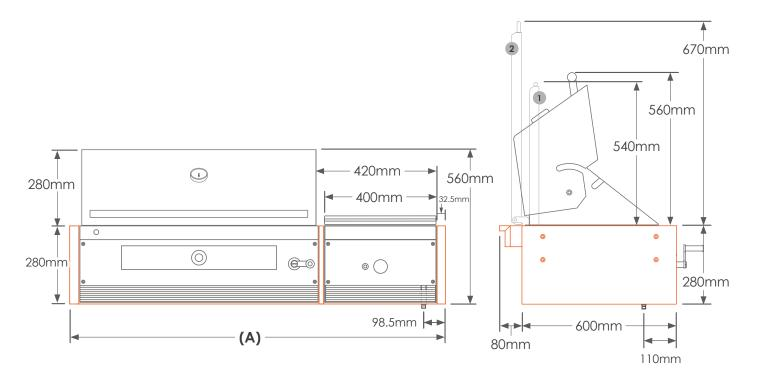
### 2 Roll Down Flat Lid Height

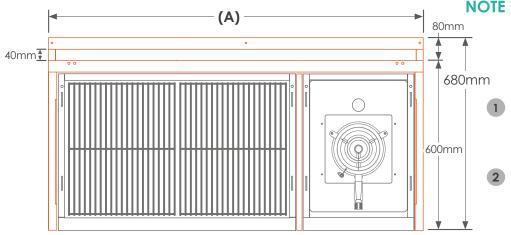
- Height of Lid when closed is 40mm
- Height of lid when open is 670mm
- Flat roll down Lid can drop below the base of the BBQ body by 190mm when opened and lowered down to its maximum roll down depth.

| Model                 | Charcoal Deluxe Pro | Charcoal Deluxe Pro XL |
|-----------------------|---------------------|------------------------|
| <b>A</b> 920mm 1080mm |                     | 1080mm                 |



# CHARCOAL DELUXE PRO+1 BUILT-IN BARBECUE WITH INSULATION JACKET DIMENSIONS AND CLEARANCES TO COMBUSTIBLE MATERIAL





When Roasting hood is shut, handle will pass front panel by 32.2mm this makes the hood to be 576mm deep.

When hood is open it will overhang the back panel by 25mm.

#### **Hinge Flat Lid Height**

- Height of Lid when closed is 40mm
- Height of lid when open is 540mm

#### Roll Down Flat Lid Height

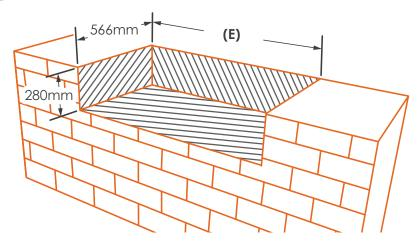
- Height of Lid when closed is 40mm
- Height of lid when open is 670mm
- Flat roll down Lid can drop below the base of the BBQ body by 190mm when opened and lowered down to its maximum roll down depth.

| Model Charcoal Deluxe Pro+1 |  | Charcoal Deluxe Pro XL+1 |  |
|-----------------------------|--|--------------------------|--|
| <b>A</b> 1340mm             |  | 1500mm                   |  |



### CHARCOAL DELUXE PRO BUILT-IN BARBECUE CUT-OUT DIMENSIONS

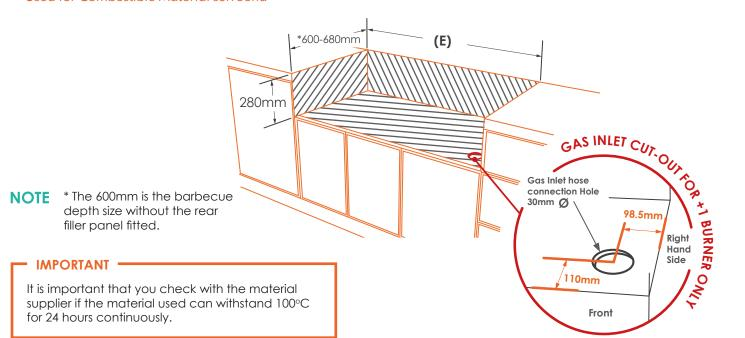
Non-Combustible Material surround



| Model | Charcoal Deluxe Pro | Charcoal Deluxe Pro XL |  |
|-------|---------------------|------------------------|--|
| E     | 865mm               | 1025mm                 |  |

## CHARCOAL DELUXE PRO BUILT-IN BARBECUE WITH INSULATION JACKET CUT-OUT DIMENSIONS

Used for Combustible Material surround



| Model | Charcoal Deluxe Pro | Charcoal Deluxe Pro+1 | Charcoal Deluxe Pro XL | Charcoal Deluxe Pro XL+1 |
|-------|---------------------|-----------------------|------------------------|--------------------------|
| E     | 925mm               | 1345mm                | 1085mm                 | 1505mm                   |