


# **AGSOLUTIONS FENDER EXTENSIONS**

Practical and Efficient! The AgSolutions rear tractor fender extension is an aftermarket part designed with the farmer in mind. Its simple installation and contour fitting design allows for an easy addition to your tractor. Aiding in keeping debris off of your windows and mirrors when conditions are not favorable. Each set or qty contains one left and one right fender extension plus mounting hardware and instructions. "Always be safe when working around equipment, Do not ever stand on or use the AgSolutions fender extension as a step"

# SERIES 2 & 3

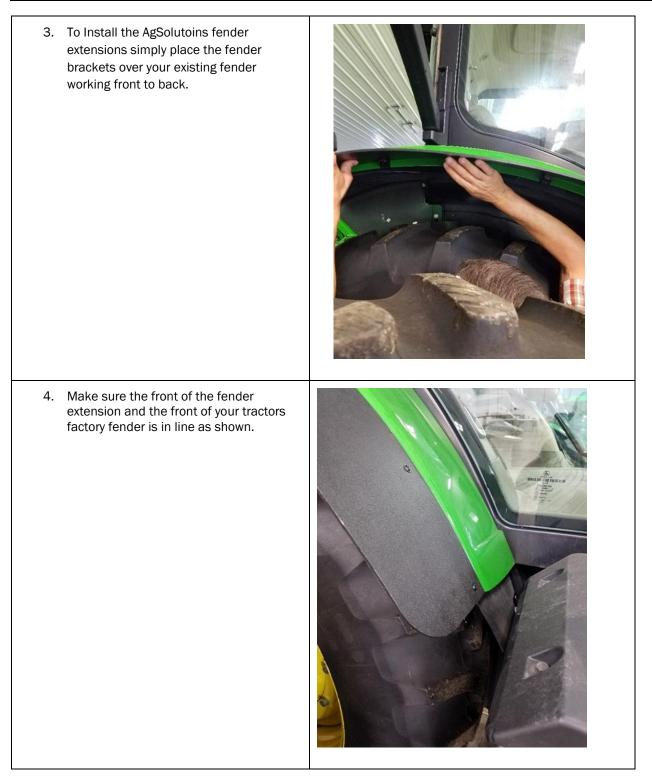
## **INSTRUCTIONS**





## AgSolutions Fender Extensions

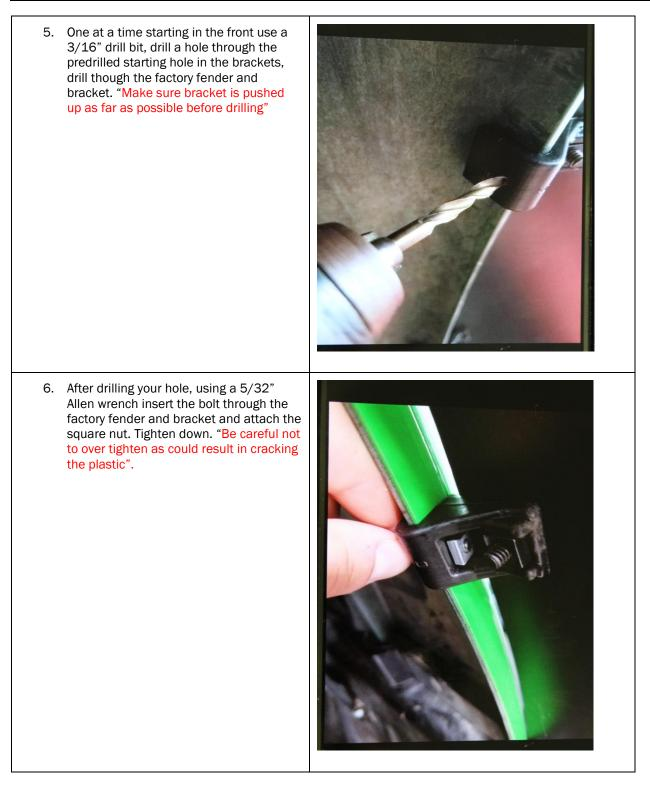
Installation Instructions





## AgSolutions Fender Extensions

Installation Instructions






## **AgSolutions Fender Extensions**

Installation Instructions

7. The last bracket in the rear of the fender does not get drilled or hardware installed due to no clearance behind the bracket. This is OK it will still act as a support even with no hardware.





## **AgSolutions Fender Extensions**

Installation Instructions



## SPECIFICATIONS

- Strong, heavy duty construction
- Sleek finish

## WARRANTY

This Limited Warranty applies to physical goods, and only for physical goods, purchased from Ag Solutions.

#### What does this limited warranty cover?

The limited Warranty covers any defects in material or workmanship under normal use during the Warranty Period.

During the Warranty Period, Ag Solutions will replace, at no charge, products or parts of a product that proves defective because of improper material or workmanship, under normal use and maintenance.



## AgSolutions Fender Extensions Installation Instructions

#### www.agsolutionsonline.com

#### How long does the coverage last?

The Warranty Period for Physical Goods purchased from Ag Solutions is 365 days from the date of purchase.

#### What does this limited warranty not cover?

This Limited Warranty does not cover any problem that is caused by:

• Conditions, malfunctions or damage not resulting from defects in material or workmanship

#### What do you have to do?

To obtain warranty service, you must first contact us to determine the problem and the most appropriate solution for you...

### **MECHANICAL DRAWINGS**

none