ROMAN AND WILLIAMS

# GUILD

# ORIGINAL DESIGNS





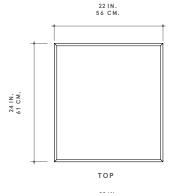
A MEDITATION ON "X" A FORM INHERENT IN STRUCTURAL CONSTRUCTION, OUR AXIS SERIES PROVES TO BE AS STYLISH AS IT IS MUSCULAR. THE FLUSH SEAMS OF THE WOOD PLANK TOP FEATURE EXPOSED SPLINES THAT ENSURE LEVELNESS, STABILITY, AND LONGEVITY. BEVELED EDGES OF OUR AXIS LEGS INVITE AND ECHO OUR CHARACTERISTIC SUBTRACTIVE NOTCHES AND HOOVED FEET. EXPOSED CUSTOM DESIGNED ROMAN AND WILLIAMS GUILD HARDWARE TAKES THE FORM OF A MACHINED SQUARE NUT WITH QUILTED EDGES AND BUILT-IN WASHER. A HORIZONTAL, ANGLED WOOD MEDIAL STRETCHER TIES THE VERTICAL ELEMENTS TOGETHER.

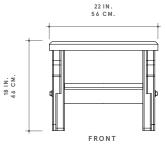
DIMENSIONS

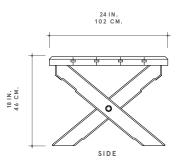
24"W × 22"L × 18"H

PICTURED

BLACK INKED OAK, BURNISHED BRASS HARDWARE







#### WOOD FINISHES

SIGNATURE

OAK BLACK INKED OXIDIZED OYSTER WAXED

### DISTINCTIVE

FIGURED BLACK WALNUT BRILLIANT POLISH DANISH OIL

OLD GROWTH WHITE OAK SOAP

MAPLE OXIDIZED

#### METAL FINISHES

## SIGNATURE

BURNISHED BRASS DARK BRASS BLACKENED BRASS BURNISHED NICKEL FRENCH SILVER

#### DISTINCTIVE

ROSE GOLD PEWTER





Z'll RW

RWGUILD.COM | @RWGUILD | 212-852-9099

DIMENSIONS

24"W × 22"L × 18"H

FIFTY-THREE HOWARD STREET, NEW YORK, NY 10013