

Hemp Quality Assurance Testing CERTIFICATE OF ANALYSIS

DATE ISSUED 10/19/2021

SAMPLE NAME: Hustle 250mg Infused, Hemp Infused

indsed, hemp indsed

CULTIVATOR / MANUFACTURER

Business Name: License Number: Address:

DISTRIBUTOR / TESTED FOR Business Name: SVG CBD License Number: Address: 7 Vanderbilt

Irvine CA 92618

SAMPLE DETAIL

Batch Number: Sample ID: 211015L024

Date Collected: 10/15/2021 Date Received: 10/16/2021 Batch Size: Sample Size: 1.0 milliliters Unit Mass: 30 milliliters per Unit Serving Size:



Scan QR code to verify authenticity of results.

CANNABINOID ANALYSIS - SUMMARY

Τc

To

Total THC: Not Detected

Total CBD: 234.360 mg/unit

Sum of Cannabinoids: 235.050 mg/unit

Total Cannabinoids: 235.050 mg/unit

star more obb to calculate a deling the following formation to take into
ccount the loss of a carboxyl group during the decarboxylation step:
otal THC = Δ 9THC + (THCa (0.877))
otal CBD = CBD + (CBDa (0.877))
um of Cannabinoids = Δ 9THC + THCa + CBD + CBDa + CBG + CBGa +
HCV + THCVa + CBC + CBCa + CBDV + CBDVa + Δ8THC + CBL + CBN
otal Cannabinoids = (Δ9THC+0.877*THCa) + (CBD+0.877*CBDa) +
CBG+0.877*CBGa) + (THCV+0.877*THCVa) + (CBC+0.877*CBCa) +
CBDV+0.877*CBDVa) + ∆8THC + CBL + CBN

Total THC/CBD is calculated using the following formulas to take into

SAFETY ANALYSIS - SUMMARY

Pesticides: **PASS**

Microbiology (PCR): OPASS

Residual Solvents: **PASS**

Microbiology (Plating): OPASS

Heavy Metals: **PASS**

Density: 1.1153 g/mL

For quality assurance purposes. Not a Pre-Harvest Hemp Lab Test Report. These results relate only to the sample included on this report. This report shall not be reproduced, except in full, without written approval of the laboratory.

Sample Certification: Action Limits used in this report are a compilation of guidance from state regulatory agencies in all states. Action limits for required tests are either state-specific, or the lower of any conflicting state regulations based upon the panel requested.

Decision Rule: Statements of conformity (e.g. Pass/Fail) to specifications are made in this report without taking measurement uncertainty into account. Where statements of conformity are made in this report, the following decision rules are applied: PASS - Results within limits/specifications, FAIL - Results exceed limits/specifications.

References: limit of detection (LOD), limit of quantification (LOQ), not detected (ND), not tested (NT), too numerous to count >250 cfu/plate (TNTC), colony-forming unit (cfu)

roved by: Josh Wurzer, President Kelsey Cochran ate: 10/19/2021 ate: 10/19/2021

SC Laboratories California LLC. | 100 Pioneer Street, Suite E, Santa Cruz, CA 95060 | 866-435-0709 | sclabs.com | C8-0000013-LIC | ISO/IES 17025:2017 PJLA Accreditation Number 87168 © 2021 SC Labs all rights reserved. Trademarks referenced are trademarks of either SC Labs or their respective owners. MKT0002 REV8 6/21 CoA ID: 211015L024-001 Summary Page

Hemp Quality Assurance Testing CERTIFICATE OF ANALYSIS

HUSTLE 250MG | DATE ISSUED 10/19/2021



Tested by high-performance liquid chromatography with diode-array detection (HPLC-DAD).

Method: QSP 1157 - Analysis of Cannabinoids by HPLC-DAD

TOTAL THC: Not Detected

Total THC (Δ9THC+0.877*THCa)

TOTAL CBD: 234.360 mg/unit

Total CBD (CBD+0.877*CBDa)

TOTAL CANNABINOIDS: 235.050 mg/unit

Total Cannabinoids (Total THC) + (Total CBD) + (Total CBG) + (Total THCV) + (Total CBC) + (Total CBDV) + Δ 8THC + CBL + CBN

TOTAL CBG: ND

Total CBG (CBG+0.877*CBGa)

TOTAL THCV: ND

Total THCV (THCV+0.877*THCVa)

TOTAL CBC: ND

Total CBC (CBC+0.877*CBCa)

TOTAL CBDV: 0.690 mg/unit

Total CBDV (CBDV+0.877*CBDVa)

CANNABINOID TEST RESULTS - 10/18/2021

COMPOUND	LOD/LOQ (mg/mL)	MEASUREMENT mg/mL	RESULT (mg/mL)	RESULT (%)
CBD	0.004 / 0.011	±0.3742	7.812	0.7004
CBDV	0.002/0.012	±0.0012	0.023	0.0021
Δ9THC	0.002/0.014	N/A	ND	ND
Δ8THC	0.01/0.02	N/A	ND	ND
THCa	0.001 / 0.005	N/A	ND	ND
THCV	0.002/0.012	N/A	ND	ND
THCVa	0.002/0.019	N/A	ND	ND
CBDa	0.001/0.026	N/A	ND	ND
CBDVa	0.001/0.018	N/A	ND	ND
CBG	0.002 / 0.006	N/A	ND	ND
CBGa	0.002/0.007	N/A	ND	ND
CBL	0.003/0.010	N/A	ND	ND
CBN	0.001 / 0.007	N/A	ND	ND
CBC	0.003/0.010	N/A	ND	ND
CBCa	0.001/0.015	N/A	ND	ND
SUM OF CANNA	SUM OF CANNABINOIDS			0.7025%

Unit Mass: 30 milliliters per Unit

Δ9THC per Unit	ND
Total THC per Unit	ND
CBD per Unit	234.360 mg/unit
Total CBD per Unit	234.360 mg/unit
Sum of Cannabinoids per Unit	235.050 mg/unit
Total Cannabinoids per Unit	235.050 mg/unit

DENSITY TEST RESULT

1.1153 g/mL

Tested 10/18/2021

Method: QSP 7870 - Sample Preparation



SC Laboratories California LLC. | 100 Pioneer Street, Suite E, Santa Cruz, CA 95060 | 866-435-0709 | sclabs.com | C8-0000013-LIC | ISO/IES 17025:2017 PJLA Accreditation Number 87168 © 2021 SC Labs all rights reserved. Trademarks referenced are trademarks of either SC Labs or their respective owners. MKT0002 REV8 6/21 CoA ID: 211015L024-001 Page 2 of 5

Hemp Quality Assurance Testing CERTIFICATE OF ANALYSIS

HUSTLE 250MG | DATE ISSUED 10/19/2021

Pesticide Analysis

Pesticide and plant growth regulator analysis utilizing high-performance liquid chromatography-mass spectrometry (HPLC-MS) or gas chromatography-mass spectrometry (GC-MS).

*GC-MS utilized where indicated.

Method: QSP 1212 - Analysis of Pesticides and Mycotoxins by LC-MS or QSP 1213 - Analysis of Pesticides by GC-MS

Exclusions¹ see last page

PESTICIDE TEST RESULTS - 10/17/2021 🔗 PASS

COMPOUND	LOD/LOQ (µg/g)	ACTION LIMIT (µg/g)	MEASUREMENT µg/g	RESULT (µg/g)	RESULT
Abamectin	0.03/0.10	0.3	N/A	ND	PASS
Azoxystrobin	0.01/0.04	40	N/A	ND	PASS
Bifenazate	0.01/0.02	5	N/A	ND	PASS
Bifenthrin	0.01/0.02	0.5	N/A	ND	PASS
Boscalid	0.02 / 0.06	10	N/A	ND	PASS
Chlorpyrifos	0.02/0.06	≥LOD	N/A	ND	PASS
Cypermethrin	0.1/0.3	1	N/A	ND	PASS
Etoxazole	0.010/0.028	1.5	N/A	ND	PASS
Hexythiazox	0.01/0.04	2	N/A	ND	PASS
Imidacloprid	0.01/0.04	3	N/A	ND	PASS
Malathion	0.02 / 0.05	5	N/A	ND	PASS
Myclobutanil	0.03/0.1	9	N/A	ND	PASS
Permethrin	0.03/0.09	20	N/A	ND	PASS
Piperonylbutoxide	0.003/0.009	8	N/A	ND	PASS
Propiconazole	0.01/0.03	20	N/A	ND	PASS
Spiromesifen	0.02 / 0.05	12	N/A	ND	PASS
Tebuconazole	0.02/0.07	2	N/A	ND	PASS
Trifloxystrobin	0.01/0.03	30	N/A	ND	PASS



Hemp Quality Assurance Testing CERTIFICATE OF ANALYSIS

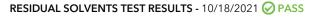
HUSTLE 250MG | DATE ISSUED 10/19/2021



Residual Solvent analysis utilizing gas chromatography-mass spectrometry (GC-MS).

Method: QSP 1204 - Analysis of Residual Solvents by GC-MS

Exclusions² see last page



COMPOUND	LOD/LOQ (µg/g)	ACTION LIMIT (µg/g)	MEASUREMENT µg/g	RESULT (µg/g)	RESULT
Propane	10/20	5000	N/A	ND	PASS
Butane	10/50	5000	N/A	ND	PASS
Pentane	20/50	5000	N/A	ND	PASS
Hexane	2/5	290	N/A	ND	PASS
Heptane	20/60	5000	N/A	ND	PASS
Benzene	0.03/0.09	1	N/A	ND	PASS
Toluene	7/21	890	N/A	ND	PASS
Total Xylenes	50 / 160	2170	N/A	ND	PASS
Methanol	50 / 200	3000	N/A	ND	PASS
Ethanol	20/50	5000	±37.9	997	PASS
Isopropyl Alcohol	10/40	5000	N/A	<loq< th=""><th>PASS</th></loq<>	PASS
Acetone	20/50	5000	N/A	ND	PASS
Ethyl ether	20/50	5000	N/A	ND	PASS
Ethylene Oxide	0.3/0.8	1	N/A	ND	PASS
Ethyl acetate	20/60	5000	N/A	ND	PASS
Chloroform	0.1/0.2	1	N/A	ND	PASS
Methylene chloride	0.3/0.9	1	N/A	ND	PASS
Trichloroethylene	0.1/0.3	1	N/A	ND	PASS
1,2-Dichloroethane	0.05 / 0.1	1	N/A	ND	PASS
Acetonitrile	2/7	410	N/A	ND	PASS

HEAVY METALS TEST RESULTS - 10/16/2021 🔗 PASS

COMPOUND	LOD/LOQ (µg/g)	ACTION LIMIT (µg/g)	MEASUREMENT µg/g	RESULT (µg/g)	RESULT
Arsenic	0.02/0.1	0.42	N/A	ND	PASS
Cadmium	0.02/0.05	0.27	N/A	ND	PASS
Lead	0.04 / 0.1	0.5	N/A	ND	PASS
Mercury	0.002/0.01	0.4	N/A	ND	PASS



Heavy Metals Analysis

Heavy metal analysis utilizing inductively coupled plasma-mass spectrometry (ICP-MS).

Method: QSP 1160 - Analysis of Heavy Metals by ICP-MS



SC Laboratories California LLC. | 100 Pioneer Street, Suite E, Santa Cruz, CA 95060 | 866-435-0709 | sclabs.com | C8-0000013-LIC | ISO/IES 17025:2017 PJLA Accreditation Number 87168 © 2021 SC Labs all rights reserved. Trademarks referenced are trademarks of either SC Labs or their respective owners. MKT0002 REV8 6/21 CoA ID: 211015L024-001 Page 4 of 5

Hemp Quality Assurance Testing CERTIFICATE OF ANALYSIS

HUSTLE 250MG | DATE ISSUED 10/19/2021



Microbiology Analysis

PCR AND PLATING

Analysis conducted by polymerase chain reaction (PCR) and fluorescence detection of microbiological contaminants.

Method: QSP 1221 - Analysis of Microbiological Contaminants

MICROBIOLOGY TEST RESULTS (PCR) - 10/19/2021 🔗 PASS

COMPOUND	ACTION LIMIT (cfu/g)	RESULT (cfu/g)	RESULT
Shiga toxin-producing Escherichia coli	Not Detected in 1g	ND	PASS
Salmonella spp.	Not Detected in 1g	ND	PASS
Bile-Tolerant Gram-Negative Bacteria	100	ND	PASS
Staphylococcus aureus	Not Detected in 1g	ND	PASS

Analysis conducted by 3M[™] Petrifilm[™] and plate counts of microbiological contaminants.

Method: QSP 6794 - Plating with 3M[™] Petrifilm[™]

MICROBIOLOGY TEST RESULTS (PLATING) - 10/19/2021 🔗 PASS

COMPOUND	ACTION LIMIT (cfu/g)	RESULT (cfu/g)	RESULT
Total Aerobic Bacteria	100	ND	PASS
Total Yeast and Mold	10	ND	PASS

NOTES

 Exclusions: Sample Certification: California Code of Regulation Title 4 Division 19
Exclusions: Sample Certification: California Code of Regulation Title 4 Division 19



SC Laboratories California LLC. | 100 Pioneer Street, Suite E, Santa Cruz, CA 95060 | 866-435-0709 | sclabs.com | C8-0000013-LIC | ISO/IES 17025:2017 PJLA Accreditation Number 87168 © 2021 SC Labs all rights reserved. Trademarks referenced are trademarks of either SC Labs or their respective owners. MKT0002 REV8 6/21 CoA ID: 211015L024-001 Page 5 of 5



Hemp Quality Assurance Testing CERTIFICATE OF ANALYSIS

DATE ISSUED 10/19/2021

SAMPLE NAME: Hustle 500mg

Infused, Hemp Infused

CULTIVATOR / MANUFACTURER

Business Name: License Number: Address:

DISTRIBUTOR / TESTED FOR Business Name: SVG CBD License Number: Address: 7 Vanderbilt

Irvine CA 92618

SAMPLE DETAIL

Batch Number: Sample ID: 211015L025

Date Collected: 10/15/2021 Date Received: 10/16/2021 Batch Size: Sample Size: 1.0 milliliters Unit Mass: 30 milliliters per Unit Serving Size:



Scan QR code to verify authenticity of results.

CANNABINOID ANALYSIS - SUMMARY

Total THC: Not Detected

Total CBD: 536.010 mg/unit

Sum of Cannabinoids: 539.610 mg/unit

Total Cannabinoids: 539.610 mg/unit

otal THC/CBD is calculated using the following formulas to take into
ccount the loss of a carboxyl group during the decarboxylation step:
$otal THC = \Delta 9THC + (THCa (0.877))$
otal CBD = CBD + (CBDa (0.877))
um of Cannabinoids = Δ 9THC + THCa + CBD + CBDa + CBG + CBGa +
HCV + THCVa + CBC + CBCa + CBDV + CBDVa + Δ8THC + CBL + CBN
otal Cannabinoids = (Δ9THC+0.877*THCa) + (CBD+0.877*CBDa) +
CBG+0.877*CBGa) + (THCV+0.877*THCVa) + (CBC+0.877*CBCa) +
CBDV+0.877*CBDVa) + ∆8THC + CBL + CBN

Density: 1.1094 g/mL

SAFETY ANALYSIS - SUMMARY

Pesticides: **PASS** Microbiology (PCR): **PASS** Residual Solvents: **PASS**

Microbiology (Plating): OPASS

Heavy Metals: **OPASS**

For quality assurance purposes. Not a Pre-Harvest Hemp Lab Test Report. These results relate only to the sample included on this report. This report shall not be reproduced, except in full, without written approval of the laboratory.

Sample Certification: Action Limits used in this report are a compilation of guidance from state regulatory agencies in all states. Action limits for required tests are either state-specific, or the lower of any conflicting state regulations based upon the panel requested.

Decision Rule: Statements of conformity (e.g. Pass/Fail) to specifications are made in this report without taking measurement uncertainty into account. Where statements of conformity are made in this report, the following decision rules are applied: PASS – Results within limits/specifications. FAIL – Results exceed limits/specifications.

References: limit of detection (LOD), limit of quantification (LOQ), not detected (ND), not tested (NT), too numerous to count >250 cfu/plate (TNTC), colony-forming unit (cfu)

LQC verified by: Kelsey Cochran	Approved by: Josh Wurzer, President
Date: 10/19/2021	Date: 10/19/2021

SC Laboratories California LLC. | 100 Pioneer Street, Suite E, Santa Cruz, CA 95060 | 866-435-0709 | sclabs.com | C8-0000013-LIC | ISO/IES 17025:2017 PJLA Accreditation Number 87168 © 2021 SC Labs all rights reserved. Trademarks referenced are trademarks of either SC Labs or their respective owners. MKT0002 REV8 6/21 CoA ID: 211015L025-001 Summary Page

Hemp Quality Assurance Testing CERTIFICATE OF ANALYSIS

HUSTLE 500MG | DATE ISSUED 10/19/2021



Tested by high-performance liquid chromatography with diode-array detection (HPLC-DAD).

Method: QSP 1157 - Analysis of Cannabinoids by HPLC-DAD

TOTAL THC: Not Detected

Total THC (∆9THC+0.877*THCa)

TOTAL CBD: 536.010 mg/unit

Total CBD (CBD+0.877*CBDa)

TOTAL CANNABINOIDS: 539.610 mg/unit

Total Cannabinoids (Total THC) + (Total CBD) + (Total CBG) + (Total THCV) + (Total CBC) + (Total CBDV) + Δ 8THC + CBL + CBN

TOTAL CBG: ND

Total CBG (CBG+0.877*CBGa)

TOTAL THCV: ND

Total THCV (THCV+0.877*THCVa)

TOTAL CBC: ND

Total CBC (CBC+0.877*CBCa)

TOTAL CBDV: 3.600 mg/unit

Total CBDV (CBDV+0.877*CBDVa)

CANNABINOID TEST RESULTS - 10/17/2021

COMPOUND	LOD/LOQ (mg/mL)	MEASUREMENT mg/mL	RESULT (mg/mL)	RESULT (%)
CBD	0.004/0.011	±0.8558	17.867	1.6105
CBDV	0.002/0.012	±0.0063	0.120	0.0108
Δ9ΤΗC	0.002/0.014	N/A	ND	ND
∆8THC	0.01/0.02	N/A	ND	ND
THCa	0.001 / 0.005	N/A	ND	ND
THCV	0.002/0.012	N/A	ND	ND
THCVa	0.002/0.019	N/A	ND	ND
CBDa	0.001/0.026	N/A	ND	ND
CBDVa	0.001/0.018	N/A	ND	ND
CBG	0.002 / 0.006	N/A	ND	ND
CBGa	0.002/0.007	N/A	ND	ND
CBL	0.003/0.010	N/A	ND	ND
CBN	0.001/0.007	N/A	ND	ND
CBC	0.003/0.010	N/A	ND	ND
CBCa	0.001/0.015	N/A	ND	ND
SUM OF CANNA	BINOIDS		17.987 mg/mL	1.6213%

Unit Mass: 30 milliliters per Unit

Δ9THC per Unit	ND
Total THC per Unit	ND
CBD per Unit	536.010 mg/unit
Total CBD per Unit	536.010 mg/unit
Sum of Cannabinoids per Unit	539.610 mg/unit
Total Cannabinoids per Unit	539.610 mg/unit

DENSITY TEST RESULT

1.1094 g/mL

Tested 10/17/2021

Method: QSP 7870 - Sample Preparation



Hemp Quality Assurance Testing CERTIFICATE OF ANALYSIS

HUSTLE 500MG | DATE ISSUED 10/19/2021

Pesticide Analysis

Pesticide and plant growth regulator analysis utilizing high-performance liquid chromatography-mass spectrometry (HPLC-MS) or gas chromatography-mass spectrometry (GC-MS).

*GC-MS utilized where indicated.

Method: QSP 1212 - Analysis of Pesticides and Mycotoxins by LC-MS or QSP 1213 - Analysis of Pesticides by GC-MS

Exclusions¹ see last page

PESTICIDE TEST RESULTS - 10/17/2021 @ PASS

COMPOUND	LOD/LOQ (µg/g)	ACTION LIMIT (µg/g)	MEASUREMENT µg/g	RESULT (µg/g)	RESULT
Abamectin	0.03/0.10	0.3	N/A	ND	PASS
Azoxystrobin	0.01/0.04	40	N/A	ND	PASS
Bifenazate	0.01/0.02	5	N/A	ND	PASS
Bifenthrin	0.01/0.02	0.5	N/A	ND	PASS
Boscalid	0.02 / 0.06	10	N/A	ND	PASS
Chlorpyrifos	0.02/0.06	≥LOD	N/A	ND	PASS
Cypermethrin	0.1/0.3	1	N/A	ND	PASS
Etoxazole	0.010/0.028	1.5	N/A	ND	PASS
Hexythiazox	0.01/0.04	2	N/A	ND	PASS
Imidacloprid	0.01/0.04	3	N/A	ND	PASS
Malathion	0.02 / 0.05	5	N/A	ND	PASS
Myclobutanil	0.03/0.1	9	N/A	ND	PASS
Permethrin	0.03/0.09	20	N/A	ND	PASS
Piperonylbutoxide	0.003/0.009	8	N/A	ND	PASS
Propiconazole	0.01/0.03	20	N/A	ND	PASS
Spiromesifen	0.02 / 0.05	12	N/A	ND	PASS
Tebuconazole	0.02/0.07	2	N/A	ND	PASS
Trifloxystrobin	0.01/0.03	30	N/A	ND	PASS



SC Laboratories California LLC. | 100 Pioneer Street, Suite E, Santa Cruz, CA 95060 | 866-435-0709 | sclabs.com | C8-0000013-LIC | ISO/IES 17025:2017 PJLA Accreditation Number 87168 © 2021 SC Labs all rights reserved. Trademarks referenced are trademarks of either SC Labs or their respective owners. MKT0002 REV8 6/21 CoA ID: 211015L025-001 Page 3 of 5

Hemp Quality Assurance Testing CERTIFICATE OF ANALYSIS

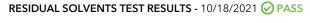
HUSTLE 500MG | DATE ISSUED 10/19/2021



Residual Solvent analysis utilizing gas chromatography-mass spectrometry (GC-MS).

Method: QSP 1204 - Analysis of Residual Solvents by GC-MS

Exclusions² see last page



COMPOUND	LOD/LOQ (µg/g)	ACTION LIMIT (µg/g)	MEASUREMENT µg/g	RESULT (µg/g)	RESULT
Propane	10/20	5000	N/A	ND	PASS
Butane	10/50	5000	N/A	ND	PASS
Pentane	20/50	5000	N/A	ND	PASS
Hexane	2/5	290	N/A	ND	PASS
Heptane	20/60	5000	N/A	ND	PASS
Benzene	0.03/0.09	1	N/A	ND	PASS
Toluene	7/21	890	N/A	ND	PASS
Total Xylenes	50 / 160	2170	N/A	ND	PASS
Methanol	50 / 200	3000	N/A	ND	PASS
Ethanol	20/50	5000	±39.7	1046	PASS
Isopropyl Alcohol	10/40	5000	N/A	<loq< th=""><th>PASS</th></loq<>	PASS
Acetone	20/50	5000	N/A	ND	PASS
Ethyl ether	20/50	5000	N/A	ND	PASS
Ethylene Oxide	0.3/0.8	1	N/A	ND	PASS
Ethyl acetate	20/60	5000	N/A	<100	PASS
Chloroform	0.1/0.2	1	N/A	ND	PASS
Methylene chloride	0.3/0.9	1	N/A	ND	PASS
Trichloroethylene	0.1/0.3	1	N/A	ND	PASS
1,2-Dichloroethane	0.05 / 0.1	1	N/A	ND	PASS
Acetonitrile	2/7	410	N/A	ND	PASS

HEAVY METALS TEST RESULTS - 10/16/2021 O PASS

COMPOUND	LOD/LOQ (µg/g)	ACTION LIMIT (µg/g)	MEASUREMENT µg/g	RESULT (µg/g)	RESULT
Arsenic	0.02/0.1	0.42	N/A	ND	PASS
Cadmium	0.02/0.05	0.27	N/A	ND	PASS
Lead	0.04 / 0.1	0.5	N/A	ND	PASS
Mercury	0.002/0.01	0.4	N/A	ND	PASS



Heavy Metals Analysis

Heavy metal analysis utilizing inductively coupled plasma-mass spectrometry (ICP-MS).

Method: QSP 1160 - Analysis of Heavy Metals by ICP-MS



SC Laboratories California LLC. | 100 Pioneer Street, Suite E, Santa Cruz, CA 95060 | 866-435-0709 | sclabs.com | C8-0000013-LIC | ISO/IES 17025:2017 PJLA Accreditation Number 87168 © 2021 SC Labs all rights reserved. Trademarks referenced are trademarks of either SC Labs or their respective owners. MKT0002 REV8 6/21 CoA ID: 211015L025-001 Page 4 of 5

Hemp Quality Assurance Testing CERTIFICATE OF ANALYSIS

HUSTLE 500MG | DATE ISSUED 10/19/2021



Microbiology Analysis

PCR AND PLATING

Analysis conducted by polymerase chain reaction (PCR) and fluorescence detection of microbiological contaminants.

Method: QSP 1221 - Analysis of Microbiological Contaminants

MICROBIOLOGY TEST RESULTS (PCR) - 10/19/2021 🔗 PASS

COMPOUND	ACTION LIMIT (cfu/g)	RESULT (cfu/g)	RESULT
Shiga toxin-producing Escherichia coli	Not Detected in 1g	ND	PASS
Salmonella spp.	Not Detected in 1g	ND	PASS
Bile-Tolerant Gram-Negative Bacteria	100	ND	PASS
Staphylococcus aureus	Not Detected in 1g	ND	PASS

Analysis conducted by $3M^{\text{TM}}$ PetrifilmTM and plate counts of microbiological contaminants.

Method: QSP 6794 - Plating with 3M[™] Petrifilm[™]

MICROBIOLOGY TEST RESULTS (PLATING) - 10/19/2021 🔗 PASS

COMPOUND	ACTION LIMIT (cfu/g)	RESULT (cfu/g)	RESULT
Total Aerobic Bacteria	100	ND	PASS
Total Yeast and Mold	10	ND	PASS

NOTES

 Exclusions: Sample Certification: California Code of Regulation Title 4 Division 19
Exclusions: Sample Certification: California Code of Regulation Title 4 Division 19





Hemp Quality Assurance Testing **CERTIFICATE OF ANALYSIS**

DATE ISSUED 10/19/2021

SAMPLE NAME: Hustle 1000mg

Infused, Hemp Infused

CULTIVATOR / MANUFACTURER

Business Name: License Number: Address:

DISTRIBUTOR / TESTED FOR Business Name: SVG CBD

License Number: Address: 7 Vanderbilt Irvine CA 92618

SAMPLE DETAIL

Batch Number: Sample ID: 211015L026

Date Collected: 10/15/2021 Date Received: 10/16/2021 Batch Size: Sample Size: 1.0 milliliters Unit Mass: 30 milliliters per Unit Serving Size:



Scan QR code to verify authenticity of results.

CANNABINOID ANALYSIS - SUMMARY

Total THC: Not Detected

Total CBD: 734.250 mg/unit

Total Cannabinoids: 734.250 mg/unit

Total THC/CBD is calculated using the following formulas to take into account the loss of a carboxyl group during the decarboxylation step: Total THC = \triangle 9THC + (THCa (0.877)) Total CBD = CBD + (CBDa (0.877)) Sum of Cannabinoids = Δ 9THC + THCa + CBD + CBDa + CBG + CBGa + Sum of Cannabinoids: 734.250 mg/unit THCV + THCVa + CBC + CBCa + CBDV + CBDVa + Δ8THC + CBL + CBN Total Cannabinoids = $(\Delta 9THC + 0.877*THCa) + (CBD + 0.877*CBDa) +$ (CBG+0.877*CBGa) + (THCV+0.877*THCVa) + (CBC+0.877*CBCa) + (CBDV+0.877*CBDVa) + ∆8THC + CBL + CBN

Density: 1.1187 g/mL

SAFETY ANALYSIS - SUMMARY

Pesticides: **PASS** Microbiology (PCR): PASS Residual Solvents: **PASS** Microbiology (Plating): OPASS Heavy Metals: **PASS**

For quality assurance purposes. Not a Pre-Harvest Hemp Lab Test Report. These results relate only to the sample included on this report. This report shall not be reproduced, except in full, without written approval of the laboratory

Sample Certification: Action Limits used in this report are a compilation of guidance from state regulatory agencies in all states. Action limits for required tests are either state-specific, or the lower of any conflicting state regulations based upon the panel requested.

Decision Rule: Statements of conformity (e.g. Pass/Fail) to specifications are made in this report without taking measurement uncertainty into account. Where statements of conformity are made in this report, the following decision rules are applied: PASS - Results within limits/specifications, FAIL - Results exceed limits/specifications,

References: limit of detection (LOD), limit of quantification (LOQ), not detected (ND), not tested (NT), too numerous to count >250 cfu/plate (TNTC), colony-forming unit (cfu)

oproved by: Josh Wurzer, President ate: 10/19/2021 Kelsey Cochran ate: 10/19/2021

SC Laboratories California LLC. | 100 Pioneer Street, Suite E, Santa Cruz, CA 95060 | 866-435-0709 | sclabs.com | C8-0000013-LIC | ISO/IES 17025:2017 PJLA Accreditation Number 87168 © 2021 SC Labs all rights reserved. Trademarks referenced are trademarks of either SC Labs or their respective owners. MKT0002 REV8 6/21 CoA ID: 211015L026-001 Summary Page

Hemp Quality Assurance Testing CERTIFICATE OF ANALYSIS

HUSTLE 1000MG | DATE ISSUED 10/19/2021



Tested by high-performance liquid chromatography with diode-array detection (HPLC-DAD).

Method: QSP 1157 - Analysis of Cannabinoids by HPLC-DAD

TOTAL THC: Not Detected

Total THC (∆9THC+0.877*THCa)

TOTAL CBD: 734.250 mg/unit

Total CBD (CBD+0.877*CBDa)

TOTAL CANNABINOIDS: 734.250 mg/unit

Total Cannabinoids (Total THC) + (Total CBD) + (Total CBG) + (Total THCV) + (Total CBC) + (Total CBDV) + Δ 8THC + CBL + CBN

TOTAL CBG: ND

Total CBG (CBG+0.877*CBGa)

TOTAL THCV: ND

Total THCV (THCV+0.877*THCVa)

TOTAL CBC: ND Total CBC (CBC+0.877*CBCa)

TOTAL CBDV: ND

Total CBDV (CBDV+0.877*CBDVa)

CANNABINOID TEST RESULTS - 10/17/2021

COMPOUND	LOD/LOQ (mg/mL)	MEASUREMENT mg/mL	RESULT (mg/mL)	RESULT (%)
CBD	0.080 / 0.220	±1.1724	24.475	2.1878
∆9THC	0.040 / 0.280	N/A	ND	ND
Δ8THC	0.20/0.40	N/A	ND	ND
THCa	0.020 / 0.100	N/A	ND	ND
THCV	0.040 / 0.240	N/A	ND	ND
THCVa	0.040 / 0.380	N/A	ND	ND
CBDa	0.020/0.520	N/A	ND	ND
CBDV	0.040 / 0.240	N/A	ND	ND
CBDVa	0.020/0.360	N/A	ND	ND
CBG	0.040 / 0.120	N/A	ND	ND
CBGa	0.040 / 0.140	N/A	ND	ND
CBL	0.060 / 0.200	N/A	ND	ND
CBN	0.020/0.140	N/A	ND	ND
СВС	0.060 / 0.200	N/A	ND	ND
CBCa	0.020 / 0.300	N/A	ND	ND
SUM OF CANNA	BINOIDS		24.475 mg/mL	2.1878%

Unit Mass: 30 milliliters per Unit

Δ9THC per Unit	ND
Total THC per Unit	ND
CBD per Unit	734.250 mg/unit
Total CBD per Unit	734.250 mg/unit
Sum of Cannabinoids per Unit	734.250 mg/unit
Total Cannabinoids per Unit	734.250 mg/unit

DENSITY TEST RESULT

1.1187 g/mL

Tested 10/17/2021

Method: QSP 7870 - Sample Preparation



SC Laboratories California LLC. | 100 Pioneer Street, Suite E, Santa Cruz, CA 95060 | 866-435-0709 | sclabs.com | C8-0000013-LIC | ISO/IES 17025:2017 PJLA Accreditation Number 87168 © 2021 SC Labs all rights reserved. Trademarks referenced are trademarks of either SC Labs or their respective owners. MKT0002 REV8 6/21 CoA ID: 211015L026-001 Page 2 of 5

Hemp Quality Assurance Testing CERTIFICATE OF ANALYSIS

HUSTLE 1000MG | DATE ISSUED 10/19/2021

Pesticide Analysis

Pesticide and plant growth regulator analysis utilizing high-performance liquid chromatography-mass spectrometry (HPLC-MS) or gas chromatography-mass spectrometry (GC-MS).

*GC-MS utilized where indicated.

Method: QSP 1212 - Analysis of Pesticides and Mycotoxins by LC-MS or QSP 1213 - Analysis of Pesticides by GC-MS

Exclusions¹ see last page

PESTICIDE TEST RESULTS - 10/17/2021 🔗 PASS

COMPOUND	LOD/LOQ (µg/g)	ACTION LIMIT (µg/g)	MEASUREMENT µg/g	RESULT (µg/g)	RESULT
Abamectin	0.03/0.10	0.3	N/A	ND	PASS
Azoxystrobin	0.01/0.04	40	N/A	ND	PASS
Bifenazate	0.01/0.02	5	N/A	ND	PASS
Bifenthrin	0.01/0.02	0.5	N/A	ND	PASS
Boscalid	0.02/0.06	10	N/A	ND	PASS
Chlorpyrifos	0.02/0.06	≥LOD	N/A	ND	PASS
Cypermethrin	0.1/0.3	1	N/A	ND	PASS
Etoxazole	0.010/0.028	1.5	N/A	ND	PASS
Hexythiazox	0.01/0.04	2	N/A	ND	PASS
Imidacloprid	0.01/0.04	3	N/A	ND	PASS
Malathion	0.02 / 0.05	5	N/A	ND	PASS
Myclobutanil	0.03/0.1	9	N/A	ND	PASS
Permethrin	0.03/0.09	20	N/A	ND	PASS
Piperonylbutoxide	0.003/0.009	8	N/A	ND	PASS
Propiconazole	0.01/0.03	20	N/A	ND	PASS
Spiromesifen	0.02 / 0.05	12	N/A	ND	PASS
Tebuconazole	0.02/0.07	2	N/A	ND	PASS
Trifloxystrobin	0.01/0.03	30	N/A	ND	PASS



SC Laboratories California LLC. | 100 Pioneer Street, Suite E, Santa Cruz, CA 95060 | 866-435-0709 | sclabs.com | C8-0000013-LIC | ISO/IES 17025:2017 PJLA Accreditation Number 87168 © 2021 SC Labs all rights reserved. Trademarks referenced are trademarks of either SC Labs or their respective owners. MKT0002 REV8 6/21 CoA ID: 211015L026-001 Page 3 of 5

Hemp Quality Assurance Testing CERTIFICATE OF ANALYSIS

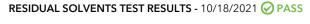
HUSTLE 1000MG | DATE ISSUED 10/19/2021



Residual Solvent analysis utilizing gas chromatography-mass spectrometry (GC-MS).

Method: QSP 1204 - Analysis of Residual Solvents by GC-MS

Exclusions² see last page



COMPOUND	LOD/LOQ (µg/g)	ACTION LIMIT (µg/g)	MEASUREMENT µg/g	RESULT (µg/g)	RESULT
Propane	10/20	5000	N/A	ND	PASS
Butane	10/50	5000	N/A	ND	PASS
Pentane	20/50	5000	N/A	ND	PASS
Hexane	2/5	290	N/A	ND	PASS
Heptane	20/60	5000	N/A	ND	PASS
Benzene	0.03/0.09	1	N/A	ND	PASS
Toluene	7/21	890	N/A	ND	PASS
Total Xylenes	50 / 160	2170	N/A	ND	PASS
Methanol	50 / 200	3000	N/A	ND	PASS
Ethanol	20/50	5000	±48.9	1287	PASS
Isopropyl Alcohol	10/40	5000	N/A	<loq< th=""><th>PASS</th></loq<>	PASS
Acetone	20/50	5000	N/A	ND	PASS
Ethyl ether	20/50	5000	N/A	ND	PASS
Ethylene Oxide	0.3/0.8	1	N/A	ND	PASS
Ethyl acetate	20/60	5000	N/A	<loq< th=""><th>PASS</th></loq<>	PASS
Chloroform	0.1/0.2	1	N/A	ND	PASS
Methylene chloride	0.3/0.9	1	N/A	ND	PASS
Trichloroethylene	0.1/0.3	1	N/A	ND	PASS
1,2-Dichloroethane	0.05 / 0.1	1	N/A	ND	PASS
Acetonitrile	2/7	410	N/A	ND	PASS

S HEAVY METALS TEST RESULTS - 10/16/2021 O PASS

COMPOUND	LOD/LOQ (µg/g)	ACTION LIMIT (µg/g)	MEASUREMENT µg/g	RESULT (µg/g)	RESULT
Arsenic	0.02/0.1	0.42	N/A	ND	PASS
Cadmium	0.02/0.05	0.27	N/A	ND	PASS
Lead	0.04 / 0.1	0.5	N/A	ND	PASS
Mercury	0.002/0.01	0.4	N/A	ND	PASS



Heavy Metals Analysis

Heavy metal analysis utilizing inductively coupled plasma-mass spectrometry (ICP-MS).

Method: QSP 1160 - Analysis of Heavy Metals by ICP-MS



SC Laboratories California LLC. | 100 Pioneer Street, Suite E, Santa Cruz, CA 95060 | 866-435-0709 | sclabs.com | C8-0000013-LIC | ISO/IES 17025:2017 PJLA Accreditation Number 87168 © 2021 SC Labs all rights reserved. Trademarks referenced are trademarks of either SC Labs or their respective owners. MKT0002 REV8 6/21 CoA ID: 211015L026-001 Page 4 of 5

Hemp Quality Assurance Testing CERTIFICATE OF ANALYSIS

HUSTLE 1000MG | DATE ISSUED 10/19/2021



Microbiology Analysis

PCR AND PLATING

Analysis conducted by polymerase chain reaction (PCR) and fluorescence detection of microbiological contaminants.

Method: QSP 1221 - Analysis of Microbiological Contaminants

MICROBIOLOGY TEST RESULTS (PCR) - 10/19/2021 🔗 PASS

COMPOUND	ACTION LIMIT (cfu/g)	RESULT (cfu/g)	RESULT
Shiga toxin-producing Escherichia coli	Not Detected in 1g	ND	PASS
Salmonella spp.	Not Detected in 1g	ND	PASS
Bile-Tolerant Gram-Negative Bacteria	100	ND	PASS
Staphylococcus aureus	Not Detected in 1g	ND	PASS

Analysis conducted by $3M^{\text{TM}}$ PetrifilmTM and plate counts of microbiological contaminants.

Method: QSP 6794 - Plating with 3M[™] Petrifilm[™]

MICROBIOLOGY TEST RESULTS (PLATING) - 10/19/2021 🔗 PASS

COMPOUND	ACTION LIMIT (cfu/g)	RESULT (cfu/g)	RESULT
Total Aerobic Bacteria	100	ND	PASS
Total Yeast and Mold	10	ND	PASS

NOTES

 Exclusions: Sample Certification: California Code of Regulation Title 4 Division 19
Exclusions: Sample Certification: California Code of Regulation Title 4 Division 19

