


NORTHERN CALIFORNIA/RENO CATALOG

WWW.KEYSTONEHARDSCAPES.COM







Just imagine the possibilities...

A backyard sanctuary to relax and recharge, a gathering space to entertain family and friends, a stunning driveway and walkways to make a great first impression... every day Keystone Hardscapes helps turn dreams like these into realities.

At Keystone Hardscapes, we are committed to providing unrivaled product selection, quality and customer service. Since the 1980s, our products have been installed in thousands of residential and commercial properties. Our innovative and versatile paving, wall and outdoor living elements continue to be favorites of homeowners, contractors, designers and developers alike.

Keystone Hardscapes is where beauty and functionality meet; where outdoor dreams come to life.

Locally made products, nationally trusted brand. No need to put off until tomorrow what we can build together today. Trust us to help transform your residential or commercial property.

www.keystonehardscapes.com



CONTENTS

GALLERY

- 6 OUTDOOR LIVING
- 12 DRIVEWAYS
- 16 POOLS

PAVER COLLECTION

PLATINUM SERIES

- 25 CAPRIANA COMBO
- 27 PANORAMA[™] DEMI & SUPRA
- 29 PLAZA STONE
- 31 VENETIAN®

STANDARD PAVERS

- 33 CITYSTONE™
- **35 HOLLAND STONE**
- 37 PLAZA STONE
- 39 PLAZA STONE CIRCLE
- 41 VENETIAN®
- 43 VERONA[™]

ALL CALLER ST.

45 VINTAGE STONE®

SPECIALTY PAVERS

47 ADA DETECTABLE WARNING PAVER 49 COPING STONE

PERMEABLE PAVERS

- 51 ECO-CITYLOCK®
- 53 ECO-PANORAMA[™] DEMI
- 55 GRASSTONE™ II

RETAINING WALL COLLECTION

STRUCTURAL WALLS

- 59 KEYSTONE COMPAC® STRAIGHT
- 61 KEYSTONE STANDARD® ROCKFACE

LANDSCAPE WALLS


- 63 HARINGTON® 3-pc
- 65 HARINGTON® FREESTANDING 3-pc
- 67 LEGACY STONE®
- 69 RUMBLED WALL™
- 71 RUMBLESTONE® COLLECTION
- 73 STONEGATE®
- 75 WALL CAPS

FIRE PIT & FIREPLACE KITS

- 78 ROUND FIRE PIT KITS
- 79 SQUARE FIRE PIT KIT
- 80 FIREPLACE KIT
- 81 OUTDOOR LIVING DESIGNS



ANORAMA™ DEMI & SUPRA / HARINGTON® FREESTANDING 3-PC

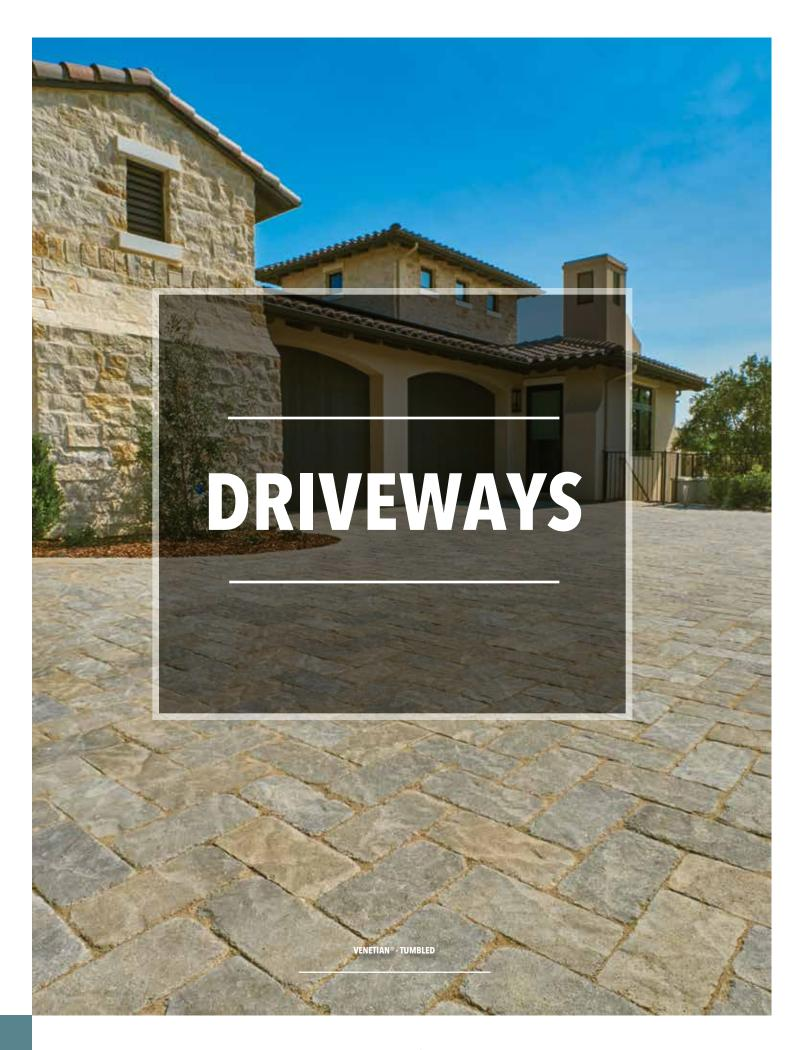









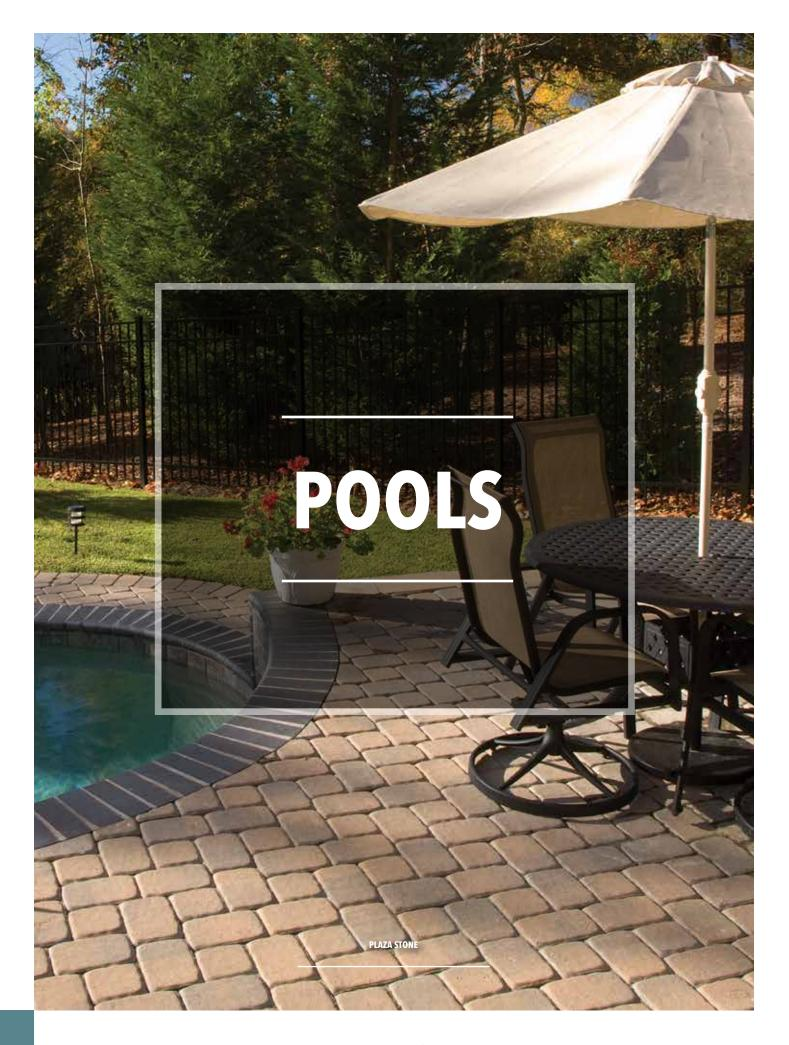



























STANDARD Traditional machinemolded finish with beveled edges.



TUMBLED Tumbled finish reminiscent of Old World European charm.



PLATINUM SERIES Smooth finish with a fine gradient texture allows for a brighter color presentation and color endurance.

FINISHES AVAILABLE:

CONTENTS

PAVER COLLECTION

PLATINUM SERIES

- **CAPRIANA COMBO** 25
- PANORAMA[™] DEMI & SUPRA 27
- 29 PLAZA STONE
- **31 VENETIAN®**

STANDARD PAVERS

CITYSTONE™ 33

218 40

- **HOLLAND STONE** 35
- 37PLAZA STONE39PLAZA STONE CIRCLE
- 41 VENETIAN®
- 43 VERONA[™]
 - 45 VINTAGE STONE®

SPECIALTY PAVERS

- 47 ADA DETECTABLE WARNING PAVER
- 49 COPING STONE

PERMEABLE PAVERS

- 51 ECO-CITYLOCK®
- ECO-PANORAMA[™] DEMI 53
- GRASSTONE[™] II 55

PAVER COLLECTION



CAPRIANA - Platinum

From expansive courtyards to intimate patios, Capriana brings grand scale and elegance to hardscape designs. This trio of large-format square and rectangular pavers is now available as part of the new Platinum Series, which elevates endurance, finish and color to the highest level.



AVAILABLE COLORS

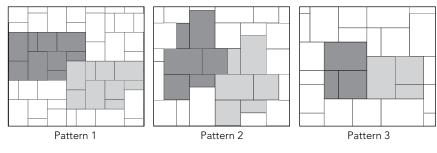




Platinum Series

Tahoe Blend Platinum Series

INSTALLATION PATTERNS




SPECIFICATIONS

		HEIGHT	DIMENSIONS	WEIGHT	STONES/PALLET	PALLET WT.	SQ.FT./PALLET	PRODUCT NO.
σ	7x14	51mm	7"W x 14"L x 2"H	15.9 lbs	24			
undle	14x14	51mm	14"W x 14"L x 2"H	31.8 lbs	24	2,285 lbs	98	#670F
B	14x21	51mm	14"W x 21"L x 2"H	47.6 lbs	24			



PANORAMATM - Platinum

Let this six-piece Panorama Series bring your next hardscape design to life with sophistication and style. Panorama Demi & Supra can also be installed as stand-alone three-piece paving systems. As part of the new Platinum Series, these pavers deliver superior surface texture, color appearance and color endurance.



AVAILABLE COLORS

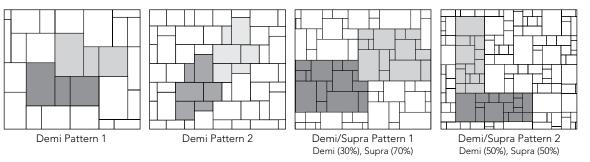




Abbronza Blend **Platinum Series**

Platinum Series

INSTALLATION PATTERNS



SPECIFICATIONS

DEMI

		HEIGHT	DIMENSIONS	WEIGHT	STONES/PALLET	PALLET WT.	STONES/SQ.FT.	SQ.FT./PALLET	PRODUCT NO.
q	4x8	60mm	4"W x 8"L x 2%"H	6 lbs	80	2,884 lbs	2.33	103	#367F
undle	8x8	60mm	8"W x 8"L x 2%"H	12 lbs	80				
B	8x12	60mm	8"W x 12"L x 2¾"H	18 lbs	80				

	SUPRA (Recommended for Non-vehicular Applications)									
		HEIGHT	DIMENSIONS	WEIGHT	STONES/PALLET	PALLET WT.	STONES/SQ.FT.	SQ.FT./PALLET	PRODUCT NO.	
q	8x16	60mm	8"W x 16"L x 2%"H	24 lbs	20	2,884 lbs	0.58	103	#368F	
undle	16x16	60mm	16"W x 16"L x 2%"H	48 lbs	20					
Ē	16x24	60mm	16"W x 24"L x 2¾"H	72 lbs	20					

Colors printed here are as true a match as the printing process will allow. For best matching results, please refer to actual samples.

PLATINUM SERIES



PLAZA STONE - Platinum

Plaza Stone is a timeless combination of rectangular and square paving stones with an impressionistic embossed surface profile. Now available in the new Platinum Series, Plaza Stone offers an opportunity to maximize color and the aesthetic potential of your next project.







#606F Rectangle

AVAILABLE COLORS

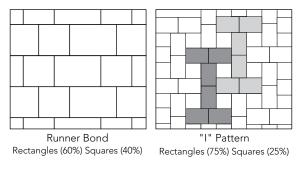


Abbronza Blend **Platinum Series**



Platinum Series

INSTALLATION PATTERNS




SPECIFICATIONS

	HEIGHT	DIMENSIONS	WEIGHT	STONES/PALLET	PALLET WT.	STONES/SQ.FT.	SQ.FT./PALLET	PRODUCT NO.
Square	60mm	5 ⁷ ⁄16"W x 5 ⁷ ⁄16"L x 2¾"H	6 lbs	480	2,800 lbs	4.8	100	#646F
Rectangle	60mm	5 ⁷ ⁄16"W x 8 ³ ⁄16"L x 2¾"H	8.9 lbs	300	2,660 lbs	3.2	95	#606F



VENETIAN®- Platinum

A uniquely attractive cleft surface recalls the texture of flagstone and sets Venetian apart from ordinary pavers. Now available as part of the Platinum Series, these pavers provide the designer the ability to embrace higher density colors and create more visually impactful impressions.





#270F - 12x12

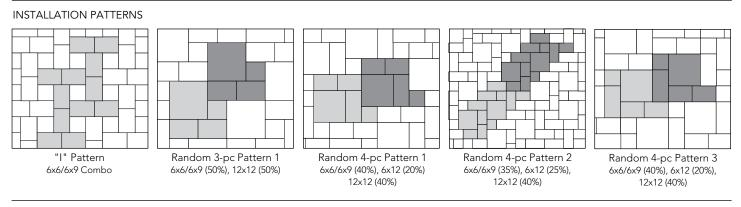
AVAILABLE COLORS



Abbronza Blend Platinum Series




Platinum Series



SPECIFICATIONS

		HEIGHT	DIMENSIONS	WEIGHT	STONES/PALLET	PALLET WT.	STONES/SQ.FT.	SQ.FT./PALLET	PRODUCT NO.
dled	6x6	60mm	57%"W x 57%"L x 2%"H	6.7 lbs	300	2,660 lbs	4.2	95	#267F
Bun	6x9	60mm	57%"W x 87%"L x 2%"H	10.0 lbs			2.8		
	6x12	60mm	578"W x 11 ¹³ ⁄16"L x 23%"H	13.4 lbs	200	2,680 lbs	2.1	96	#269F
	12x12	60mm	11 ¹³ ⁄16"W x 11 ¹³ ⁄16"L x 23⁄8"H	26.9 lbs	120	3,228 lbs	1	120	#270F



CITYSTONETM

CityStone can be used alone or in combination modules of symmetrical squares and rectangular shapes to create extraordinary paver patterns and endless designs. CityStone pavers can be combined with a number of paving products to create an exceptional project all your own.



AVAILABLE COLORS











Charcoal*

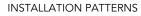
Chicago Blend

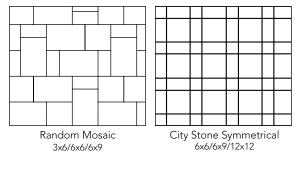
Sandstone Blend

Sierra Blend

* Charcoal available for 6x9 unit only.

Truckee Blend





SPECIFICATIONS

		HEIGHT	DIMENSIONS	WEIGHT	STONES/PALLET	PALLET WT.	STONES/SQ.FT.	SQ.FT./PALLET	PRODUCT NO.
dled	3x6	60mm	278"W x 5 ¹³ ⁄16"L x 23⁄8"H	3.5 lbs	240	2,968 lbs	8.6	106	#296
Bun	6x6	60mm	5 ¹³ ⁄16"W x 5 ¹³ ⁄16"L x 23⁄8"H	6.7 lbs	320	2,908 IDS	4.2		
	6x9	60mm	5 ¹³ ⁄16"W x 8¾"L x 2¾"H	10.1 lbs	250	2,520 lbs	2.8	90	#297
	12x12	60mm	11 ¹³ ⁄16"W x 11 ¹³ ⁄16"L x 2¾"H	27 lbs	120	3,240 lbs	1	120	#277



HOLLAND STONE

With the renowned durability of interlocking pavers, Holland Stone offers the Old World charm of a simple paver shape. The rectangular shape of Holland Stone can be installed in a number of fascinating patterns to produce simple or intricate designs. Mix these patterns with any of the available standard colors or combination of colors to maximize almost unlimited design potential.



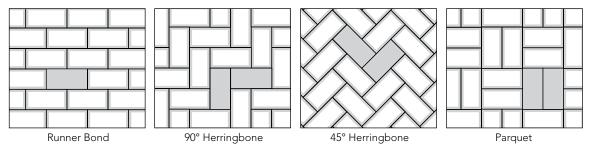
AVAILABLE COLORS







INSTALLATION PATTERNS



SPECIFICATIONS

	HEIGHT	DIMENSIONS	WEIGHT	STONES/PALLET	PALLET WT.	STONES/SQ.FT.	SQ.FT./PALLET	PRODUCT NO.
Holland Stone	60mm	378"W x 7 ¹³ ⁄16"L x 2%"H	6 lbs	480	2,884 lbs	4.66	103	#217

Colors printed here are as true a match as the printing process will allow. For best matching results, please refer to actual samples.

STANDARD PAVERS



PLAZA STONE

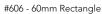
Plaza Stone creates a gentle and warm effect by combining soft curved edges with rectangular and square stones. Large-scale patterns create interest and drama for commercial landscaping, while the stone's texture and pattern harmonize with surrounding buildings and site furnishings.














#642 - 45mm Square*

#612 - 45mm Rectangle*

#646 - 60mm Square

#649 - 60mm Giant

*The 45mm pavers are available in Charcoal/Tan Blend and Sierra Blend only.

AVAILABLE COLORS





Charcoal/Tan Blend



Chicago Blend





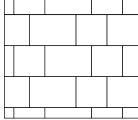
Sandstone Blend

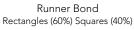
Sierra Blend

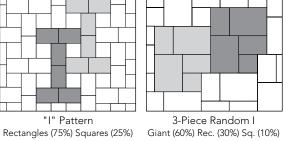


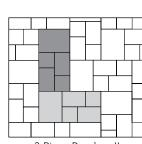
Truckee Blend

INSTALLATION PATTERNS









3-Piece Random II Giant (38%) Rec. (38%) Sq. (24%) Note: Patterns should not be used with different height units.

SPECIFICATIONS

	HEIGHT	DIMENSIONS	WEIGHT	STONES/PALLET	PALLET WT.	STONES/SQ.FT.	SQ.FT./PALLET	PRODUCT NO.
Square	45mm	5 ⁷ ⁄16"W x 5 ⁷ ⁄16"L x 1¾"H	4.4 lbs	672	2,940 lbs	4.8	140	#642
Rectangle	45mm	5 ⁷ ⁄16"W x 8 ³ ⁄16"L x 1¾"H	6.5 lbs	420	2,783 lbs	3.2	133	#612
Square	60mm	5 ⁷ ⁄16"W x 5 ⁷ ⁄16"L x 2¾"H	6 lbs	480	2,800 lbs	4.8	100	#646
Rectangle	60mm	5 ⁷ ⁄16"W x 8 ³ ⁄16"L x 2¾"H	8.9 lbs	300	2,660 lbs	3.2	95	#606
Giant	60mm	8 ³ ⁄16"W x 10 ¹⁵ ⁄16"L x 2¾"H	17.4 lbs	160	2,828 lbs	1.6	101	#649

Colors printed here are as true a match as the printing process will allow. For best matching results, please refer to actual samples.

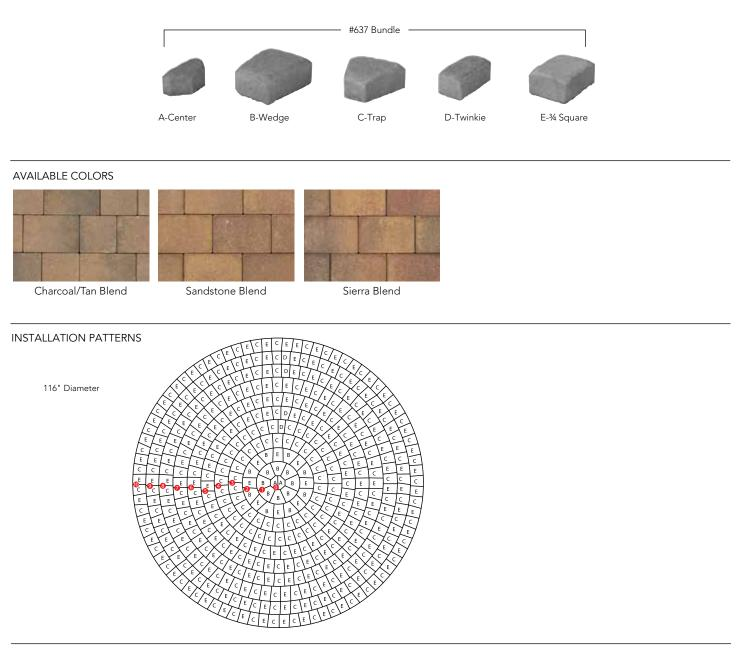
STANDARD PAVERS

**Charcoal color available for 60mm Rectangles only.



PLAZA STONE Circle

Dramatic circular patterns are easy to achieve with the multi-shape Plaza Stone Circle. The circle pack comes with several pieces including a center paver, large circle wedge, small circle wedge, small rectangle, and large rectangle. Combine the Plaza Stone Circle with any other Plaza Stone paver to extend the visual impact and appeal of your project.



SPECIFICATIONS

		HEIGHT	DIMENSIONS	WEIGHT	STONES/PALLET	PALLET WT.	STONES/SQ.FT.	SQ.FT./PALLET	PRODUCT NO.
	Center - A	60mm	2 ¹¹ ⁄16"W x 5½"L x 2¾"H	2.3 lbs	10				
g	Wedge - B	60mm	6 ¹ ⁄16"W x 5½"L x 2%"H	6.5 lbs	20				
Bundle	Trap - C	60mm	4%16"W x 5½"L x 2%"H	4.8 lbs	280	2,352 lbs	6.7	84	#637
B	Twinkie - D	60mm	2 ¹¹ /16"W x 5 ¹ /2"L x 2 ³ /8"H	2.8 lbs	10				
	³ ⁄ ₄ Square - E	60mm	41⁄8"W x 51⁄2"L x 23⁄8"H	4.3 lbs	220				


Colors printed here are as true a match as the printing process will allow. For best matching results, please refer to actual samples.

STANDARD PAVERS



VENETIAN[®]

The larger scale of Venetian pavers lends itself to both stately residential settings and more expansive commercial applications. Its unique texture allows for a dynamic interaction with sunlight and evokes the timeless beauty of flagstone.







#270 - 12x12

*6x12 unit not available in Truckee Blend.

AVAILABLE COLORS









Charcoal/Tan Blend

Sandstone Blend

Sierra Blend

INSTALLATION PATTERNS "I" Pattern Random 3-pc Pattern 1 Random 4-pc Pattern 1 Random 4-pc Pattern 2 Random 4-pc Pattern 3 6x6/6x9 Combo 6x6/6x9 (50%), 12x12 (50%) 6x6/6x9 (40%), 6x12 (20%) 6x6/6x9 (35%), 6x12 (25%), 6x6/6x9 (40%), 6x12 (20%), 12x12 (40%) 12x12 (40%) 12x12 (40%)

SPECIFICATIONS

		HEIGHT	DIMENSIONS	WEIGHT	STONES/PALLET	PALLET WT.	STONES/SQ.FT.	SQ.FT./PALLET	PRODUCT NO.
dled	6x6	60mm 57%"W x 57%"L x 23%"I		6.7 lbs	300	2,660 lbs	4.2	95	#067
Bun	6x9	60mm	578"W x 878"L x 2%"H	10.0 lbs	300	2,000 105	2.8	95	#267
	6x12	60mm	578"W x 11 ¹³ ⁄16"L x 2%"H	13.4 lbs	200	2,680 lbs	2.1	96	#269
	12x12	60mm	11 ¹³ ⁄16"W x 11 ¹³ ⁄16"L x 23⁄8"H	26.9 lbs	120	3,228 lbs	1	120	#270



VERONATM

The Verona series of pavers, planks, and slabs creates a clean and urbane look through minimalist detailing – surfaces are smooth and planar, edges are microchamfered, and joints are tight. Creating a smooth and nearly textureless pavement to draw attention to color patterns, monochromatic blends, and monolithic fields, Verona brings a sense of refinement when installed as single shapes or repeating patterns.



#330 - 3x18



#326 - 6x18

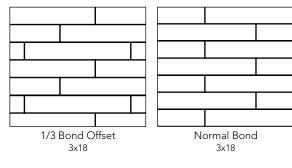


#333 - 9x18



#336 - 18×18

INSTALLATION PATTERNS



SPECIAL ORDER ONLY. MINIMUM RUN QUANTITIES APPLY.

SPECIFICATIONS

	HEIGHT	DIMENSIONS	WEIGHT	STONES/PALLET	PALLET WT.	SQ.FT./PALLET	PRODUCT NO.
3x18	80mm	3"W x 18"L x 31⁄8"H	14 lbs	144	2,016 lbs	55	#330
6x18	80mm	6"W x 18"L x 3⅓"H	28 lbs	80	2,232 lbs	60	#326
9x18	80mm	9"W x 18"L x 31⁄8"H	42 lbs	48	2,016 lbs	55	#333
18x18	80mm	18"W x 18"L x 31⁄8"H	84 lbs	32	2,688 lbs	72	#336



VINTAGE STONE®

The Vintage Stone product line delivers scale, color, and modular design options for a unique pavement expression. The truly random pattern of Vintage Stone creates an infinite number of impression possibilities, making it one of the most popular design elements for pavements today. Vintage Stone is available in tumbled antiqued texture. Add the Giant Vintage Stone to open up a larger scale for more elegant designs.



AVAILABLE COLORS







Charcoal*

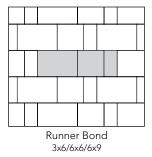
Sandstone Blend

Sierra Blend

* Charcoal available for 6x9 unit only.

Truckee Blend

INSTALLATION PATTERNS



SPECIFICATIONS

		HEIGHT	DIMENSIONS	WEIGHT	STONES/PALLET	PALLET WT.	STONES/SQ.FT.	SQ.FT./PALLET	PRODUCT NO.
dled	3x6	3x6 60mm 27%"W x 5 ¹³ /16"L x 2%"		3.5 lbs	240	0.069 lbs	8.6	100	#201
Bun	6x6	60mm	5 ¹³ ⁄16"W x 5 ¹³ ⁄16"L x 23⁄8"H	6.7 lbs	320	2,968 lbs	4.2	106	#291
	6x9	60mm	5 ¹³ ⁄16"W x 8¾"L x 2¾"H	10.1 lbs	250	2,520 lbs	2.8	90	#292
	12x12	60mm	11 ¹³ ⁄16"W x 11 ¹³ ⁄16"L x 2¾"H	28 lbs	120	3,360 lbs	1	120	#273



ADA Detectable Warning Paver

The ADA Detectable Warning Paver is an additional guidance provision for wheelchair and pedestrian access to streets, sidewalks and other components of the public right of way. This product will help ensure local jurisdictions and other entities that their facilities are accessible to people with physical or sensory disabilities. The ADA Detectable Warning Paver provides visual as well as textural contrast to conventional publicly utilized pavements.



AVAILABLE COLORS



Charcoal

River Red

INSTALLATION PATTERNS

0 0 0 0 0 0 0 0 0 0 0 0 0 0 0 0 0 0 0 0		
		0 0 0 0 0 0 0 0 0 0 0 0 0 0 0 0 0 0 0 0
	00000000000000000	0 0 0 0 0 0 0 0 0 0 0 0 0 0 0
	000000000000000000	000000000000000000000000000000000000000
0 0 0 0 0 0 0 0 0 0 0 0 0 0 0 0 0 0 0 0		
		000 0000 0000 000
		0 0 0 0 0 0 0 0 0 0 0 0 0 0
0 0 0 0 0 0 0 0 0 0 0 0 0 0 0 0 0 0 0 0		0 0 0 0 0 0 0 0 0 0 0 0 0 0
0 0 0 0 0 0 0 0 0 0 0 0 0 0 0 0 0 0 0 0		
0 0000 00 00 0000 0		
		000 0000 0000 0000
		0 0 0 0 0 0 0 0 0 0 0 0 0 0
0 0 0 0 0 0 0 0 0 0 0 0 0 0 0 0 0 0 0 0	000000000000000000000000000000000000000	
000 00 00 000 00 00		
0 0 0 0 0 0 0 0 0 0 0 0 0 0 0 0 0 0 0 0		


Herringbone

Parquet

Runner Bond


SPECIFICATIONS

	HEIGHT	DIMENSIONS	WEIGHT	STONES/PALLET	PALLET WT.	STONES/SQ.FT.	SQ.FT./PALLET	PRODUCT NO.
ADA Paver	60mm	37/8"W x 7 ¹³ ⁄16"L x 23⁄8"H	6 lbs	480	2,823 lbs	4.66	103	#200




Colors printed here are as true a match as the printing process will allow. For best matching results, please refer to actual samples.

SPECIALTY PAVERS



COPING STONE

Coping Stone pavers are the perfect solution for stair treads, pool edging or to provide a soft rounded edge on a garden wall.



AVAILABLE COLORS

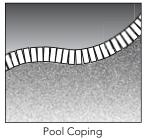


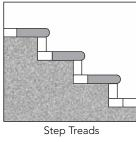


Charcoal

Sierra Blend

INSTALLATION PATTERNS





SPECIFICATIONS

	HEIGHT	DIMENSIONS	WEIGHT	STONES/PALLET	PALLET WT.	PRODUCT NO.
Coping Stone	60mm	3½"W x 9"L x 2%"H	4.6 lbs	300	1,440 lbs	#301

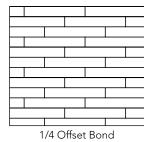


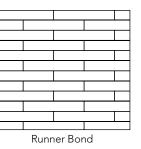
ECO-CITYLOCK®

Eco-CityLock series is an innovative and unique narrow modular permeable paver system that parallels today's trend of architectural alignment and visual direction. In addition to the contemporary aesthetics, the product also delivers a sustainable, permeable pavement surface. The structural interlocking spacer bars contribute resistance for premium vertical, horizontal and rotational interlock of the neighboring units. Versatility of construction affords installation patterns that can be installed in 4" stagger bond offsets or a variety of herringbone configurations. The arrangement of design intent and environmental balance makes a creative solution for adding aesthetics to site work stormwater management solutions.



INSTALLATION PATTERNS





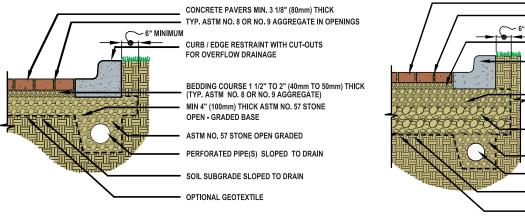


SPECIAL ORDER ONLY. MINIMUM RUN QUANTITIES APPLY.

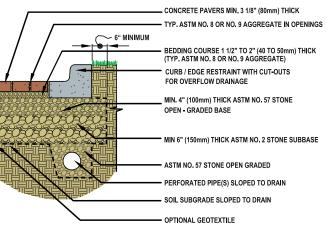
SPECIFICATIONS

		HEIGHT	DIMENSIONS	WEIGHT	STONES/PALLET	PALLET WT.	SQ.FT./PALLET	PRODUCT NO.
	4x16	102mm	4"W x 16"L x 4"H	21.2 lbs	168	3,360 lbs	75	#312
	4x12	102mm	4"W x 12"L x 4"H	16 lbs	224	3,584 lbs	75	#313
	4x8	60mm	4"W x 8"L x 2%"H	6 lbs	480	2,880 lbs	107	#314
	5x10	80mm	5"W x 10"L x 31⁄8"H	13 lbs	280	3,612 lbs	97	#315
dled	L-10	80mm	5"W x 10"L x 31⁄8"H		16	3,620 lbs	97	#316
Bun	L-10	80mm	10"W x 10"L x 31⁄8"H		176	3,020 105	97	#310

PERMEABLE PAVERS TREATMENT



PERMEABLE PAVERS TREATMENT AND DETENTION




Colors printed here are as true a match as the printing process will allow. For best matching results, please refer to actual samples.

PERMEABLE PAVERS



ECO-PANORAMA[™] Demi

The Eco-Panorama series features rectilinear shapes, riven surfaces, and rounded edges which recall the timeless appeal of weathered cut flagstone. These permeable pavers perform as structural pavement and reduce or eliminate stormwater detention. These pavers provide 100% pervious surfaces that infiltrate, filter, and decrease stormwater runoff rates and pollutant loads.



SPECIFICATIONS

		HEIGHT	DIMENSIONS	WEIGHT	STONES/PALLET	PALLET WT.	SQ.FT./PALLET	PRODUCT NO.
g	4x8	80mm	4"W x 8"L x 31⁄8"H	8 lbs	64			
alpur	8x8	80mm	8"W x 8"L x 31⁄8"H	16 lbs	64	3,074 lbs	86	#366
ā	8x12	80mm	8"W x 12"L x 31⁄8"H	20 lbs	64			

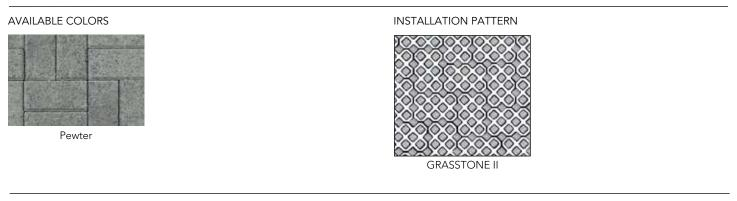
SPECIAL ORDER ONLY. MINIMUM RUN QUANTITIES APPLY.



GRASSTONE[™] II

Grasstone II is a versatile surface stabilization product used for both sloped and horizontal applications. The Grasstone II grid paver provides a sustainable solution to surface erosion, allowing infiltration of water and the ability to establish vegetation. Grasstone II reinforces grass areas by providing a concrete matrix support combined with topsoil and vegetative cover. This system can provide substantial pavement strength to minimize rutting and create a suitable platform for intermittent vehicular use. Grasstone II has been used extensively for vegetated fire lane pavements when designed and constructed according to conventional pavement design.





SPECIFICATIONS

	HEIGHT	NOMINAL DIMENSIONS	WEIGHT	WEIGHT STONES/PALLET		SQ.FT./STONE	SQ.FT./PALLET	PRODUCT NO.
Grasstone II	80mm	235⁄8"W x 153⁄4"L x 31⁄8"H	56 lbs	32	1,920 lbs	2.6	84	#189



CONTENTS


RETAINING WALL COLLECTION

STRUCTURAL WALLS

- 59 KEYSTONE COMPAC® STRAIGHT
- 61 KEYSTONE STANDARD® ROCKFACE

LANDSCAPE WALLS

- 63 HARINGTON® 3-PC
- 65 HARINGTON® FREESTANDING 3-PC
- 67 LEGACY STONE®
- 69 RUMBLED WALL™
- 71 RUMBLESTONE® COLLECTION
- 73 STONEGATE®
- 75 WALL CAPS



KEYSTONE COMPAC® - Straight

A specifier's favorite, Keystone Compac III features unrivaled aesthetic options, cost saving versatility and proven wall performance. Installer's prefer the Compac's lighter weight and shorter tail design which make it easy to handle. Trusted by architects, engineers and contractors worldwide, the Keystone Compac unit utilizes the proven Keystone pin connection system.







8" Straight Corner



2 Connection pins required per unit. Pins allow for nearvertical or battered setback construction options.

AVAILABLE COLORS





Pewter

Tan

SPECIFICATIONS

	HEIGHT	WIDTH	DEPTH	WEIGHT	UNITS/PALLET	PALLET WT.	FACE FT./PALLET	BATTER	PRODUCT NO.
Straight	8"	18"	12"	77 lbs	45	3,465 lbs	45	<1° (front pin) 8° (back pin)	#110170N
8" Straight Corner	8"	18"	9"	104 lbs	20	4,333 lbs	20 (face feet)	n/a	#110865



KEYSTONE STANDARD® - RockFace

The structural unit that set the original bar has raised it. The Keystone Standard III unit design combines with sound engineering to create a commercial retaining wall solution that provides unrivaled structural stability and efficiencies. From backyard landscaping to large, load-bearing reinforced structures, the Keystone Standard unit's colors and design possibilities make it a favorite of architects, engineers and contractors worldwide.



RockFace



8" Straight Corner



2 Connection pins required per unit. Pins allow for nearvertical or battered setback construction options.

AVAILABLE COLORS





Pewter

Tan


SPECIFICATIONS

	HEIGHT	WIDTH	DEPTH	WEIGHT	UNITS/PALLET	PALLET WT.	FACE FT./PALLET	BATTER	PRODUCT NO.
RockFace	8"	18"	21"	95 lbs	24	2,345 lbs	24	<1° (front pin) 8° (back pin)	#110174
8" Straight Corner	8"	18"	9"	104 lbs	20	4,333 lbs	20 (face feet)	n/a	#110865



HARINGTON[®] 3-pc

The Harington 3-pc retaining wall system evokes the texture and look of natural stone, making a striking architectural statement. The hand-hewn facing creates a stone-like appearance while the rear lip eliminates setback and alignment issues to speed construction. Available in blended earth tone colors, these retaining wall units are a reliable, easy-to-install alternative to natural stone walls.



AVAILABLE COLORS









Charcoal/Tan Blend

Sandstone Blend

Sierra Blend

Truckee Blend*

*Truckee Blend color not available for the 6" Straight Corner.


SPECIFICATIONS

		HEIGHT	WIDTH	DEPTH	WEIGHT	UNITS/PALLET	PALLET WT.	FACE FT./PALLET	BATTER	PRODUCT NO.
q	Small	6"	6"	12"	28 lbs	20				
undle	Medium	6"	12"	12"	51 lbs	20	3,140 lbs	30	10.6°	#876
ā	Large	6"	18"	12"	78 lbs	20				
6	" Straight Corner	6"	18"	9"	78 lbs	40	3,120 lbs	45	n/a	#110894



HARINGTON® FREESTANDING 3-pc

The Harington Freestanding 3-pc wall is crafted with earthen colors and rough-hewn texture making it a top choice for retaining walls. The units are available in three different sizes, giving wall appearance a more random natural look. Create curved or straight freestanding walls in addition to columns, outdoor kitchens and fire features with this versatile system.



AVAILABLE COLORS









Sierra Blend

Truckee Blend*

*Truckee Blend color not available for the 6" Straight Corner.

SPECIFICATIONS

		HEIGHT	WIDTH	DEPTH	WEIGHT	UNITS/PALLET	PALLET WT.	FACE FT./PALLET	PRODUCT NO.
p	Small	6"	6"/4"	9"	20 lbs	20		28	#889
undle	Medium	6"	12"/10"	9"	45 lbs	20	2,160 lbs		
В	Large	6"	18"/16"	9"	70 lbs	20			
	6" Straight Corner	6"	18"	9"	78 lbs	40	3,120 lbs	45	#110894



LEGACY STONE[®]

Enhance the beauty of your landscape with Keystone's Legacy Stone wall system. Legacy Stone's 6-inch height makes it a favorite of homeowners and contractors alike. The Legacy Stone system allows for a wide range of design possibilities and is ideal for small to medium gravity walls up to 3-feet in height, tiered walls, planters, tree rings, and garden borders.



Tri-plane



RockFace

AVAILABLE COLORS - Tri-plane









Pewter





Buff

Charcoal/Tan Blend



Sandstone Blend

Sierra Blend

AVAILABLE COLORS - RockFace



Charcoal/Tan Blend

Sandstone Blend



Truckee Blend

SPECIFICATIONS

	HEIGHT	WIDTH	DEPTH	WEIGHT	UNITS/PALLET	PALLET WEIGHT	FACE FT./PALLET	BATTER	PRODUCT NO.
Tri-plane	6"	16"	10"	52 lbs	60	3,204 lbs	39	10.6°	#837
RockFace	6"	16.8"	10"	57 lbs	60	3,420 lbs	42	10.6°	#838

Sierra Blend



$\mathbf{RUMBLED}\,\mathbf{WALL}^{\scriptscriptstyle{\mathsf{M}}}$

Rumbled Wall provides rustic building blocks for do-it-yourself hardscape projects. Its weathered appearance offers a natural look and feel, adding texture and depth to raised planting beds, fire pits, columns, and seatwalls.



AVAILABLE COLORS









Charcoal/Tan Blend

Sandstone Blend

Sierra Blend

Truckee Blend

SPECIFICATIONS

	HEIGHT	WIDTH	DEPTH	WEIGHT	UNITS/PALLET	PALLET WT.	UNIT/SQ.FT.	PRODUCT NO.
Rumbled Wall	4"	16"	8"	41 lbs	70	2,870 lbs	2.23	#519



RUMBLESTONE® COLLECTION

Reminiscent of our fondest childhood toys, the innovative RumbleStone collection provides a set of rustic building blocks for your outdoor hardscape projects. Whether your project is simple or complex, large or small, RumbleStone's possibilities for creative expression are as limitless as your inner child's imagination. The seven tumbled RumbleStone sizes can be assembled in an endless variety of configurations and orientations. In addition to simple running bond patterns, the stones can be easily stacked with insets, moved forward and backward, horizontally and vertically, for more aesthetically pleasing visual relief and texture. What will you create?













Square Paver

Rectangle Paver

Medium Mini Paver

Large

Trapezoid

Edger

AVAILABLE COLORS



Sierra Blend


SPECIFICATIONS

	HEIGHT	WIDTH	LENGTH	WEIGHT	STONES/PALLET	PALLET WT.	PRODUCT NO.
Square Paver	1¾"	7"	7"	3.37 lbs	576	1,944 lbs	#911
Rectangle Paver	1¾"	7"	10"	13.5 lbs	144	1,944 lbs	#909
Mini Paver	1¾"	31⁄2"	7"	3.37 lbs	576	1,944 lbs	#913
Medium	31⁄2"	7"	7"	13.5 lbs	144	1,944 lbs	#917
Large	31⁄2"	7"	10½"	20.25 lbs	96	1,944 lbs	#919
Trapezoid	31⁄2"	7"	6½ / 10¼"	16.15 lbs	120	1,938 lbs	#923
Edger	5¼"	31⁄2"	10½"	13.5 lbs	144	1,976 lbs	#955



STONEGATE[®]

Reminiscent of the walls found scattered throughout the European countryside, Keystone's Stonegate features a smooth, weathered stone appearance. Both a backyard and structural solution; Stonegate's refined look combines with unsurpassed design versatility to make it the product of choice for outdoor living projects, freestanding and retaining walls*.



*Retaining walls higher than 3' can be reached with proper engineering and the use of geosynthetic reinforcement.

AVAILABLE COLORS









Charcoal/Tan

Sandstone Blend

Sierra Blend

Truckee Blend

SPECIFICATIONS

		HEIGHT	WIDTH	DEPTH	WEIGHT	UNITS/PALLET	PALLET WT.	FACE FT./PALLET	BATTER	PRODUCT NO.
g	Small	6"	6"/4"	10"	22 lbs	20			0°	
undle	Medium	6"	12"/10"	10"	49 lbs	20	2,695 lbs	26 (approx)	(middle pin) 9.5°	#110176
Bu	Large	6"	16"/14"	10"	63 lbs	20			(outside pin)	
	Сар	3"	12"/10"	11"	27 lbs	120	3,240 lbs	110 L.F.	n/a	#110177

Colors printed here are as true a match as the printing process will allow. For best matching results, please refer to actual samples.



WALL CAPS

Add the perfect finishing touch of architectural detail with wall caps. The smaller scale of the caps combine with the larger scale wall unit to give the completed installation a distinctive and unique appearance.



3" Trapezoid Cap



3" Rectangle Cap



4" Rectangle Cap

AVAILABLE COLORS - 3" Trapezoid Cap









Sandstone Blend





Sierra Blend

Truckee Blend

AVAILABLE COLORS - 3" Rectangle Cap



L

Sandstone Blend



Sierra Blend



Truckee Blend

AVAILABLE COLORS - 4" Rectangle Cap



Pewter



Tan

SPECIFICATIONS

	HEIGHT	WIDTH	DEPTH	WEIGHT	UNITS/PALLET	PALLET WT.	LINEAR FT./PALLET	PRODUCT NO.
3" Trapezoid Cap	3"	18"/12"	11"	40 lbs	72	2,880 lbs	90	#817
3" Rectangle Cap	3"	18"	131⁄2"	58 lbs	48	2,784 lbs	72	#110819
4" Rectangle Cap	4"	18"	131⁄2"	77 lbs	48	3,696 lbs	72	#831

Colors printed here are as true a match as the printing process will allow. For best matching results, please refer to actual samples.



CONTENTS

FIRE PIT & FIREPLACE KITS

78 ROUND FIRE PIT KITS79 SQUARE FIRE PIT KIT80 FIREPLACE KIT

FIRE PIT KITS

Nothing compares with the simple, timeless appeal of a fire pit, whether it's a gathering place for family and friends or a calming outdoor haven at the end of a hectic day. A Fire Pit Kit will be a great weekend project that will bring the best of memories to you and your family.

AVAILABLE COLORS









Truckee Blend

Round Fire Pit Kit HARINGTON[®] Small - 2 courses

SPECIFICATIONS

PRODUCT	NOMINAL DIMENSIONS	PIECES PER PROJECT	PRODUCT NO.	
Round Fire Pit Kit 2 courses	43" Outside Diameter x 25" Inside Diameter	44 pcs. of Harington small units, 12 pcs. of precut cap units	#412	

Round Fire Pit Kit HARINGTON[®] Small - 3 courses

SPECIFICATIONS



Round insert sold separately - #417.ANX-FRO825

Colors printed here are as true a match as the printing process will allow. For best matching results, please refer to actual samples.

WARNING: Combustion byproducts produced when using this product include carbon monoxide, a chemical known to the State of California to cause birth defects or other reproductive harm.





Square Fire Pit Kit

SPECIFICATIONS

PRODUCT	NOMINAL DIMENSIONS	PIECES PER PROJECT	PRODUCT NO.	
Rumbled Wall Square Fire Pit Kit	40" Outside Diameter x 24" Inside Diameter	(1) BBQ Insert, 32 pcs. Rumbled Wall Rectangles	#496-SPT	

Colors printed here are as true a match as the printing process will allow. For best matching results, please refer to actual samples.

WARNING: Combustion byproducts produced when using this product include carbon monoxide, a chemical known to the State of California to cause birth defects or other reproductive harm.

FIREPLACE KIT

Our Rumbled Wall Fireplace Kit includes everything you'll need to create a bold addition to any outdoor entertainment area.



AVAILABLE COLORS





Sandstone Blend





Truckee Blend

SPECIFICATIONS

PRODUCT	NOMINAL DIMENSIONS	PIECES PER PROJECT	PRODUCT NO.
Rumbled Wall Fireplace Kit (wood, propane, or natural gas)	40"W x 72"H	 (1) 36" Stainless Steel Fireplace Insert, (1) 48" Stainless Steel Fireplace Stack, (1) Black Chimney Cap, (2) 56" Galvanized Steel (2" x 2%") Angle Iron, 231 - Rumbled Wall Rectangles, 56 - Rumbled Wall Squares, 23 - Rectangle 18" Caps, and 21 Tubes (10.15 oz.) of Concrete Adhesive 	#496.FP

Colors printed here are as true a match as the printing process will allow. For best matching results, please refer to actual samples.

WARNING: Combustion byproducts produced when using this product include carbon monoxide, a chemical known to the State of California to cause birth defects or other reproductive harm.

OUTDOOR LIVING DESIGNS

Visit **www.keystonehardscapes.com** for more outdoor living inspiration and designs that can be created with Stonegate[®].

Tonegate.

Benches



Columns



Outdoor Fireplaces





ACCESSORIES



NATURAL LOOK SEALER – Water-based penetrating silicone sealer waterproofs and protects concrete, brick, masonry, pavers, and stucco surfaces. Clear sealer does not change the surface appearance. Seals from water, salts, and oils. UV Resistant.

Use For: Driveways • Patios • Walls • Sidewalks • Pre-stress panels • Retaining walls • Tunnels • Loading docks • Bridge columns • Tunnels • Curbs/steps



WET LOOK HIGH GLOSS SEALER – Waterbased penetrating silicone sealer waterproofs and enhances the color of concrete, masonry, brick, paver, and natural stone surfaces. Seals from acids, grease, food stains, oil, salt, and more. UV resistant.

Use For: Decorative concrete • Pavers • Natural stone • Exposed aggregate • Brick • Stucco



COMMERCIAL GRADE POLYURETHANE CONSTRUCTION ADHESIVE – High

performance, commercial grade adhesive designed for permanently bonding concrete, brick, marble, stone, wood, glass, aluminum, steel, PVC and tile.

Use For: Repairing broken concrete • Bonding retaining wall block and caps



POLYMERIC SAND - Polymeric Sand is a precise mixture of polymer binders and clean natural sand. Polymeric Sand will bond with the pavers/ stones adding strength to the joint as well as reliability to the pavement system. It is ideal for use on any paver surface such as sloping areas, driveways, patios, pool decks, sidewalks, etc.

Use For: Driveways • Sidewalks • Pool decks • Patios

BEFORE - NO SEALER







EDGE RESTRAINT

GEOGRID

AFTER - WITH SEALER





CEMENT & CONCRETE PRODUCTS™

Contact Your Local Representative for availability on the full line of QUIKRETE® products such as bagged concrete mixes, concrete repair products, and masonry products.



COLOR VARIATIONS

As in all natural materials, color in paving stones and wall stones has inherent variations. Paver and wall color is affected by the variances in the raw materials, concrete mixture, moisture content, climactic conditions, and other variations. Therefore, the colors shown are approximate representations of paver and wall colors, but should not be expected to be an exact match of what will be delivered.

THE NATURE OF EFFLORESCENCE

Another cause of color variation in paving stones and wall stones may be the natural phenomenon called efflorescence. Efflorescence, a deposit of white salts consisting of mostly calcium carbonate, may appear as a white powder on the paver or wall surface and in no way affects the structural integrity. This phenomenon occurs in all concrete and although it cannot be completely prevented from occurring, efflorescence generally will weather off and disappear over time or can be removed with cleaners at the job site.





NOTICE OF LIMITED WARRANTY: the terms of the Limited Warranty applicable to our products can be found at www.pavestone.com or can be obtained by sending a written request to c/o PAVESTONE, 5 Concourse Parkway, Atlanta, USA.

Manufactured by:

PAVESTONE 27600 County Road 90 Winters, CA 95694 530-795-4400 keystonehardscapes.com



©2019 The QUIKRETE Companies - Patents Pending. • KHS - 3/19



WARNING: This product can expose you to crystalline silica which is known to the State of California to cause cancer. For more information go to www.P65Warnings.ca.gov.

ADVERTENCIA: Este producto puede exponerle sílica cristalina que es conocida por el Estado de California como causante de cáncer. Para mayor información, visite www.P65Warnings.ca.gov.

QUIKRETE and its subsidiaries (collectively QUIKRETE) reserve the right to improve its products and make changes to its specification and design without notice. The information contained herein has been compiled by QUIKRETE and to the best of its knowledge, accurately represents Keystone Hardscapes products and how it may be used in the applications which are illustrated. Site conditions, including load pressures acting on the wall, soil types and drainage conditions, may vary. Final determination of the suitability of the product for the use contemplated and the manner of product use are the sole responsibility of the user. Good construction practices and local building codes require the use of an engineered design when constructing retaining walls or free-standing walls in many conditions. Structural design and analysis should be provided by a qualified engineer.