## GRANDFATHER

### Mini Book Craft



# SCHOL

Down to Preview the Pages!

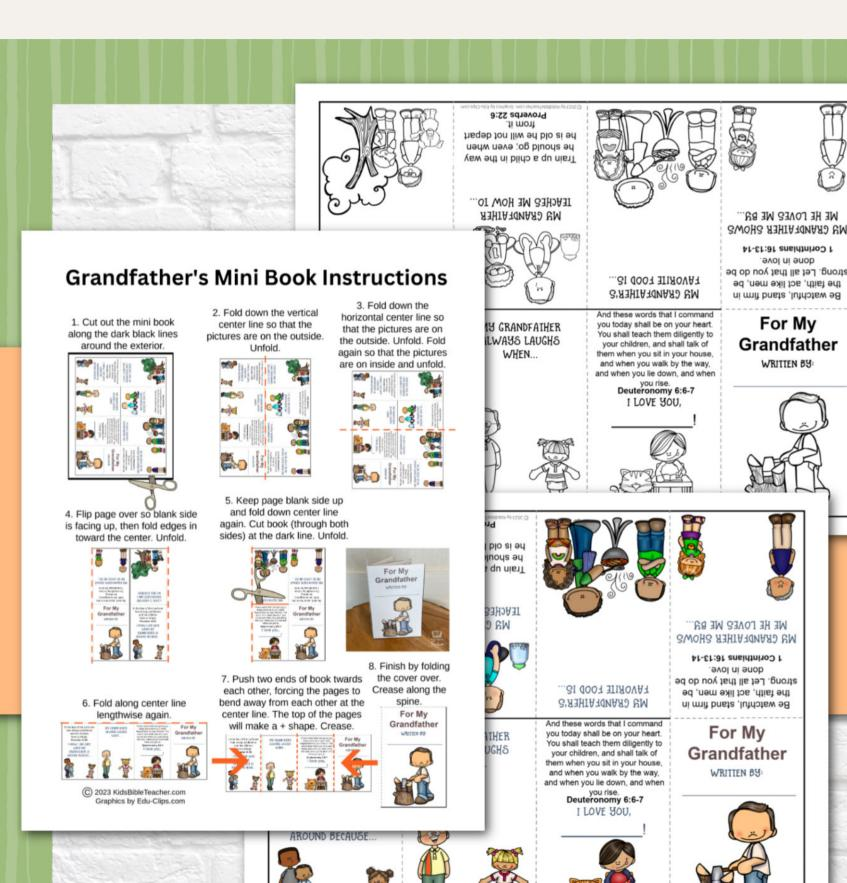
Help your kids
celebrate their
Grandfathers with
this sweet Mini Book,
including Bible
Verses!

## You Will Get:

A Grandfather Mini Book Craft Template in full color or black and white outline so your kids can color their own

The ability to print the template in CSB, ESV, KJV, NASB, NIV, or NKJV Bible versions

Printable instructions with pictures so you know exactly how to fold the Grandfather Mini Book









# The Grandfather Mini Book includes a cover and 7 different pages.





Thank you! Both my Christian School class and my Children's Church class enjoy your activity pages! They are very nicely done and make a sweet treasure to keep or to give.

-Barb





Love these! Thank you so much!!! You have no idea how much I appreciate these projects for my Kindergarten Sunday school class. And they have loved every one we have done!


-Vi



## Print a Preview Copy for FREE!

Still not sure if the Grandfather Mini Book Craft is perfect for your kids? Print a preview copy and see for yourself!


Download, then print the pages below.





#### **Grandfather's Mini Book Instructions**

1. Cut out the mini book along the dark black lines around the exterior.



4. Flip page over so blank side is facing up, then fold edges in toward the center. Unfold.



6. Fold along center line lengthwise again.



© 2023 KidsBibleTeacher.com Graphics by Edu-Clips.com 2. Fold down the vertical center line so that the pictures are on the outside.
Unfold.



3. Fold down the horizontal center line so that the pictures are on the outside. Unfold. Fold again so that the pictures are on inside and unfold.



5. Keep page blank side up and fold down center line again. Cut book (through both sides) at the dark line. Unfold.



7. Push two ends of book twards each other, forcing the pages to bend away from each other at the center line. The top of the pages will make a + shape. Crease.





 Finish by folding the cover over.
 Crease along the spine.





#### WRITTEN BY:

# Grandfather

Do everything in love. faith, be courageous, be strong.

MY GRANDFATHER SHOWS





Be alert, stand firm in the 1 Corinthians 16:13-14 ME HE LOVES ME BY...





MY GRANDFATHER'S FAVORITE FOOD IS.



TEACHES ME HOW TO MY GRANDFATHER

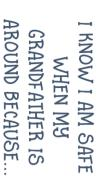
old he will not depart from it. way; even when he grows Start a youth out on his

**Proverbs 22:6** © 2023 by KidsBibleTeacher.com. Graphics by Edu-Clips.com









In the fear of the Lord one has strong confidence and his children Proverbs 14:26 have a refuge.

MY GRANDFATHER

ALWAYS LAUGHS WHEN...

Repeat them to your children. Talk

These words that I am giving you

today are to be in your heart.

about them when you sit in your

the road, when you lie down and


Deuteronomy 6:6-7 when you get up.

love you,

house and when you walk along

I LOVE II WHEN MY GRANDFATHER AND I DO THIS TOCETHER:





AROUND BECAUSE..

GRANDFAIHER IS

WHEN MY

KNOW I AM SAFE

Proverbs 14:26 have a refuge.

Repeat them to your children. Tal These words that I am giving you about them when you sit in your the road, when you lie down and house and when you walk along today are to be in your heart. when you get up.

Grandfather

WRITTEN BY:

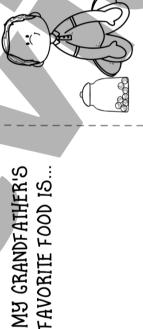
For My

MY GRANDFATHER'S

Be alert, stand firm in the

faith, be courageous,

be strong.



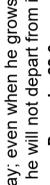
TEACHES ME HOW TO MY GRANDFATHER

My Grandfather Shows

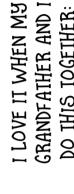
Do everything in love.

1 Corinthians 16:13-14

ME HE LOVES ME BY...



Proverbs 22:6



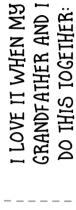
In the fear of the Lord one has strong confidence


MY GRANDFATHER

ALWAYS LAUGHS

WHEN...

and his children





old he will not depart from it way; even when he grows Start a youth out on his

