

sewpowerful You've Got Purse-n-ality! Note Card

Supplies Needed:

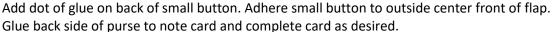
- 1 small rectangle of printed scrapbook paper measuring approximately 3" x 4"
- Sharp scissors
- Glue stick
- 1 precut index card
- 1 tiny button
- 1 piece very narrow ribbon 6" long

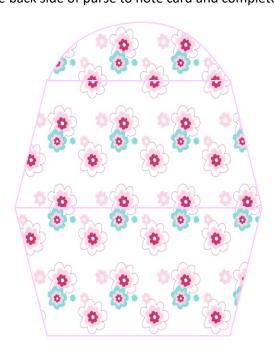
Cut out template below on printed scrapbook paper. Fold on horizontal lines.

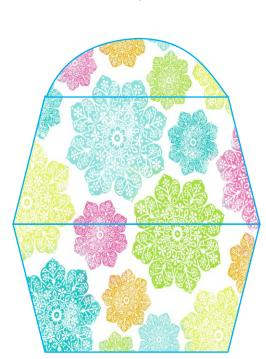
On inside of paper, spread glue along upper fold. Place ribbon ends on glue line and allow to dry. Fold bottom of purse up toward center along horizontal line.

Fold upper flap down toward center over ribbon ends along horizontal line and glue.

Add dot of glue to secure underside of flap.







Suggested message:

You've got personality and purpose. You are beautiful and loved. God made you for such a time as this.

Psalm 139:14 says: "I will praise You, for [a] I am fearfully and wonderfully made; Marvelous are Your works, And that my soul knows very well." May this purse bless you and help you stay in school! With love,

