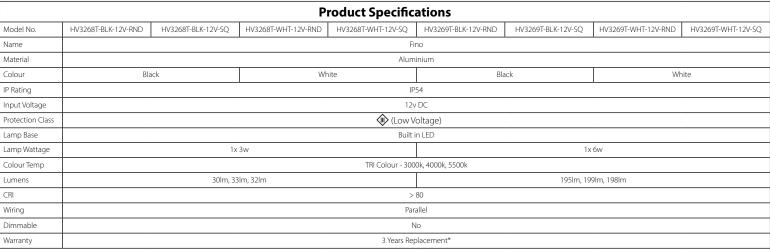
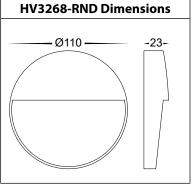
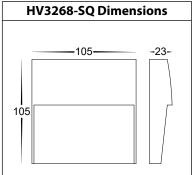
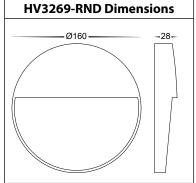
## Fino Step Light Installation Instructions



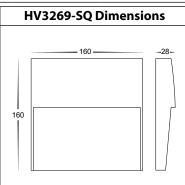


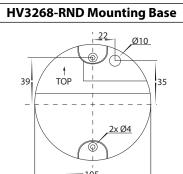


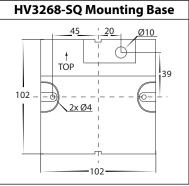


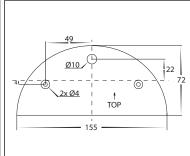


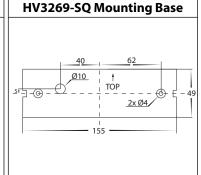
**HV3269-RND Mounting Base** 











## **Important Safety Issues:**

- This product must be installed by a qualified electrician according to AS/NZS 3000.
- Ensure all electrical mains are disconnected before any installation
- Modification of this product will void any warranty.
- Havit Lighting does not take responsibility for wrong installation, incorrect use, or use of installation material that does not belong to the system.
- When installing low voltage fittings, Voltage to fitting must be within +or- 5% of voltage required and cannot be installed more than 25m from LED Driver, if not within this allowance warranty will be voided.
- $\bullet \ \ \text{Aluminium and 304SS fittings must not be installed within 5km of any salt water environments}.$
- All o-rings and seals must be in place correctly to maintain warranty.
- These instructions may be updated at any time due to product improvements, Please visit website for most current installation instructions.

## **Steps for Installation:**

- 1. Make sure that the electrical circuit is free of voltage (master switch off)
- 2. Remove face from base plate
- 3. Install base plate in desired location
- 4. Seal all holes in the backing plate including cable entry and screw holes.
- 5. Using an appropriate 12v DC LED Driver DO NOT CONNECT LIGHT FITTING DIRECTLY TO 240V
- 6. Connect the cable If more than one fitting installed, wiring must be done in parallel.
- 7. Fitting is preset to 3000k, To change move switch above PCB to desired colour temperature
- 8. Reattach face onto fitting.
- Apply silicon around edge of fitting to prevent any water from getting inside to electrical connections.
- 10. All connections must be carried out carefully, inspect all contacts before switching back on the electric circuit.

## Must be installed by a licensed electrician

Contact Details:

143 Beauchamp Road Tel: 02 93
Matraville NSW 2036 Fax: 02 96
Australia Email: sale

Tel: 02 9381 8300 Fax: 02 9666 8881 Email: sales@havit.com.au Web: www.havit.com.au







