


TSSOP-20 BREAKOUT BOARD

(4.4 x 6.5 mm, 0.65 mm) SKU: ICB00370



Description

This is a breakout board that was designed to be a DIP adapter for the TSSOP-20 type SMD packages. Some of the SMD types that can be used with this board include: SOP, PSOP, TSOP, TSOP, TSSOP 1, TSSOP 2, SSOP, MSOP, CSOP, EPTSSOP, HSOP, HTSSOP, QSOP, SOJ, BSOJ, TVSOP, VSSOP, VSP, VSO, SOIC.

Technical Details

Footprint Dimensions		
Body (mm):	4.4 x 6.5	
Pitch (mm):	0.65	
Thermal Pad (mm):	n/a	
Breakout Board Dimensions		
Board Dimensions (mil):	460 x 1280	
Board Thickness (mil):	62	
Through-Hole Spacing (mil):	300 mil (X-axis)	
	100 mil (Y-axis)	
Breakout Board Specifications		
Board Layers:	2	
Finish:	Immersion Gold	
Copper:	1 oz	
Traces (mil)	10	
Trace Lengths (mil):	<600	
Pin/Through-Hole Count:	20	



www.icbreakout.com | admin@icbreakout.com



What's Included?

Parts Installed on Board:	None
Parts Included	20 PIN Break Away Header
(but not installed):	(Straight)

Additional Features

- Easily identifiable PIN 1 indicator and PIN numbers
- White silk "Label Pads" allow you to label the pins for quick reference
- Extended through-hole pads make for an easy connection point for surface mount parts
- Breadboard friendly pin spacing
- All boards have been E-tested for failures and are RoHS compliant

Scale Image



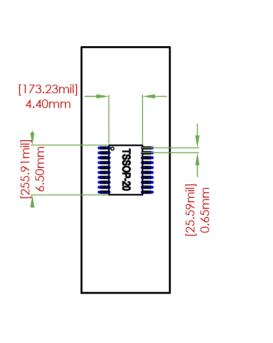
1:1 SCALE

(Print this page to use the scale image to test the fit of the electronic part.)

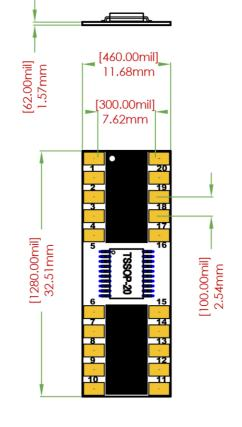
www.icbreakout.com | admin@icbreakout.com



Dimensions



FOOTPRINT DIMENSIONS



BREAKOUT BOARD DIMENSIONS

www.icbreakout.com | admin@icbreakout.com