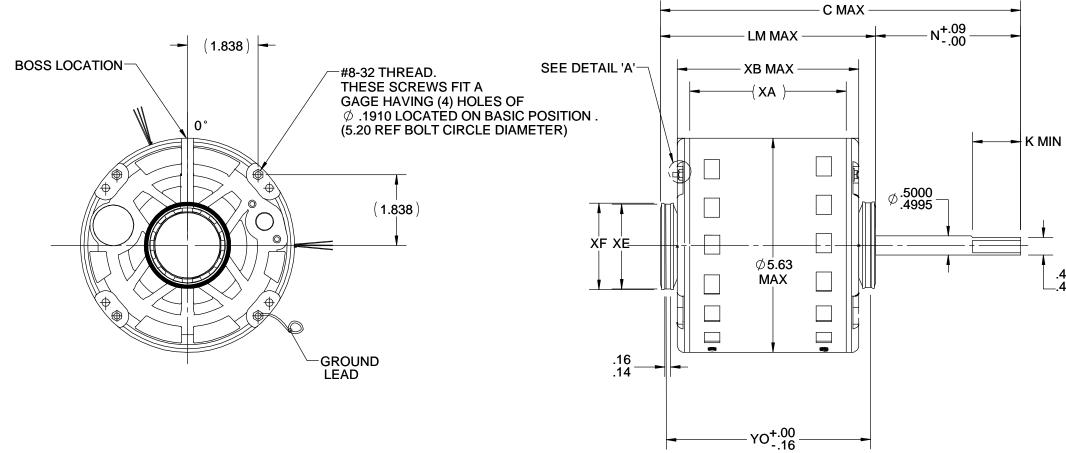
| 4 | | 3 Unco | | | | ontrolled | trolled Copy 2 | | | 1 | | |
|---|------|-----------------|---------|-------------|---|-----------|----------------|-----------|--------|---------------------------------------|----------------|--------------------------|
| | | | | | EXIT LOC | | | (| | · · · · · · · · · · · · · · · · · · · | NAMEPLATE DATA | |
| | S.NO | CONNECTION | COLOR | ΕΧΙΤ ΤΥΡΕ | (VIEWING LE) | GAGE | MATERIAL | WALL THK. | LENGTH | TERMINATION | MODEL | 5KCP39PGWF89AS |
| | | | | | (************************************** | | | | | | CUST. P/N | D728 |
| | 1 | COMMON LEAD | WHITE | SHELL NOTCH | 3:00 | 18 | THERMOPLASTIC | 4/64 | 26.00 | .50 BWS | HP | 3/4-1/2-1/3 |
| | 2 | CAPACITOR LEAD | BROWN | SHELL NOTCH | 3:00 | 18 | THERMOPLASTIC | 4/64 | 26.00 | .25 FQC | RPM | 1075/3SPD |
| | 3 | CAPACITOR LEAD | BRN/WHT | SHELL NOTCH | 3:00 | 18 | THERMOPLASTIC | 4/64 | 26.00 | .25 FQC | VOLTS | 115 |
| | 4 | HIGH SPEED LEAD | BLACK | SHELL NOTCH | 3:00 | 18 | THERMOPLASTIC | 4/64 | 26.00 | .50 BWS | HZ | 60 |
| | 5 | MED SPEED LEAD | BLUE | SHELL NOTCH | 3:00 | 18 | THERMOPLASTIC | 4/64 | 26.00 | .50 BWS | SPEEDS | 3 |
| | 6 | LOW SPEED LEAD | RED | SHELL NOTCH | 3:00 | 18 | THERMOPLASTIC | 4/64 | 26.00 | .50 BWS | AMPS | 10.70 |
| | 7 | REV LEAD | YELLOW | SHELL NOTCH | 11:20 | 18 | THERMOPLASTIC | 4/64 | 3.00 | .25 MALE ISQC | CAP. REQ'D-D1 | 10.00µfd/370 Volts |
| | 8 | REV LEAD | ORANGE | SHELL NOTCH | 11:20 | 18 | THERMOPLASTIC | 4/64 | 3.00 | .25 MALE ISQC | CAP. REQ'D-D2 | N/A |
| | 9 | REV LEAD | BROWN | SHELL NOTCH | 11:20 | 18 | THERMOPLASTIC | 4/64 | 3.00 | .25 FISQC LO INS FORCE | CONN.DRW# | NP24X327365 |
| | 10 | REV LEAD | PURPLE | SHELL NOTCH | 11:20 | 18 | THERMOPLASTIC | 4/64 | 3.00 | .25 FISQC LO INS FORCE | | |
| | 11 | GROUND LEAD | GRN-YEL | CLAMPSCREW | 4:30 | 18 | THERMOPLASTIC | 2/64 | 12.00 | #10 EYELET | ROTATION | CCW/CW (VIEW FROM LE) |



NOTE:

Α

B

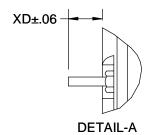
1) DIMENSIONS SHOWN ARE NOMINAL UNLESS OTHERWISE SPECIFIED.

2) NAME PLATE LABEL LOCATION :360° - CENTER - READ FROM LE.

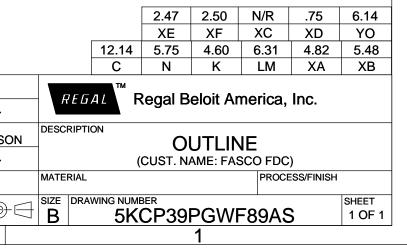
4

| | | E | | | | |
|--------------------------|------|---|--|--|--|--|
| VENTILATION SYSTEM | | | | | | |
| SHELL VENTS | OPEN | | | | | |
| ENDSHIELD (OPP.LEAD END) | OPEN | | | | | |
| ENDSHIELD (LEAD END) | OPEN | | | | | |
| | | | | | | |

| DRAWING REVISION | REVISION BY | DATE | DRAWN BY | |
|---------------------------------|--|-----------------------|--------------|---|
| B | KEP | 11/14/2017 | KEP | |
| ECO | APPROVED BY | DATE | DATE | |
| ECO-0134687 | TRICIA | 11/14/2017 | 03/20/2017 | |
| ECO DESCRIPTION | • | | APPROVED BY | |
| RELEASED TO PROD AS PER NMR/ECO | | | ANDREA NELSO | N |
| | EGAL BELOIT AMERICA, INC. ALL RIGHTS | - | DATE | |
| | IDENTIAL INFORMATION - THIS DOCUMEN CA, INC. ("OWNER") AND CONTAINS OWNE | | 03/20/2017 | |
| INFORMATION. ANY PERS | SON, CORPORATION OR OTHER FIRM REC | CEIVING IT IS DEEMED, | REFERENCE | |
| | EE THAT IT, AND/OR ANY PART OF IT, SH RATION OR OTHER ENTITY, DUPLICATED, | | | |
| | ED IN WRITING IN ADVANCE BY OWNER. T | • | | _ |
| | OWNER UPON REQUEST. IT MAY BE SUBJ | | | 5 |
| | R APPLICABLE EXPORT CONTROL LAWS | AND REGULATIONS. | | _ |
| 3 | | | 2 | |
| | | | _ | _ |



.458 .448 DOUBLE FLAT (90 ° APART)



A