DUTY MASTER ALTERNATING CURRENT MOTORS

SQUIRREL-CAGE INDUCTION

FRAME G405T

ENCLOSURE: X/P, UNDERWRITERS LISTED

INCLUDES 404T FRAME MOUNTING HOLES

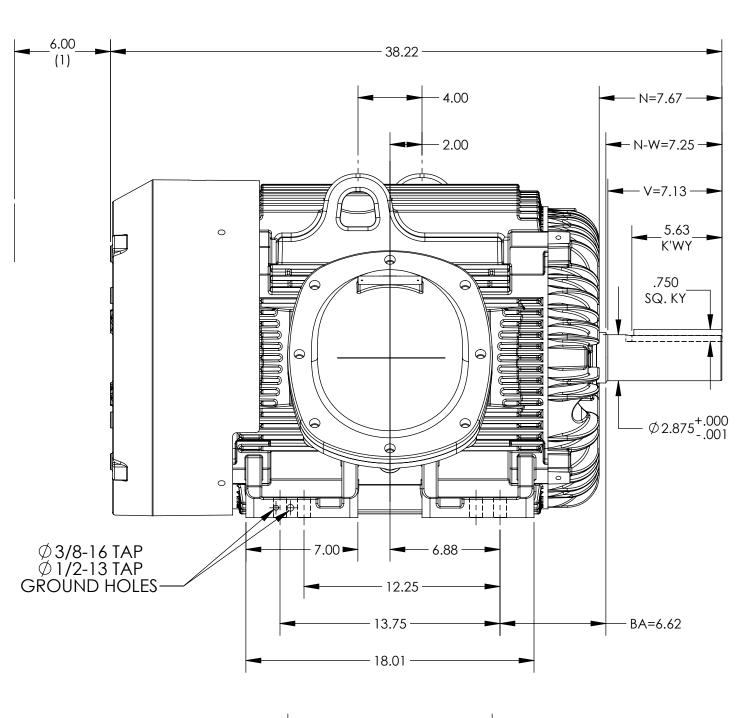
MOUNTING: FOOT, F-1

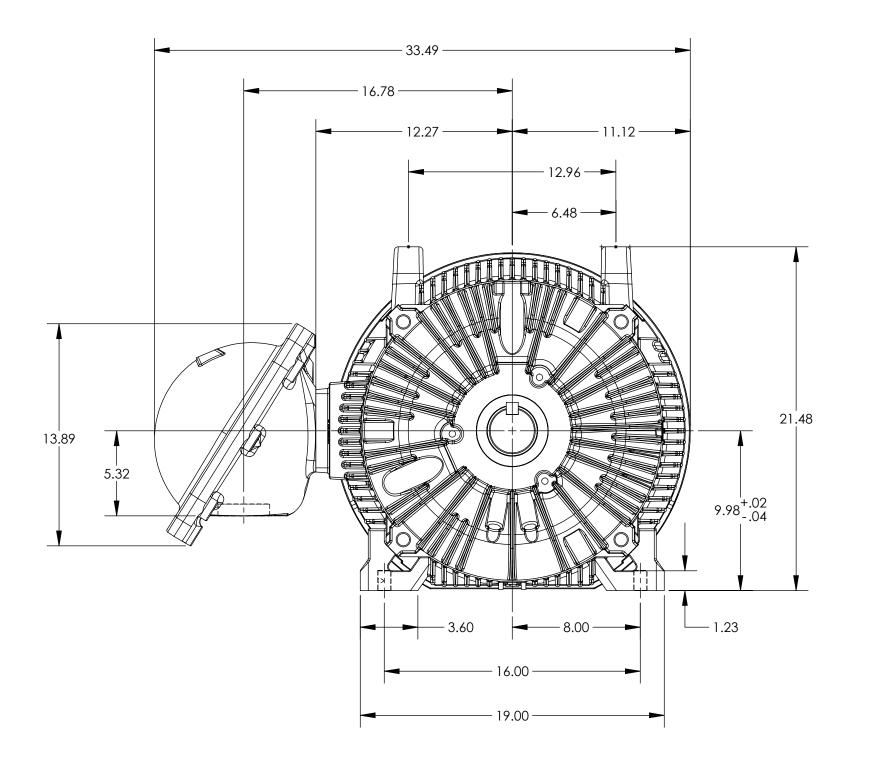
STD CAST IRON C/BOX

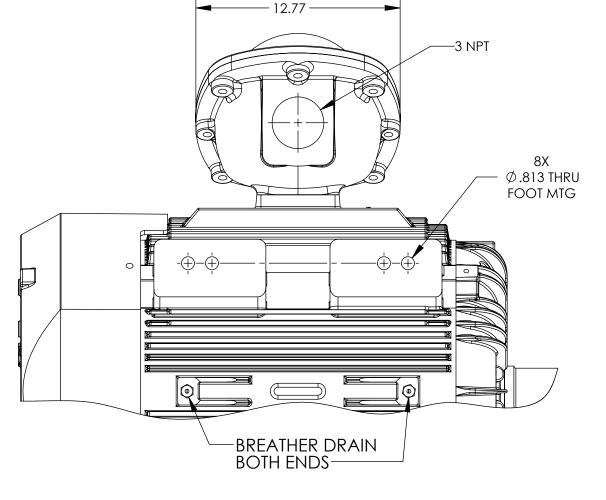
CL1-GROUP C&D - CL2-GROUP E,F & G

COOLING: FAN COOLED

ENCLOSURE ENHANCEMENT: SEVERE DUTY





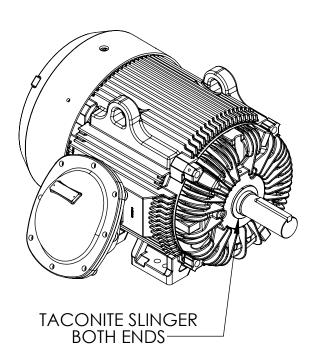


(1) OBSTRUCTION MUST NOT ENCROACH AIR INLET

IF MOUNTING CLEARANCE DETAILS ARE REQUIRED, CONSULT FACTORY.

MAXIMUM PERMISSIBLE SHAFT RUNOUT WHEN MEASURED AT END OF STANDARD SHAFT EXTENSION IS .003 MAX. T.I.R.

WEIGHT: 1400 LBS ±15% DEPENDING ON RATING.



DIMENSIONS ARE IN INCHES.

CUSTOMER IS RESPONSIBLE FOR DETERMINING THAT MOTOR PERFORMANCE IS SUITABLE IN THE APPLICATION.

REV. DESC: NEW

REV: - VERSION: 00 REVISED: 02:31:08 02/07/2019 | TDR: 000001098248 MODEL NO. 617433-605 Material: -BY: RAGJSS1

BALDOR $\rm G405T/404T~XP~F1~FT-$ CL1 GRP C&D - CL2 GRP E, F&G

SHEET NUMBER 1 OF 1 509-554719