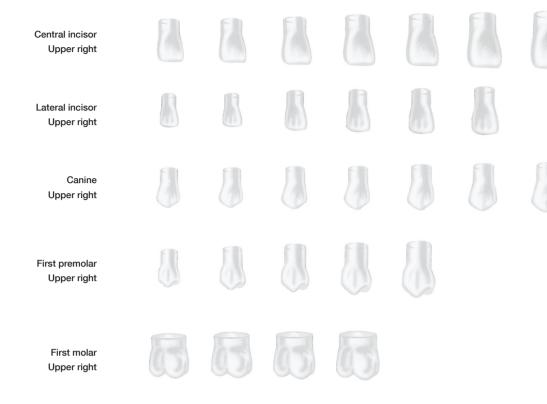
frasaco Strip Crowns

Frasaco strip crowns are elastic, thin and easy-to-cut celluloid crowns. In the transparent execution, they are light-transmissive for polymerization light. They are used as moulds for creating temporary restorations on preparations and as matrices for restoration of corners and edges. They are placed without problem using any conventional material for temporary restorations. A strip crown in the required size and shape is adjusted to the cervical area and the gingival margin with crown scissors. Before placement, ensure that the strip crown and preparation are clean and dry. Fill the strip crown with temporary filling material and place it. Strip crowns can be used as matrices

when restoring corners and edges – also when using composites. When doing so, cut out that section of the strip crown corresponding to the part of the tooth being restored, allowing for the strip crown to overlap the margins of the cavity. Fill the matrix with the definite filling material and press it into place. Remove the matrix after the filling material has been set. Should strip crowns remain on a tooth for a few days, please make sure that their gingival edge is no deeper than 1 mm inside the sulcus to avoid possible traumatisation of the marginal periodontium. Under no circumstances should strip crowns remain in the mouth for longer than 30 days.

1. Adult Strip Crowns Anterior/Posterior

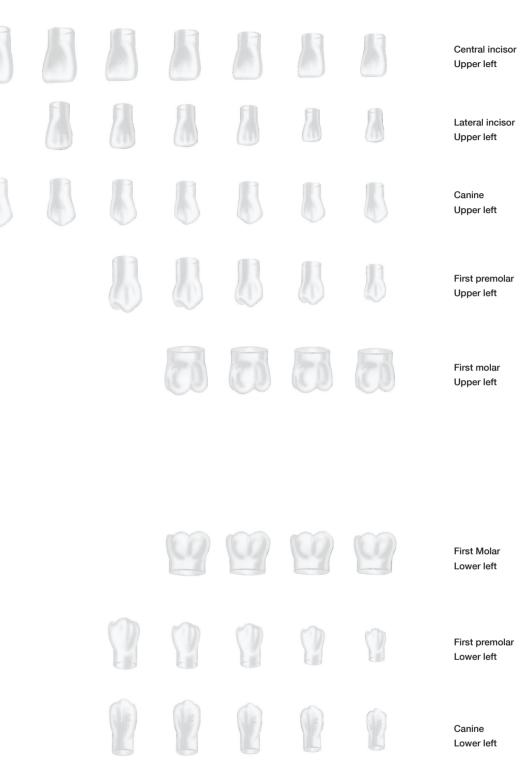


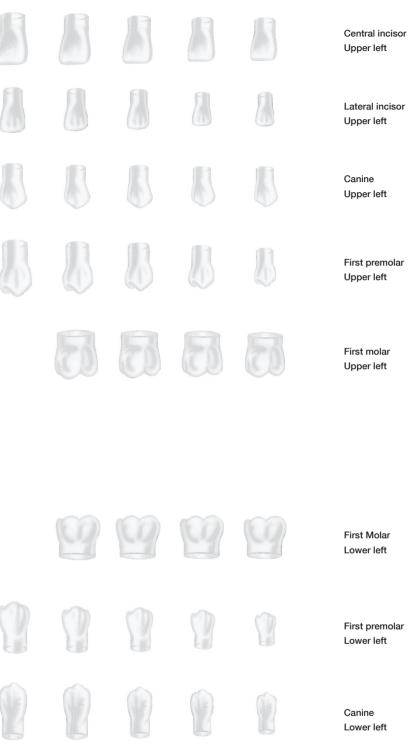


Explanation of the description of Frasaco strip crowns:

1st digit = quadrant | 2nd digit = position of the tooth | 3rd digit = size backward-sorted







FEBRUARY - APRIL 2024 SPECIAL!

Lateral incisor Lower left

Central incisor Lower left

2. Pedodontal Strip Crowns

Placing prefabricated frasaco pedodontal strip crowns is an excellent technique for retaining badly damaged deciduous teeth. Formerly, deciduous teeth with carious defects were extracted once these exceeded a certain stage. Nowadays, they are left in the mouth as a spacer as it is known that the deciduous teeth are important for the unimpeded development of children's jaws. The progress made in conservative dentistry has changed the way in which this field is approached. Reference should also be made to aesthetic and phonetic aspects. We have kept pace with these changes by supplying our pedodontal strip crowns in several sizes. Allergies, which can be caused by other crown materials, are virtually eliminated.

