
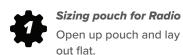


PRODUCT NAME:

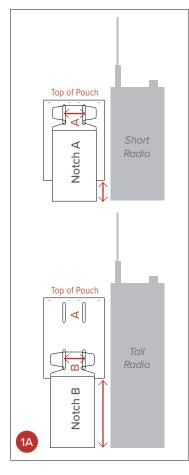
## Radio Pouch

PART NUMBER: PFRP-RPA





- A. Determine height of Radio and insert LOCK TAB into corresponding SLOTS.
- B. Place radio onto pouch and fold **BOTTOM FLAP** up over the radio.
- C. Fold long, right side flap over and attach to **BOTTOM** FLAP Velcro.
- D. Fold short, left side flap and close pouch by locking Velcro straps around pouch.

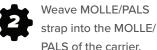














Secure MOLLE/PALS strap by tucking MOLLE/ PALS strap tab back into the pouch MOLLE/PALS slot 1" above the bottom of Pouch.







OPEN CAMERA TO VIEW USER INSTRUCTIONS OR VISIT WWW.SSPGEAR.COM/END-USER-INSTRUCTIONS

