


PART NUMBER: PFRP-FP



For Non-Standard MOLLE/PALS (ONLY) Insert MOLLE/PALS strap into top thin slot of pouch located directly below MOLLE/PALS strap (look under label), and back out the thin slit 1/2" below the top slot.











Weave MOLLE/PALS strap into the MOLLE/PALS of the carrier.



For Non-Standard MOLLE/PALS (ONLY) Secure MOLLE/PALS strap by tucking it back into the MOLLE/PALS pouch slot 1/2" above the bottom of the pouch.



3A. For Standard MOLLE/
PALS (ONLY) Secure MOLLE/
PALS strap by tucking it
back into the bottom of the MOLLE/PALS pouch.

OPEN CAMERA TO VIEW USER INSTRUCTIONS OR VISIT WWW.SSPGEAR.COM/ END-USER-INSTRUCTIONS



PART OF THE OSS REDUX SYSTEM

©2021 S&S Precision, LLC | 05032021