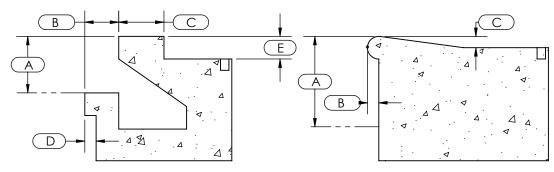
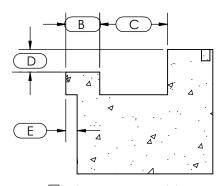


GUTTER MEASURE GUIDE

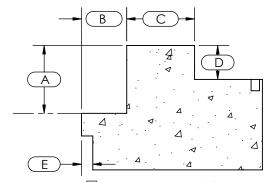


☐ RECESSED GUTTER*

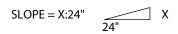




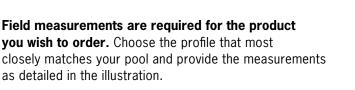








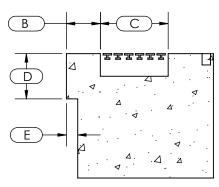
Carpenters level reg'd



you wish to order. Choose the profile that most closely matches your pool and provide the measurements as detailed in the illustration.

Please provide accurate measurements in order to eliminate delays or errors in the design and manufacturing.

A carpenters level will be needed in order to determine the slope of the deck. If your gutter is not similar to any of these diagrams, please sketch your diagram on the back of this paper and provide us similar measurements as requested on this form.



☐ RIM FLOW GUTTER*

	DESCRIPTION	MEASUREMENT
Α		
В	N/A	
С	N/A	
D	N/A	
E	N/A	

EVERLAST	CLIMBING
	_1 \ /

A PAYCORE Company

1335 Mendota Heights Road | Mendota Heights, MN 55120 651.665.9131 | 800.476.7366 | www.everlastclimbing.com

Submitted By:	
Signature:	

Date:		