

## **DOUBLE SINK TDS-1818-R18**

## **FEATURES**

- Made with high quality 304 stainless steel
- Dimensions: 57" x 23.5" x 36.5"
  - Well polished welded seams
- 8" faucet width
  - Curved corners and rolled edges

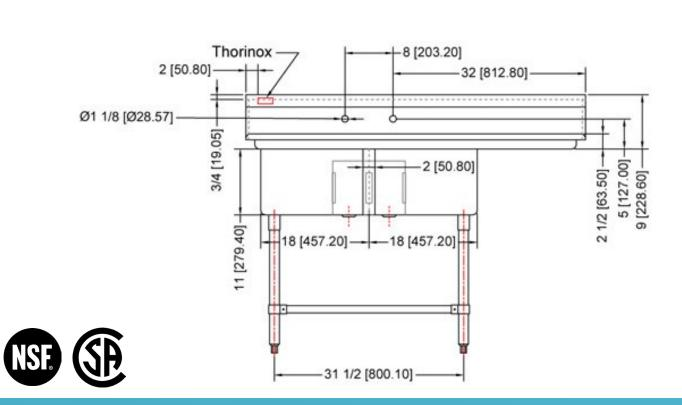
- Wall bracket, drain, and overflow included
- - Stainless steel legs, braces, bulletfeet and socket

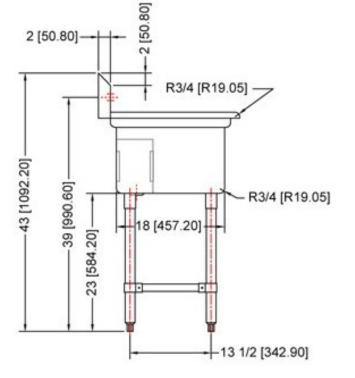


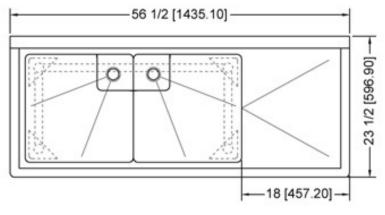
- Die-stamped creased drainboards for positive drainage

6.5" backsplash with 45° return

## 1.800.567.3620 | WWW.THORINOX.COM









##