NU-VU[®] Oven/Proofer



PROW-18 Floor Model Proofer

Proje	ct		
-			
ltem_			



STANDARD FEATURES:

- Stainless steel construction
- Heavy duty 3" casters
- Full view tempered glass doors
- Silicone rubber door gaskets
- AutoMist humidity system

OPTIONAL FEATURES:

- Warmer
- Set of four 6" legs
- Solid Doors

NU-VU®

NU-VU® Food Service Systems

www.nu-vu.com 5600 13th Street Menominee, MI 49858 1-800-338-9886 Toll Free 1-906-863-4401 Phone 1-906-863-5889 Fax

SIZE: PROW-18 - 78-3/8" High, 25-1/8" Wide, 34-5/8" Deep 1991 mm High, 638 mm Wide, 880 mm Deep

Quantity

NU-VU's PROW-18 floor model proofer has a stainless steel construction and tempered glass doors for full view of your product. These units feature the AutoMist humidity system, which eliminates the need for a water pan; however, it does require a ¹/4" waterline connection. This feature utilizes a mist, which is sprayed directly onto a fan that distributes the heat and humidity evenly throughout the proofer cavity.

The PROW-18 has a capacity of 18 full size pans or 36 half-size pans.

CONSTRUCTION:

- Welded stainless steel
- Fully insulated
- Control panel accessible through front and top of unit
- Heating elements accessible inside of cabinet and through top

CONTROLS:

- Mechanical controls
- Indicator light for thermostat
- · Separate heat and humidity controls

LABORATORY CERTIFICATION AND APPROVAL





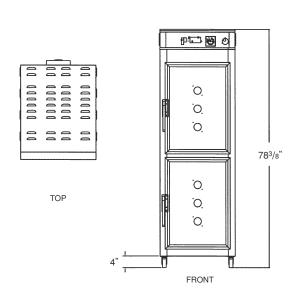


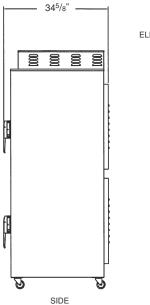




PROW-18 Floor Model Proofer

Approval / Stamp





INSTALLATION:

CAPACITY:

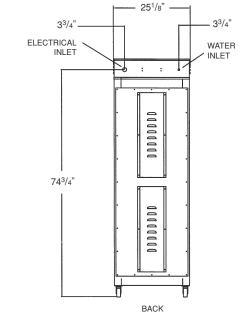
Proofer

Exterior

Interior

DIMENSIONS:

ventilation of proofer.



13"x18"

Sheet Pans

36

Width

25-1/8"

18-1/2"

Spacing

3"

Depth

34-5/8"

29"

SPECIFICATIONS:

ELECTRICAL:

208 or 240 Volt single or three phase is standard. (Please specify at time of order.)

SERVICE CONNECTIONS:

PROW-18 is shipped from factory to be hard wired on site. Single phase uses three wire system. Three phase uses four wire system.

ELECTRICAL:

Amp Draw	208/1	208/3	240/1	240/3
L1	12	10	11	9

WATER:

A 1/4" water line is required.

LISTINGS:

The PROW-18 has NSF and C-ETL-US listings.



DOOR SWING: Proofer - 24" (610 mm) PACKING SIZE:

80" High, 36" Wide, 36" Deep (2032 mm High, 914 mm Wide, 914 mm Deep)

Allow four inches on each side and back of unit for

18"x26"

Sheet Pans

18

Height

78-3/8"

60"

SHIPPING WEIGHT:

400 Pounds, FOB Menominee, MI 49858



NU-VU® Food Service Systems

www.nu-vu.com 5600 13th Street Menominee, MI 49858 1-800-338-9886 Toll Free 1-906-863-4401 Phone 1-906-863-5889 Fax