# JDF-4S

33.4" x 27.5" x 15.7" (84.8cm x 69.9cm x 39.9cm)



- Patented High Intensity Mixing System delivers consistent quality beverages in the cup - cup after cup, from the top of the cup to the bottom of the cup
- 7" (17.8cm) cup clearance accommodates most juice containers
- Both push and hold dispense and optional single size portion control dispense available in the same dispenser
- Quick dispense with 1.0 to 1.5oz (29.6 to 44.4ml) per second flow rate
- One dispenser delivers both frozen and ambient concemtrate products to maximize profitability by providing greater flexibility in product offerings
- · Door Lock Standard
- Service friendly design makes set up and maintenance simple
- Burst Capacity: At rate of three 12 oz drink/min, 145 drinks before exceeding 41°F (75°F ambient and 75°F incoming water temp)
- Pumps and Mixes most 2+1 to 11+1 concentrates accurately and consistently, including 4+1 and 5+1 high viscosity concentrates

Agency:



#### **Additional Features**

# **Specifications**

Product #: 37300.0000 Flavors: 4 Flavors Water Access: Plumbed Finish: Black Door: Un-Lit Refrigerant: R-134A Ice Bank: 18.00 lbs (8.165 kgs) Dispense: Push Button Legs: 4" Black Legs

# **Electrical & Capacity**

Volts	Amps	Watts	Cord Attached	Plug Type	8oz cups/hr 236ml cups/hr	Input H <sup>2</sup> O Temp.	Phase	# Wires plus Ground	Hertz
120	6	720	Yes	NEMA 5-15P	-	60°F (15.5°C)	1	2	60

# **Plumbing Requirements**

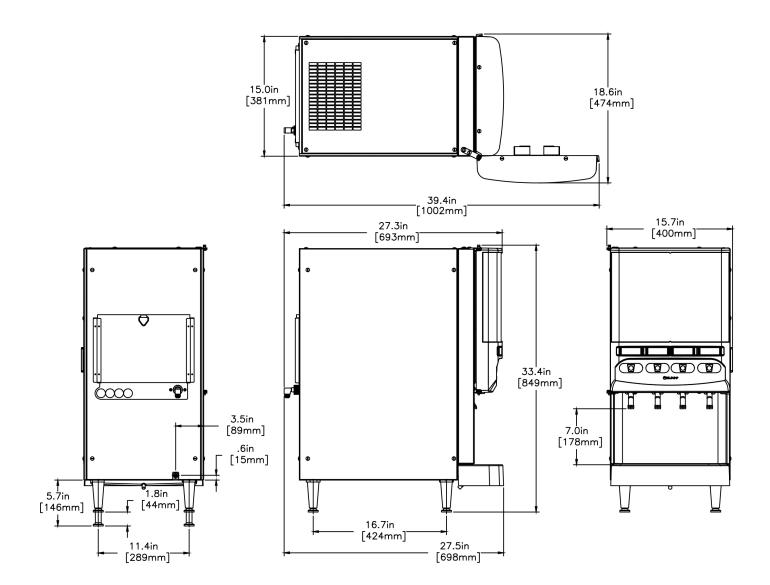
# **CAD** Drawings

PSI	kPa	Fitting Supplied	Water Flow Required (GPM)	2D	Revit	KLC
20-100	138-689	3/8" Male Flare Fitting	-	•		



BUNN® reserves the right to change specifications and product design without notice. Such revisions do not entitle

Created on: 02/25/2019



		Unit		Shipping					
	Width	Height	Depth	Width	Height	Depth	Weight	Volume	
English	15.7 in.	33.4 in.	27.5 in.	-	-	-	141.860 lbs	-	
Metric	39.9 cm	84.8 cm	69.9 cm	-	-	-	64.348 kgs	-	



# Related Products & Accessories: JDF-4S(37300.0000)







# JDF-4S

#### 33.1" x 27.5" x 15.7" (84.1cm x 69.9cm x 39.9cm)



- Patented High Intensity Mixing System delivers consistent quality beverages in the cup - cup after cup, from the top of the cup to the bottom of the cup
- 7" (17.8cm) cup clearance accommodates most juice containers
- Both push and hold dispense and optional single size portion control dispense available in the same dispenser
- Quick dispense with 1.0 to 1.5oz (29.6 to 44.4ml) per second flow rate
- One dispenser delivers both frozen and ambient concemtrate products to maximize profitability by providing greater flexibility in product offerings
- · Door Lock Standard
- Service friendly design makes set up and maintenance simple
- Burst Capacity: At rate of three 12 oz drink/min, 145 drinks before exceeding 41°F (75°F ambient and 75°F incoming water temp)
- Pumps and Mixes most 2+1 to 11+1 concentrates accurately and consistently, including 4+1 and 5+1 high viscosity concentrates

Agency:





# **Additional Features**

Cold Water Button

#### **Specifications**

Product #: 37300.0002 Flavors: 4 Flavors Water Access: Plumbed Finish: Black Door: Un-Lit Refrigerant: R-134A Ice Bank: 18.00 lbs (8.165 kgs) Dispense: Push Button Legs: 4" Black Legs

# **Electrical & Capacity**

Volts	Amps	Watts	Cord Attached	Plug Type	8oz cups/hr 236ml cups/hr	Input H <sup>2</sup> O Temp.	Phase	# Wires plus Ground	Hertz
120	6	720	Yes	NEMA 5-15P	-	60°F (15.5°C)	1	2	60

# **Plumbing Requirements**

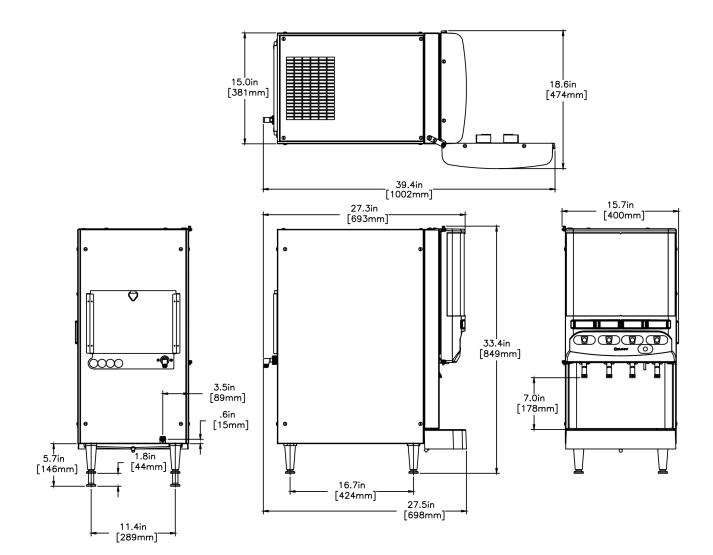
# **CAD** Drawings

PSI	kPa	Fitting Supplied	Water Flow Required (GPM)	2D	Revit	KLC
20-100	138-689	3/8" Male Flare Fitting	-	•		



BUNN® reserves the right to change specifications and product design without notice. Such revisions do not entitle

Created on: 02/25/2019



		Unit		Shipping					
	Width	Height	Depth	Width	Height	Depth	Weight	Volume	
English	15.7 in.	33.1 in.	27.5 in.	-	-	-	144.860 lbs	-	
Metric	39.9 cm	84.1 cm	69.9 cm	-	-	-	65.708 kgs	-	



# Related Products & Accessories: JDF-4S(37300.0002)







# JDF-4S Lit Door

33.1" x 28.0" x 15.7" (84.1cm x 71.1cm x 39.9cm)



- Patented High Intensity Mixing System delivers consistent quality beverages in the cup - cup after cup, from the top of the cup to the bottom of the cup
- 7" (17.8cm) cup clearance accommodates most juice containers
- Both push and hold dispense and optional single size portion control dispense available in the same dispenser
- Quick dispense with 1.0 to 1.5oz (29.6 to 44.4ml) per second flow rate
- One dispenser delivers both frozen and ambient concemtrate products to maximize profitability by providing greater flexibility in product offerings
- · Door Lock Standard
- Service friendly design makes set up and maintenance simple
- Burst Capacity: At rate of three 12 oz drink/min, 145 drinks before exceeding 41°F (75°F ambient and 75°F incoming water temp)
- Pumps and Mixes most 2+1 to 11+1 concentrates accurately and consistently, including 4+1 and 5+1 high viscosity concentrates
- LED lighted door graphics bring high visibility to front-of-house applications

Agency:



#### **Additional Features**

# **Specifications**

Product #: 37300.0004 Flavors: 4 Flavors Water Access: Plumbed Finish: Black Door: Lit Refrigerant: R-134A Ice Bank: 18.00 lbs (8.165 kgs) Dispense: Push Button Dispense: Single Size Portion Control

# **Electrical & Capacity**

V	'olts	Amps	Watts	Cord Attached	Plug Type	8oz cups/hr 236ml cups/hr	Input H <sup>2</sup> O Temp.	Phase	# Wires plus Ground	Hertz
1	120	6	720	Yes	NEMA 5-15P	-	60°F (15.5°C)	1	2	60

# **Plumbing Requirements**

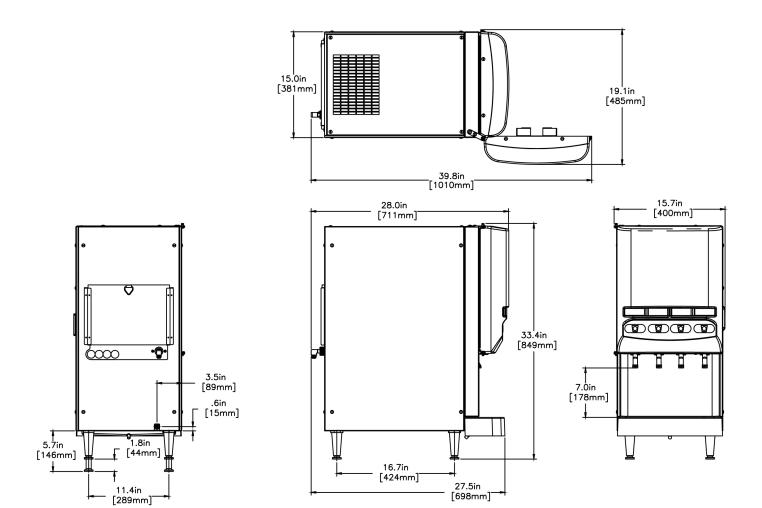
# **CAD** Drawings

PSI	kPa	Fitting Supplied	Water Flow Required (GPM)	2D	Revit	KLC
20-100	138-689	3/8" Male Flare Fitting	-	•		



BUNN® reserves the right to change specifications and product design without notice. Such revisions do not entitle

Created on: 12/05/2018



		Unit		Shipping					
	Width	Height	Depth	Width	Height	Depth	Weight	Volume	
English	15.7 in.	33.1 in.	28.0 in.	-	-	-	145.610 lbs	-	
Metric	39.9 cm	84.1 cm	71.1 cm	-	-	-	66.049 kgs	-	



# Related Products & Accessories: JDF-4S Lit Door(37300.0004)







# JDF-4S Lit Door

33.4" x 28.0" x 15.7" (84.8cm x 71.1cm x 39.9cm)



- Patented High Intensity Mixing System delivers consistent quality beverages in the cup - cup after cup, from the top of the cup to the bottom of the cup
- 7" (17.8cm) cup clearance accommodates most juice containers
- Both push and hold dispense and optional single size portion control dispense available in the same dispenser
- Quick dispense with 1.0 to 1.5oz (29.6 to 44.4ml) per second flow rate
- One dispenser delivers both frozen and ambient concemtrate products to maximize profitability by providing greater flexibility in product offerings
- · Door Lock Standard
- Service friendly design makes set up and maintenance simple
- Burst Capacity: At rate of three 12 oz drink/min, 145 drinks before exceeding 41°F (75°F ambient and 75°F incoming water temp)
- Pumps and Mixes most 2+1 to 11+1 concentrates accurately and consistently, including 4+1 and 5+1 high viscosity concentrates
- LED lighted door graphics bring high visibility to front-of-house applications

Agency:



# **Additional Features**

Cold Water Button

#### **Specifications**

Product #: 37300.0006 Flavors: 4 Flavors Water Access: Plumbed Finish: Black Door: Lit Refrigerant: R-134A Ice Bank: 18.00 lbs (8.165 kgs) Dispense: Push Button Legs: 4" Black Legs

# **Electrical & Capacity**

Volts	Amps	Watts	Cord Attached	Plug Type	8oz cups/hr 236ml cups/hr	Input H <sup>2</sup> O Temp.	Phase	# Wires plus Ground	Hertz
120	6	720	Yes	NEMA 5-15P	-	60°F (15.5°C)	1	2	60

# **Plumbing Requirements**

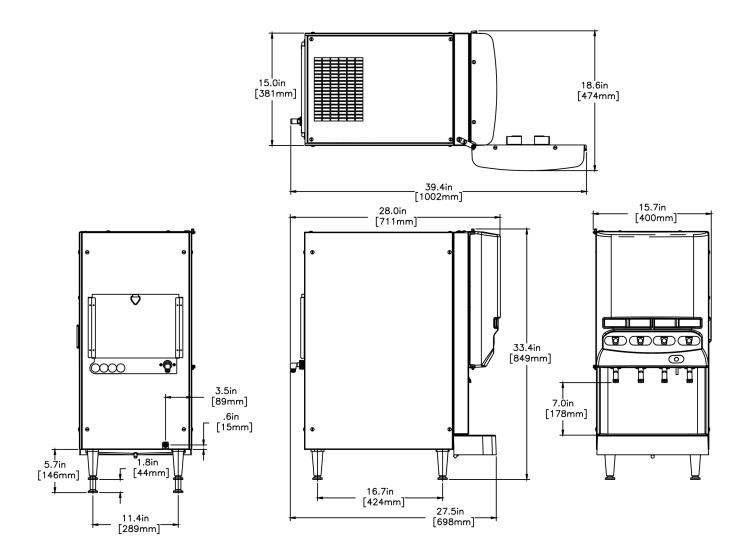
# **CAD** Drawings

PSI	kPa	Fitting Supplied	Water Flow Required (GPM)	2D	Revit	KLC
20-100	138-689	3/8" Male Flare Fitting	-	•		



BUNN® reserves the right to change specifications and product design without notice. Such revisions do not entitle

Created on: 12/05/2018



		Unit		Shipping					
	Width	Height	Depth	Width	Height	Depth	Weight	Volume	
English	15.7 in.	33.4 in.	28.0 in.	-	-	-	134.610 lbs	-	
Metric	39.9 cm	84.8 cm	71.1 cm	-	-	-	61.059 kgs	-	



# Related Products & Accessories: JDF-4S Lit Door(37300.0006)







# JDF-4S Lit Door

33.1" x 28.0" x 15.7" (84.1cm x 71.1cm x 39.9cm)



- Patented High Intensity Mixing System delivers consistent quality beverages in the cup cup after cup, from the top of the cup to the bottom of the cup
- 7" (17.8cm) cup clearance accommodates most juice containers
- Easy to program three size portion control dispense settings
- Quick dispense with 1.0 to 1.5oz (29.6 to 44.4ml) per second flow rate
- One dispenser delivers both frozen and ambient concemtrate products to maximize profitability by providing greater flexibility in product offerings
- Door Lock Standard
- Service friendly design makes set up and maintenance simple
- Burst Capacity: At rate of three 12 oz drink/min, 145 drinks before exceeding 41°F (75°F ambient and 75°F incoming water temp)
- Pumps and Mixes most 2+1 to 11+1 concentrates accurately and consistently, including 4+1 and 5+1 high viscosity concentrates
- LED lighted door graphics bring high visibility to front-of-house applications

Agency:



#### **Additional Features**

# **Specifications**

Product #: 37300.0023 Flavors: 4 Flavors Water Access: Plumbed Finish: Black Door: Lit Refrigerant: R-134A Ice Bank: 18.00 lbs (8.165 kgs) Dispense: Portion Control Legs: 4" Black Legs

# **Electrical & Capacity**

Volts	Amps	Watts	Cord Attached	Plug Type	8oz cups/hr 236ml cups/hr	Input H <sup>2</sup> O Temp.	Phase	# Wires plus Ground	Hertz
120	6	720	Yes	NEMA 5-15P	-	60°F (15.5°C)	1	2	60

# **Plumbing Requirements**

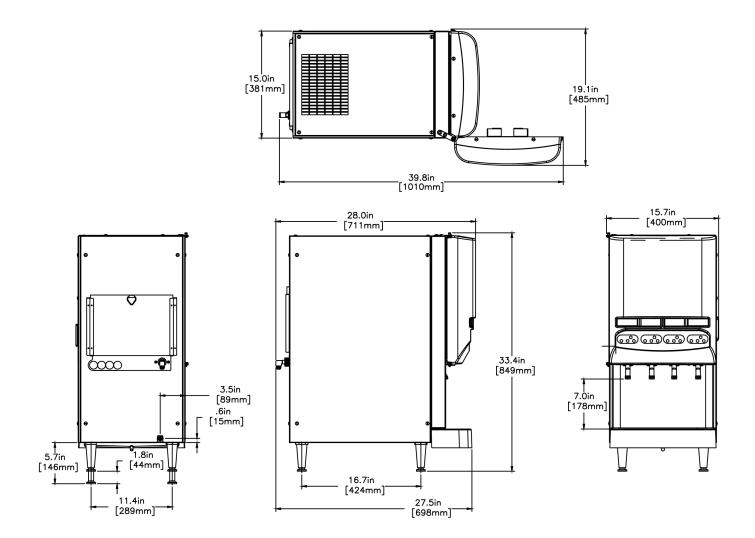
# **CAD** Drawings

PSI	kPa	Fitting Supplied	Water Flow Required (GPM)	2D	Revit	KLC
20-100	138-689	3/8" Male Flare Fitting	-	•		



BUNN® reserves the right to change specifications and product design without notice. Such revisions do not entitle

Created on: 12/05/2018



		Unit		Shipping					
	Width	Height	Depth	Width	Height	Depth	Weight	Volume	
English	15.7 in.	33.1 in.	28.0 in.	-	-	-	145.460 lbs	-	
Metric	39.9 cm	84.1 cm	71.1 cm	-	-	-	65.981 kgs	-	



# Related Products & Accessories: JDF-4S Lit Door(37300.0023)







# JDF-4S, 120V LIT PB W/4 SEG GFX

33.1" x 27.5" x 15.0" (84.1cm x 69.9cm x 38.1cm)



- Patented High Intensity Mixing System delivers consistent quality in the cup --- cup after cup, from the top of the cup to the bottom
- Includes variety-pack of eight displays: Apple Juice; Cranberry Juice; Grape Juice; Lemonade; Orange Juice; Pineapple Juice; Prune Juice; Iced Tea
- LED lighted door graphics bring high visibility to front-of-house applications
- One dispenser delivers both frozen and ambient products, to maximize profitability by providing greater flexibility in product offerings
- 18lb (8.2 kg) ice bank provides superior cold drink capacity
- Push Button Push-and-hold model. Can also be re-set for a single size portion dispense.
- 7" (17.8cm) cup clearance accommodates most juice containers
- Quick dispense with 1.0 to 1.5oz (29.6 to 44.4ml) per second flow rate
- · Door lock standard
- ADA compliant dispense switch kit model available for self-serve locations
- Service friendly design makes set up and maintenance simple
- Pumps and Mixes most 2+1 to 11+1 concentrates accurately and consistently, including 4+1 and 5+1 high viscosity concentrates

Agency:



#### **Additional Features**

# **Specifications**

Product #: 37300.0079 Flavors: 4 Flavors Water Access: Plumbed Finish: Black Door: Lit Refrigerant: R-134A Ice Bank: 18.00 lbs (8.165 kgs) Dispense: Push Button Dispense: Single Size Portion Control

#### **Electrical & Capacity**

Volts	Amps	Watts	Cord Attached	Plug Type	8oz cups/hr 236ml cups/hr	Input H <sup>2</sup> O Temp.	Phase	# Wires plus Ground	Hertz
120	6	720	Yes	NEMA 5-15P	-	60°F (15.5°C)	1	2	60

# **Plumbing Requirements**

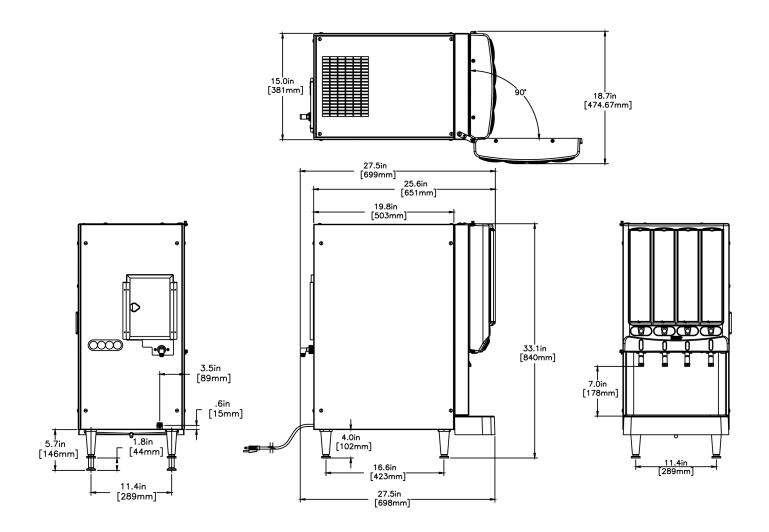
# **CAD** Drawings

PSI	kPa	Fitting Supplied	Water Flow Required (GPM)	2D	Revit	KLC
20-100	138-689	3/8" Male Flare Fitting	-	•		



BUNN® reserves the right to change specifications and product design without notice. Such revisions do not entitle

Created on: 12/05/2018



		Unit		Shipping						
	Width	Height	Depth	Width	Height	Depth	Weight	Volume		
English	15.0 in.	33.1 in.	27.5 in.	-	-	-	-	-		
Metric	38.1 cm	84.1 cm	69.9 cm	-	-	-	-	-		



Related Products & Accessories: JDF-4S, 120V LIT PB W/4 SEG GFX(37300.0079)







# JDF-4S, 120V LIT PC W/ 4 SEG GFX

33.1" x 27.5" x 15.0" (84.1cm x 69.9cm x 38.1cm)



- Patented High Intensity Mixing System delivers consistent quality in the cup --- cup after cup, from the top of the cup to the bottom
- Includes variety-pack of eight displays: Apple Juice; Cranberry Juice; Grape Juice; Lemonade; Orange Juice; Pineapple Juice; Prune Juice; Iced Tea
- LED lighted door graphics bring high visibility to front-of-house applications
- One dispenser delivers both frozen and ambient products, to maximize profitability by providing greater flexibility in product offerings
- 18lb (8.2 kg) ice bank provides superior cold drink capacity
- Portion Control dispense model: 3 dispense sizes can be set
- 7" (17.8cm) cup clearance accommodates most juice containers
- Quick dispense with 1.0 to 1.5oz (29.6 to 44.4ml) per second flow rate
- · Door lock standard
- ADA compliant dispense switch kit model available for self-serve locations
- · Service friendly design makes set up and maintenance simple
- Pumps and Mixes most 2+1 to 11+1 concentrates accurately and consistently, including 4+1 and 5+1 high viscosity concentrates

Agency:



# Additional Features

Remote Switches

# Specifications

Product #: 37300.0080 Flavors: 4 Flavors Water Access: Plumbed Finish: Black Door: Lit Refrigerant: R-134A Ice Bank: 18.00 lbs (8.165 kgs) Dispense: Push Button Dispense: Single Size Portion Control

#### **Electrical & Capacity**

Volts	Amps	Watts	Cord Attached	Plug Type	8oz cups/hr 236ml cups/hr	Input H <sup>2</sup> O Temp.	Phase	# Wires plus Ground	Hertz
120	6	720	Yes	NEMA 5-15P	-	60°F (15.5°C)	1	2	60

# **Plumbing Requirements**

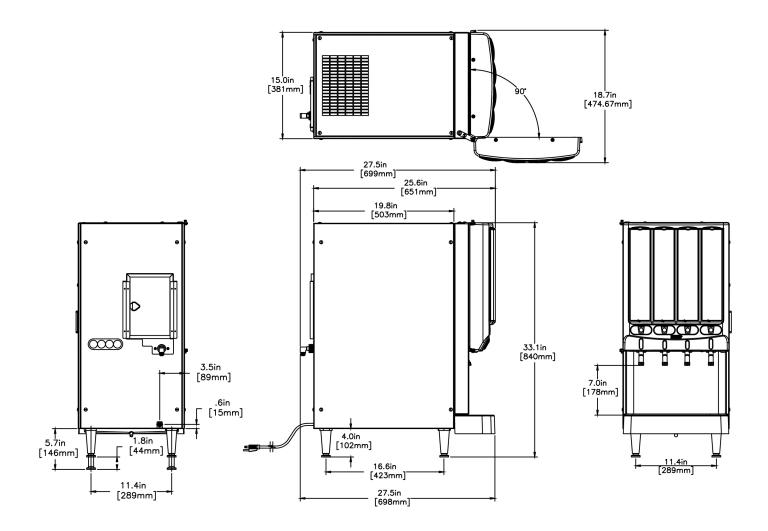
# **CAD** Drawings

PSI	kPa	Fitting Supplied	Water Flow Required (GPM)	2D	Revit	KLC
20-100	138-689	3/8" Male Flare Fitting	-	•		



BUNN® reserves the right to change specifications and product design without notice. Such revisions do not entitle

Created on: 12/11/2018



		Unit		Shipping						
	Width	Height	Depth	Width	Height	Depth	Weight	Volume		
English	15.0 in.	33.1 in.	27.5 in.	-	-	-	-	-		
Metric	38.1 cm	84.1 cm	69.9 cm	-	-	-	-	-		



Related Products & Accessories: JDF-4S, 120V LIT PC W/ 4 SEG GFX(37300.0080)





