

Combi steamer

Project
Item
Quantity
FCSI section
Approval
Date

Model

Convotherm 4 easyDial

- easyDial
- 11 slide rails
- Electrical
- **Boiler**
- Right-hinged door



Key features

- ACS+ operating modes: Steam, combi-steam, hot air
- ACS+ extra functions:
 - Crisp&Tasty 5 moisture-removal settings
 - BakePro 5 levels of traditional baking
 - HumidityPro 5 humidity settings
 - Controllable fan 5 speed settings
- easyDial: all functions are set in one operating level
- Semi-automatic cleaning system
- HygienicCare
- USB port integrated in the control panel
- TriColor indicator ring indicates the current operating status
- Steam generated by high-performance boiler outside the cooking chamber
- Right-hinged door
- KNLZ listed for ventless operation, local codes prevail as in NFPA 96-1994

Standard features

- ACS+ (Advanced Closed System +) operating modes:
 - Steam (86-266°F) with guaranteed steam saturation
 - Combi-steam (86-482°F) with automatic humidity adjustment
 - Hot air (86-482°F) with optimized heat transfer
- HygienicCare food safety provided by antibacterial surfaces:
 - easyDial control panel
 - Door handle and recoil hand shower
- easyDial user interface:
 - Convotherm Dial (C-Dial) central control unit
 - Digital display
 - Retherming function retherm products to peak quality
 - 99 cooking profiles each containing up to 9 steps
- Multi-point core temperature probe
- Door handle with safety latch and slam function
- Data storage for HACCP and pasteurization figures
- Preheat and Cool down function

Options

- ConvoClean fully automatic cleaning system with optional single-dose dispensing
- Steam and vapor removal built-in condenser (upon request)
- Disappearing door more space and added safety (see page 2)
- Marine version (see separate data sheet)
- Ethernet port (LAN)
- Available in various voltages
- Sous-vide probe, external connection
- Core temperature probe, external connection

Accessories

- ConvoLink HACCP and cooking-profile management PC software
- Signal tower indicates the operating status from a distance
- Banquet system (optionally as a package or individually): Plate rack, mobile shelf rack, transport trolley, thermal cover
- Equipment stands in various sizes and designs
- Racks for cooking and baking
- Stacking kits
- Cleaning products for the fully automatic ConvoClean cleaning system and the semi-automatic cleaning system

Commercial combination oven with integral systems for limiting the emissions of grease





Manıtowoc



This product conforms to the ventless operation recommendations set forth by NFPA96 using EPA202 test method



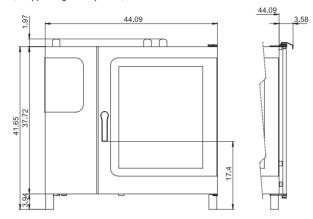
Dimensions

Weights

Views

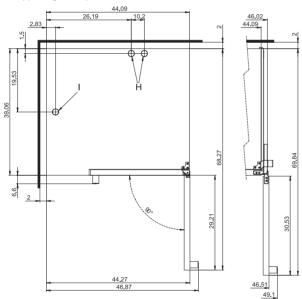
Front view

(disappearing door optional)



View from above with wall clearances

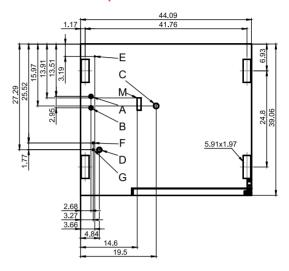
(disappearing door optional)



Installation requirements

Max. absolute appliance inclination during max. 2° (3.4%) operation*

Connection positions



- **A** Water connections (for boiler)
- **B** Water connections (for cleaning, recoil hand shower)
- C Drain connection (2" I. D.)
- **D** Electrical connection
- E Electrical ground
- F Rinse-aid connection
- **G** Cleaning-agent connection
- **H** Air vent (2" I. D.)
- I Ventilation port
- M Safety overflow 3.2" x 1"

Dimensions and weights

Dimensions including packaging

Width x Height x Depth	53" x 50.4" x 44.9"
Weight	
Net weight without options* / accessories	412 lbs
Packaging weight	77 lbs
Safety clearances**	
Rear	2 "
Right (right-hinged door)	2 "
Right (disappearing door pushed back)	5 "
Left (18" clearance recommended for servic	e) 2 "
Top***	20"

^{*} Max. weight of options: 46 lbs.

 $[\]mbox{\ensuremath{^{\ast}}}$ Adjustable appliance feet as standard.

^{**} Minimum clearance from heat sources: 20".

 $[\]ensuremath{^{***}}$ Depends on the type of exhaust system and the ceiling's characteristics.



Capacity

Electrical specifications

Water

Loading capacity

Max. number of food containers [Unit has 11 slide rails; rail spacing 2.68" max.] Steam table pans (12"x20"x1") 20 Steam table pans (12"x20"x2.5") 20 Wire shelves, full size (20"x26") 10 Sheet pans, full size (18"x26")* 10 Sheet pans, half size (12"x20")* 20 Frying baskets, half size (12"x20") 20 Plates (optional plate rack) 48 Max. loading weight 220 lbs

33 lbs

194°F / 90°C

* Wire shelves required.

Per combi steamer Per shelf level

Electrical supply

Conductor insulation rating

208V 3PH 60Hz / 240V 3PH 60Hz *	
Rated power consumption	27.4 / 36.3 kW
Rated current	76.1 / 87.5 A
Power supply wire gauge	3/2 AWG
Conductor insulation rating	194°F / 90°C
440V 3PH 60Hz / 480V 3PH 60Hz *	
Rated power consumption	28.2 / 33.4 kW
Rated current	37.0 / 40.3 A
Power supply wire gauge	8/6 AWG

^{*} Prepared for connection to an energy optimizing system.

Water connections

CUT MA /
. GHT-M (garden hose e appliance is designed ent hookup to the that uses a connect- n a minimum diameter
1.5 - 6 bar
ookup (recommend- waste trap
es elbow-shaped as
")

Water quality

Water connection A* for boiler,	
Water connection B* for cleaning, recoil hand showe	r

Water connection B* for cleaning, recoil hand shower		
General requirements	Drinking water, typically untreated water	
TDS	70 - 360 ppm	
Hardness	70 - 360 ppm (4 - 21 gpg)	
pH value	6.5 - 8.5	
Cl ⁻ (chloride)	max. 60 ppm	
Cl ₂ (free chlorine)	max. 0.2 ppm	
SO ₄ ²⁻ (sulfate)	max. 150 ppm	
Fe (iron)	max. 0.1 ppm	
SiO ₂ (silica)	max. 13 ppm	
NH ₂ Cl (monochloramine)	max. 0.4 ppm	
Temperature	max. 104°F / max. 40°C	

^{*} See connection positions diagram, p. 2.

NOTICE: The owner/operator/purchaser must ensure that the water quality requirements are met. Otherwise the original equipment warranty is void.



Emissions

Water consumption

Accessories

Emissions

Heat emission

Latent 6100 BTU/h
Sensitive 7400 BTU/h

Drain temperature max. 140°F / 60°C

Decibel rating max. 70 dBA

Water consumption

Water connections A, B

Average consumption for cooking**	2.32 gph
Required flow rate	3.96 gpm

^{**} Incl. water required for cooling the wastewater.

NOTICE: See connection positions diagram, p. 2.

ACCESSORIES

(For more detailed information, please refer to the Accessories brochure.)

Stacking kit

Combination allowed 6.20 on 10.20

If combining two electrical units

Select the "stacking kit for Convotherm 4 electrical units"

If combining one electrical unit and one gas unit in a stacking kit

Select the "stacking kit for Convotherm 4 electrical units" if:

Bottom combi steamer EB/ES
Top combi steamer GB/GS

Select the "stacking kit for Convotherm 4 gas units" if:

Bottom combi steamer GB/GS
Top combi steamer EB/ES

Equipment stand

Standard support surface height 26.38"

Please note

- Please refer to the Installation manual for further technical data and for instructions on installation and setup.
- Convotherm reserves the right of design improvement or modification, as warranted.
- There are numerous federal, national and local laws, regulations and standards. It is the responsibility of the owner and installer to observe these laws, regulations and standards (e.g. fire regulations and health and safety standards).
- Convotherm combi steamers are built to comply with the applicable standards for manufacturers.

KNLZ Update 2017

978836_04 ENG_USA 85/15. © 2015 Manitowoc. Please note that the product is being continuously improved and that, as a result, these specifications are subject to change without notice





Combi steamer

Project
Item
Quantity
FCSI section
Approval
Date

Model

Convotherm 4 easyDial

- easyDial
- 11 slide rails
- Electrical
- Injection/Spritzer
- Right-hinged door





Key features

- ACS+ operating modes: Steam, combi-steam, hot air
- ACS+ extra functions:
 - Crisp&Tasty 5 moisture-removal settings
 - BakePro 5 levels of traditional baking
 - HumidityPro 5 humidity settings
 - Controllable fan 5 speed settings
- easyDial: all functions are set in one operating level
- Semi-automatic cleaning system
- HygienicCare
- USB port integrated in the control panel
- TriColor indicator ring indicates the current operating status
- Steam generated by injecting water into the cooking chamber
- Right-hinged door
- KNLZ listed for ventless operation, local codes prevail as in NFPA 96-1994

Standard features

- ACS+ (Advanced Closed System +) operating modes:
 - Steam (86-266°F) with guaranteed steam saturation
 - Combi-steam (86-482°F) with automatic humidity adjustment
 - Hot air (86-482°F) with optimized heat transfer
- HygienicCare food safety provided by antibacterial surfaces:
 - easyDial control panel
 - Door handle and recoil hand shower
- easyDial user interface:
 - Convotherm Dial (C-Dial) central control unit
 - Digital display
 - Retherming function retherm products to peak quality
 - 99 cooking profiles each containing up to 9 steps
- Multi-point core temperature probe
- Door handle with safety latch and slam function
- Data storage for HACCP and pasteurization figures
- Preheat and Cool down function

Options

- ConvoClean fully automatic cleaning system with optional single-dose dispensing
- Steam and vapor removal built-in condenser (upon request)
- Disappearing door more space and added safety (see page 2)
- Marine version (see separate data sheet)
- Ethernet port (LAN)
- Available in various voltages
- Sous-vide probe, external connection
- Core temperature probe, external connection

Accessories

- ConvoLink HACCP and cooking-profile management PC software
- Signal tower indicates the operating status from a distance
- Banquet system (optionally as a package or individually): Plate rack, mobile shelf rack, transport trolley, thermal cover
- Equipment stands in various sizes and designs
- Racks for cooking and baking
- Stacking kits
- Cleaning products for the fully automatic ConvoClean cleaning system and the semi-automatic cleaning system

Commercial combination oven with integral systems for limiting the emissions of grease

This product conforms to the ventless operation recommendations set forth by NFPA96 using EPA202 test method





Manıtowoc



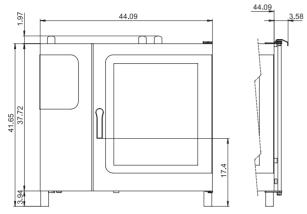
Dimensions

Weights

Views

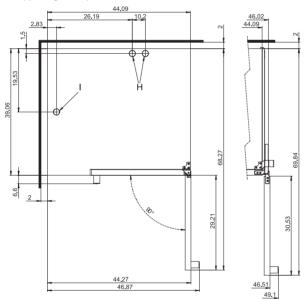
Front view

(disappearing door optional)



View from above with wall clearances

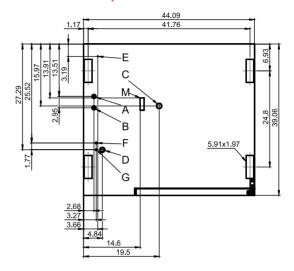
(disappearing door optional)



Installation requirements

Max. absolute appliance inclination during max. 2° (3.4%) operation*

Connection positions



- **A** Water connections (for water injection)
- **B** Water connections (for cleaning, recoil hand shower)
- C Drain connection (2" I. D.)
- **D** Electrical connection
- **E** Electrical ground
- F Rinse-aid connection
- **G** Cleaning-agent connection
- **H** Air vent (2" I. D.)
- I Ventilation port

Width x Height x Depth

M Safety overflow 3.2" x 1"

Dimensions and weights

Dimensions including packaging

Weight	
Net weight without options* / accessories	379 lbs
Packaging weight	77 lbs
Safety clearances**	
Rear	2 "
Right (right-hinged door)	2 "

53" x 50.4" x 44.9"

Right (right-hinged door)	2 "
Right (disappearing door pushed back)	5 "
Left (18" clearance recommended for service)	2 "
Top***	20"

^{*} Max. weight of options: 46 lbs.

^{*} Adjustable appliance feet as standard.

^{**} Minimum clearance from heat sources: 20".

^{***} Depends on the type of exhaust system and the ceiling's characteristics.



Capacity

Electrical specifications

Water

Loading capacity

Max. number of food containers		
[Unit has 11 slide rails; rail spacing 2.6	8" max.]	
Steam table pans (12"x20"x1")	20	
Steam table pans (12"x20"x2.5")	20	
Wire shelves, full size (20"x26")	10	
Sheet pans, full size (18"x26")*	10	
Sheet pans, half size (12"x20")*	20	
Frying baskets, half size (12"x20")	20	
Plates (optional plate rack)	48	

Max. loading weightPer combi steamer

Per combi steamer	220 lbs
Per shelf level	33 lbs

^{*} Wire shelves required.

Electrical supply

208V	3PH	60Hz /	240V	3PH	60Hz *
------	-----	--------	------	------------	--------

440V 3PH 60Hz / 480V 3PH 60Hz *

Rated power consumption	28.2 / 33.4 kW
Rated current	37.0 / 40.3 A
Power supply wire gauge	8/6 AWG
Conductor insulation rating	194°F / 90°C

^{*} Prepared for connection to an energy optimizing system.

Water connections

Water supply	
Water supply	Two 3/4" I. D. GHT-M (garden hose adapter). The appliance is designed for a permanent hookup to the water supply that uses a connecting hose with a minimum diameter of 1/2"
Flow pressure	22 - 87 PSI / 1.5 - 6 bar
Drain	
Drain version	Permanent hookup (recommended) or funnel waste trap
Туре	2" I. D. (comes elbow-shaped as standard)
Slope for drainpipe	min. 3.5% (2°)

Water quality

Water connection A* for water injection

General requirements	Drinking water, typically treated

water

(install a water treatment system if necessary)

70 405

TDS 70 - 125 ppm

Hardness 70 - 125 ppm (4 - 7 gpg)

Water connection B* for cleaning, recoil hand shower

General requirements Drinking water, typically untreated

water

TDS 70 - 360 ppm

Hardness 70 - 360 ppm (4 - 21 gpg)

Water connections A, B*

pH value 6.5 - 8.5Cl⁻ (chloride) max. 60 ppm

Cl₂ (free chlorine) max. 0.2 ppm SO_4^{2-} (sulfate) max. 150 ppm

Fe (iron) max. 0.1 ppm SiO_2 (silica) max. 13 ppm NH_2CI (monochloramine) max. 0.4 ppm

Temperature max. 104°F / max. 40°C

NOTICE: The owner/operator/purchaser must ensure that the water quality requirements are met. Otherwise the original equipment warranty is void.

^{*} See connection positions diagram, p. 2.



Emissions

Water consumption

Accessories

Emissions

6100 BTU/h
7400 BTU/h
max. 140°F / 60°C
max. 70 dBA

Water consumption

Water connection	n A*
------------------	------

Average consumption for cooking	1.95 gph
Required flow rate	0.16 gpm
Water connections A, B	
Average consumption for cooking**	2.93 gph
Required flow rate	3.96 gpm

^{*} Values intended as guide for specifying the water treatment system.

NOTICE: See connection positions diagram, p. 2.

ACCESSORIES

(For more detailed information, please refer to the Accessories brochure.)

Stacking kit

Com	bination a	llowed	6.20 on 10.20	

If combining two electrical units

Select the "stacking kit for Convotherm 4 electrical units"

If combining one electrical unit and one gas unit in a stacking kit

Select the "stacking kit for Convotherm 4 electrical units" if:			
Bottom combi steamer	EB/ES		
Top combi steamer	GB/GS		
Select the "stacking kit for Convotherm 4 gas units" if:			
Bottom combi steamer	GB/GS		
Ton combi steamer	FR/FS		

Equipment stand

Standard support surface height 26.38"

- Please refer to the Installation manual for further technical data and for instructions on installation and setup.
- Convotherm reserves the right of design improvement or modification, as warranted.
- There are numerous federal, national and local laws, regulations and standards. It is the responsibility of the owner and installer to observe these laws, regulations and standards (e.g. fire regulations and health and safety standards).
- Convotherm combi steamers are built to comply with the applicable standards for manufacturers.

KNLZ Update 2017

975834_04 ENG_USA 05/15. © 2015 Manitowoc. Please note that the product is being continuously improved and that, as a result, these specifications are subject to change without notice



^{**} Incl. water required for cooling the wastewater.