

# "SPLASH PROOF" ELECTRIC TABLE TYPE, ROUND, 15 GALLON (56 LITER)

Project
Item
Quantity
FCSI Section 11400
Approved
Date

## Models



Shown with optional Support Stand (ST28)



# **Short Form Specifications**

Shall be CLEVELAND, Round Tilting Skillet, Model SET-15; \_ \_\_ KW \_\_\_ \_\_ Volts, 15 Gallon Capacity (56 liters). Complete with: Thermostatic and Safety Controls; Bead Blasted Cooking Surface; Lift-Off Cover with adjustable Vent. All Stainless Steel Construction.

### Standard Features

- High Efficiency Heating System with even heat distribution via Heating Elements cast into Aluminum, covering entire pan
- Cooking Surface Guaranteed against warping
- · Splash Proof
- · Bead Blasted Cooking Surface resists sticking
- Adjustable, Thermostat Controlled Temperature from 175°F to 425°F
- Fast Heat-Up and Recovery Time
- Balanced Design Permits Easy Tilting; with left or right mounted Tilt Handle
- All Stainless Steel Construction for durability and easy cleaning
- · Lift-Off Cover with Adjustable Vent
- · Sanitary Base Mounting for Table Top Installation
- · Standard 208 or 240 Volts, 60 Hz, 3 Phase, 3 Wire
- Self-Locking Marine Type Tilt Mechanism: Prevents accidental
- Typical approvals include UL, CSA, CE and NSF

## **Options & Accessories**

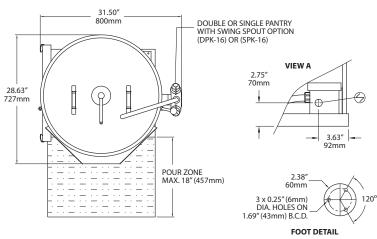
- Perforated Pasta Basket (BS-SET15)
- Double or Single Pantry with Swing Spout (DPS) or (SPS
- Faucet Bracket (FBSL)
- · Poaching Pan (PPR)
- · Vegetable Steamer (VS)
- 4" Stainless Steel Legs with adjustable feet (LTKS)
- Stainless Steel Support Stands (ST28) with Sliding Drain Drawer and Splash Screen
- Food Strainer (FS-15-5)
- 240 Volts, 60 Hz, 3 Phase (VOSK1)
- 380/415 Volts, 50 Hz, 3 Phase For Export (VOSK2)
- 440/480 Volts, 60 Hz, 3 Phase (VOSK3)
- Single Phase Option (SPH)

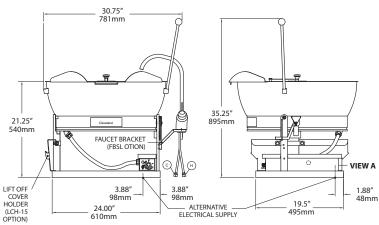


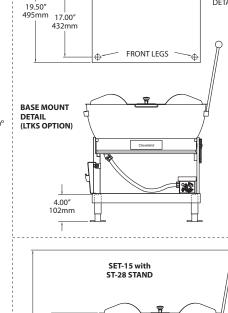


#### **CAPACITIES**

In 4 oz. servings. Other sizes may be calculated. 15 gallons / 56 Liters ...... 480







\_ 24.00"\_ 610mm

21.50"

REAR LEGS

1.25" 32mm

1.25"

32mm

FOOT

#### SPECIFICATIONS:

	ELECTRICAL SUPPLY:											
SET-15	208 V			240 V			220/380 V			240/416 V		
15 GAL (56 L )	KW	AMPS 1PH	AMPS 3PH	KW	AMPS 1PH	AMPS 3PH	KW	AMPS 1PH	AMPS 3PH	KW	AMPS 1PH	AMPS 3PH
	7.4	35.4	20.5	7.8	32.7	18.9	6.5	N/A	10	7.8	N/A	11
DUAL VOLTACE OF 200/200 V CHOWN ON CHART REQUIRE A A WIRE 2 RU ELECTRICAL CURRIN												

DUAL VOLTAGE OF 220/380 V SHOWN ON CHART REQUIRE A 4 WIRE, 3 PH ELECTRICAL SUPPLY

API	PROV	ALS	CLEARANCE:
UL	CSA	NSF	RIGHT: 4" (102mm) LEFT: 4" (102mm)
1	1	1	REAR: 0.5" (13mm)

(H) HOT WATER: © COLD WATER: PIPING: 1/2" NPT (DOUBLE) PIPING: 3/8" COPPER TUBE (SINGLE) ELECTRIC POWER CONNECTION

Shipping Weights & Dimensions

Weight - 195 lbs Width - 34" Depth - 34" Height - 34"

53.00" 1346mm

39.00" 991mm

17.63" 448mm

Cleveland Range reserves right of design improvement or modification, as warranted.

Many regional, state and local codes exist and it is the responsibility of the owner and installer to comply with the codes.

Cleveland Range equipment is built to comply with applicable standards for manufacturers. Included among those approval agencies are U.L., NSF, CGA, CSA, ETL and others.

(NOT TO SCALE)

18301 St. Clair Street Cleveland, OH 44110 Tel 1.888.417.5462 Fax 1.800.285.9511

Email info@clevelandrange.com

www.clevelandrange.com

Section 9, Page 4 08 / 2017



28.13" 714mm