

# 23 CU. FT. REACH-IN FREEZER





### KCBM23FSE - 738004

Fin & Tube Condenser improves performance in high temperature environments

**Automatic Defrost Cooling System** provides worry-free performance

3/4 HP Compressor

**Stainless Steel Exterior & Interior** 

**Electronic Control** 

**External Temperature Display** 

**Removable Door Gasket** 

**Adjustable Shelves** 

**Self-Closing Door** with 90-degree stay-

open feature

**Lock & Key** protects the contents

of the unit

Heavy Duty Casters
Field Reversible Door\*







<sup>\*</sup> Requires purchase of Door Reversing Kit.



#### **Electronic Digital Temperature Control**

Quick set digital control and display for easy monitoring.

#### **Stainless Steel Interior**

Durable and easy to clean for daily commercial use.

#### **Vinyl Heavy Duty Adjustable Shelves**

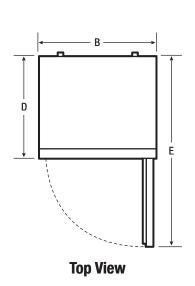
Shelves that are easy to handle and keep clean.

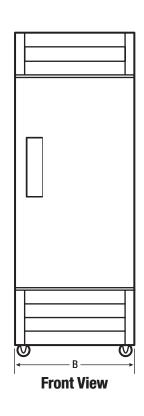
#### TECHNICAL SPECIFICATIONS

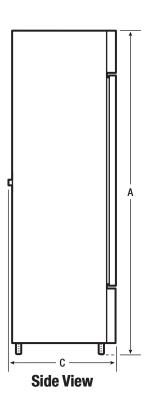
MODEL	KCBM23FSE
Product Line	Freezer
Capacity (Cu. Ft.)	23.0
Condenser Type	Fin & Tube
Automatic Defrost Cooling System	Yes
Compressor Horsepower	3/4
Exterior Finish	Stainless Steel (430)
Interior Finish	Stainless Steel (304)
Shelves (Number/Type)	3/Vinyl-Coated Steel
Control	Electronic
Temperature Display Location	External
Temperature Range	-7 to 10°F
Voltage Rating	115V/60Hz
Run Amps	8.3
Plug Type	NEMA 5-15P
Shipping Weight (Lbs.)	358
Warranty	3 Year/5 Year



# 23 CU. FT. REACH-IN FREEZER









	EXIENION	DIMENSIONS	
10	eiaht <b>A</b> (Includi	ing Casters)	

Height A (Including Casters)	83"
Width B	29"
Overall Depth (Including Door & Handle) C	32"
Cabinet Depth <b>D</b>	29-1/2"
Depth (with Door 90° Open) E	58-1/2"

CERTIFICATIONS AND APPROVALS		
ENERGY STAR® Qualified	Yes	
Safety Certification	ETL	
Sanitation Certification	ETL	

## POPULAR PARTS

Shelf	5304492224
Shelf Rail	5304492223
Door Reversing Kit	5304493445
Pan Rack Kit	5304500994