

IMPERIAL.

Model Numbers ICMA-36-E



Chrome plated heavy duty rack.



Durable cast aluminum control knobs with a heat protection, Valox<sup>™</sup> grip.



ELECTRIC ELEMENT - Two 3 KW incoloy heating elements.

- 208 and 240 volts, 3 phase operation.
- Independent left and right heating zones maximize function and performance.

BROILER RACK - Chrome plated heavy duty rack.

- Loads and unloads easily.
- Full width, large capacity for high production in peak hours.
- Rack easily lifts out for cleaning.

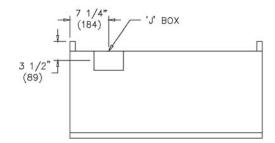
EXTERIOR FEATURES - Stainless steel front, sides and top.

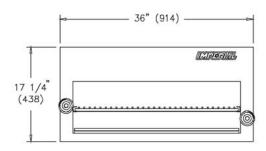
- Welded and polished stainless steel seams.
- Control knobs are durable cast aluminum with cool-to-the-touch grip.
- Mounts over IR and IHR Imperial ranges with mounting accessory.
- Can be wall or counter mounted.
- One year parts and labor warranty.

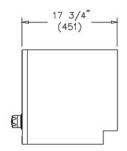












## ELECTRIC CHEESEMELTER BROILER

	WIDTH		ELEN	ELEMENTS		SHIP WEIGHT		
MODEL	INCHES	(MM)	KW	NUMBER OF	(KG)	LBS		
ICMA-36-E	36"	(914)	3 KW each	2	(75)	162		
Measurements in ( ) are metric equivalents.								

MODEL	DIMENSIONS	CRATED DIMENSIONS
ICMA-36-E	36" w x 17-3/4" d x 17-1/4" h	38" w x 20" d x 21" h
	(914 x 451 x 438 mm)	(965 x 508 x 533 mm)

36" WIDE RANGES ELECTRICAL REQUIREMENTS							
Model	Total KW	Volts	Ph	Amps			
ICMA-36-E	6	208	3	22			
	6	240	3	19			

## OPTIONS AND ACCESSORIES

- Wall mounting kit

- 4" (102 mm) leg kit for counter mounting
- Reinforcement channels for range mount



## CLEARANCE REQUIREMENTS

For use only on non-combustible surfaces. Legs are required for counter top installation. Provide 0" clearance from non-combustible surfaces and 8" (203 mm) from combustible surfaces.



1128 Sherborn Street Corona, CA 92879 800.343.7790 Ph: 951.281.1830 Fx: 951.281.1879 www.imperialrange.com E-mail: imperialsales@imperialrange.com

© 2015 Imperial Commercial Cooking Equipment

Printed in the U.S.A.