






**SERVING THE FOOD INDUSTRY SINCE 1951** 

# 12-KG/26.5-LBS CAPACITY ICE MAKER

Item: 37864

Model: IC-CN-0012



- **I ENERGY EFFICIENT**
- LICE THICKNESS IS ADJUSTABLE
- **I CONVENIENT TO OPERATE**
- **EASY TO INSTALL**









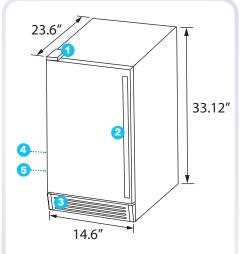




## **ICE MAKERS**

#### 12-KG/26.5-LBS CAPACITY ICE MAKER





- 1. Door hinge. Changing the door swing anytime at ease
- 2. Stainless steel handle
- 3. Front louver panel
- 4. Water inlet
- 5. Drain outlet

TECHNICAL SPECIFICATION

#### Features:

- Finish: Black Painting cabinet
- Body: foaming body and door
- Stainless steel door and handle
- Come with an ice scoop
- Produces ice cube shape
- Ice making type: Water-flow
- Max. 26.5 lbs. ice storage
- Reversible door for your preference
- Excellent insulation to maintain cool temperature
- Condenser Unit: air-cooled



37864

IC-CN-0012

12 kg/ 26.5 lbs

Cube

115V / 60Hz / 1Ph

210w

3A - 3.6A

R134a

37 kg/81.6 lbs.

46 kg/ 101.4 lbs.

14.6" x 23.6" x 33.12"/ 370 x 600 x 842 mm

16.25" x 26.12" x 39.4"/ 413 x 665 x 1000 mm

**CUBE SHAPE** Adjustable Thickness

### **ITEM NUMBER MODEL** 20 kg/ 44 lbs. per day MAX. PRODUCTION MAX. ICE STORAGE **ICE SHAPE ELECTRICAL POWER**


**CURRENT REFRIGERANT** WEIGHT **PACKAGING WEIGHT** 

NEMA 125 VAC / 15 AMP

**DIMENSIONS** 

**PACKAGING DIMENSIONS** 









CONTROL PANEL











ephone: 1-800-465-0234 Fax: (905) 607-0234 Email: sales@omcan.com Website: www.omcan.com















