59" SHELDON ACRYLIC FREESTANDING TUB

Cat. No. ATFRECN59EIG-XX





L: 59" W: 31-1/2" H: 24"

Water depth: 19" to top of tub Water depth: 15-½" to overflow Overflow hole diameter: 3" x 1/2" Center of drain to back of rim: 15-3/4"

Bottom of drain to floor: 3" Bathing well to floor: 4-5/8"

Sitting area: 19"

The following is recommended for ATFRECN59EIG-WH:

•Faucets: part # 7082, or #7088

Rigid, freestanding supplies: part #4502
Freestanding filler: part #7902 or #7934

(Supplies included with filler)



For easier installation we recommend use of 5598-ITD Easy Install Rough In Kit

Gallon Capacity with OF: 63 Shipping Weight: 137 lbs. Empty Weight: 77 lbs.

Filled Weight with OF: 603 lbs.

Features:

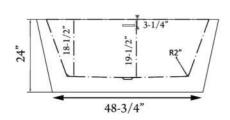
- ► Acrylic construction for lighter weight
- ► Sleek contemporary design
- ▶ Drain and overflow covers included (available in 6 finishes)
- ► Rim measurement: 3-3/8"
- ► Overflow slot with integrated drain
- ► Drain included
- ►IAPMO certified
- No faucet holes
- ► Includes build-in adjusters
- ► Angle slope of tub: 67°
- ► Tub is thoroughly inspected before shipment
- ► Option to add insulation between tub walls available

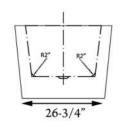
Finishes:

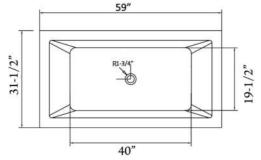
WT White

CP Polished ChromeBN Brushed NickelPN Polished NickelORB Oil Rubbed BronzePB Polished Brass

Custom Colors Available (inside of tub is always white enamel): Painted bathtubs are considered "special order" and are not returnable







Dimensions of fixture are nominal and specifications subject to change without notice.