A1000 FLEX

You no longer need to choose! The A1000 Flex combines the best of both worlds with espresso-based beverages and freshly-brewed coffee in one machine. With integrated features such as the FoamMaster™ milk system for perfectly foamed or steamed milk and our patented iQFlow™ technology that delivers superior coffee extraction, creating the perfect beverage is at your fingertips. The optional Flavor Station allows you to select from up to 6 different flavors to customize your drink. The 10.4inch intuitive and configurable touch screen with video and audio capabilities, makes the A1000 Flex a state-of-the-art coffee machine that can always be relied on. The A1000 Flex is easy to maintain with the CleanMaster[™] automatic milk cleaning system. Simply follow the prompts on the display to activate the cleaning process.



iQFlow™ the groundbreaking technology that extracts more flavor for unrivaled in-cup-quality

TOUCH SCREEN 10.4-inch display with incredibly simple operating concept and attractive product

presentation

FOAMMASTER™ module integrated as standard for perfect foam, every time

RECOMMENDED DAILY OUTPUT

Cups per Day: Up to 300

CLEANMASTER Fully automatic cleaning process meeting

highest hygiene standards



MAKE IT WONDERFUL

YOUR A1000 FLEX: CONFIGURED TO YOUR PREFERENCES

A 1000 FLEX FEATURES

- One pre-set espresso bean hopper & grinder: 2.6 lbs., lockable (position: rear left)
- One pre-set coffee bean hopper (House Blend) & grinder: 2.6 lbs., lockable (position: rear right)
- One pre-set coffee bean hopper (Single-Origin) & grinder: 1.3 lbs., lockable (position: front left)
- One chocolate powder dosing system: 1.3 lbs., lockable (position: front right)
- Cup sensor
- iQFlow[™]
- Automatic height-adjusting dispensing outlet

Optional Features:

- Coffee grounds chute

Special Order:

- Autosteam Pro (S3) steam wand (automatic milk foaming)

2 MILK AND CLEANING SYSTEM

- FoamMasterTM (FM): hot and cold milk and milk foam, individually adjustable consistency, integrated cleaning system
- CleanMaster (CM): fully automatic cleaning system with integrated cleaning cartridge and integrated cleaning tank. For outstanding hygiene and unbeatable simplicity, efficiency, and convenience.

Milk Capacity:

- 2 x 1 gallon, 2 x 4 liter container or 1 x 10 liter container

FLAVOR STATION

- Automatic dosing station for up to six flavors.

4 ACCOUNTING SYSTEM

 Can be used for various payment methods, Mastercard or Visa cards, Apple Pay and NFC (near field communication) payment methods

CUP WARMER

- With four heatable trays.





MAKE IT WONDERFUL

Franke Kaffeemaschinen AG cs-info.ch@franke.com

Franke Coffee Systems GmbH cs-info.de@franke.com

Franke Coffee Systems Americas cs-customerservice.us@franke.com

UT12

Franke Coffee Systems UK sales@Frankecoffeesystems.co.uk

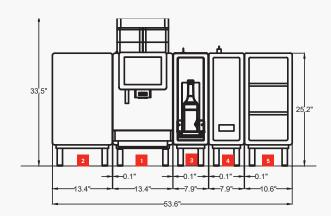
800.310.5710 coffee.franke.com

TECHNICAL DATA

MACHINE MODEL

A 1000 Flex FM CM Electrical Connection Dimensions Weight (empty)

200-220V (30 A) 13.4 in/ 33.5 in/ 23.6 in (W/H/D) 220 lbs (FM CM incl. SU12 CM)



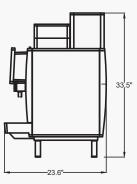


WATER QUALITY REQUIREMENTS

| Aroma | |
|----------------|--|
| Color | |
| Total Hardness | |

Carbonate hardness

Acid content/ph value Chlorine content TDS (Total dissolved solids) Electrical conductivity Iron Content Water pressure Flow rate Water temperature Fresh and pure taste, with no perceptible aroma Clear 70 - 140 ppm (mg/l) 4-8 gpg 3 - 6° dH CH (carbonate hardness) 50 - 105 ppm (mg/l) 6.5 - 7.5 pH < 0.5 mg/l < 30 mg/l 30 - 150 ppm (mg/l) 50 - 200 μ S/cm (microsiemens) < 0.3 mg/l 80 - 800 kPa (0.8 - 8 bar) > 0.1 l/sec < 25°C



WATER CONNECTION AND DRAIN

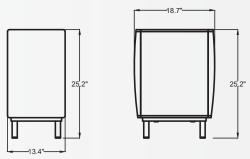
Water connection Drain hose 3/8" compression fitting, L = 59 in 2x Dia = 0.75 in, L - 78.7 In

ADD-ON UNITS

² REFRIGERATION UNIT Electrical connection Dimensions Weight (empty) Colors

SU12 CM (12 I) 120V (15 A) 13.4 in/ 25.3 in/ 18.7 in (W/H/D) approx. 57 lbs

Black









³ FLAVOR STATION

Electrical connection Dimensions Weight (empty) Colors

4 ACCOUNTING SYSTEM

Accounting systems

Electrical connection

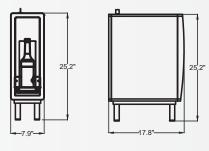
Dimensions

Dimensions

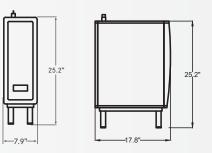
Colors

Weight (empty) Colors

FS6 120V (10 A) 7.9"/ 25.2 in/ 17.8 in (W/H/D) approx. 48 lbs Black















ACCOUNTING SYSTEM AC125CL Accounting systems Electrical connection Weight (empty)

AC 200

Black

120V (10 A)

approx. 40 lbs

Cashless payment system

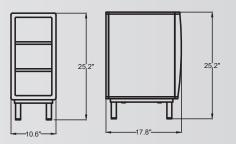
7.9 in / 25.2 in / 17.8 in

Cashless payment system 120V (10 A) 5 in x 6 in x 12 in 4 lbs Black

ADD-ON UNITS

⁵ CUP WARMER

Electrical connection Dimensions Weight (empty) Compatible with Colors **CW** 120V (15 A) 10.6 in x 25.2 in x 17.9 in 44 lbs A 1000 FM CM Black







ETL LISTED CONFORMS TO UL STD 197 CERTIFIED TO CSA STD C22.2 NO 109



CONFORMS TO NSF STD 4

Intertek