

classic car interior trim

TRIUMPH TR2/3/3A/3B TRIM CATALOGUE

ISSUE DATE: MARCH 2016







EASTLANDS INDUSTRIAL ESTATE, LEISTON, SUFFOLK. IP16 4LL. TEL: 0044 (0) 1728 832880 FAX: 0044 (0) 1728 832810 WEB SITE: www.newtoncomm.co.uk E-MAIL: sales@newtoncomm.co.uk

BRIEF HISTORY OF TR2-3

Produced by The Standard Motor Company as a development of the unsuccessful TR1/20T prototype, introduced at the 1952 London Motor Show. The TR2 was launched in 1953 and is regarded as the first of the true Triumph sports cars. The pressed steel body was mounted on a ladder type chassis with independent coil sprung suspension at the front & leaf springs on a live axle at the rear. Steel wheels were standard with wires as an option. Drum brakes were fitted all round. The 1991cc Standard Vanguard 4 cylinder in line engine (used throughout the TR2/3/3A range) with a 4 speed manual gearbox producing 90 BHP (overdrive was available on top gear). Notably the car became well liked in the USA, becoming Triumphs best-selling car as well as being the lowest priced British car able to

exceed 100mph. In 1955 the **TR2** was replaced by the **TR3**, essentially an upgrade which was produced until the summer of 1957. The **TR3** offered an increase in power to 95BHP with carburettor changes (later 100BHP due to cylinder head and manifold modifications) and with overdrive available on the top three gears. The other significant improvement came after the first 4408 cars when the front drum brakes were replaced by disc brakes. (Making Triumph the first volume sports car manufacturer to use disc brakes) The list of factory optional extras consisted of seatbelts, overdrive, wire wheels, steel hardtop, occasional rear seat, radio, heater and leather upholstery. Still maintaining its popularity overseas to the extent that of the 13,377 TR3s produced, only 1286 were sold in the UK.

September 1957 saw the launch of the TR3 update which among other improvements included the wider front radiator grill, a lockable boot handle & exterior door handles.

This update was unofficially called the '**TR3A**' which was built between 1957 and 1962. However, such was the success of the TR3A that the original body panel moulds began to wear out. This resulted in a further facelift model where the new panel

pressings included raised hinge & door handle fixing points along with a redesigned rear floor section. (This facelift was after commission No. TS60001)

The TR4 (Basically a re-bodied TR3) was introduced in August 1961 but was initially not well received in the USA.

Triumph decided to re-introduce the TR3 as a stop gap from March 1962 running alongside TR4 production. This was designated TR3B using the TR3 engine & a TR4 gearbox (4 synchro) for commission Nos 'TSF' and later cars used the TR4 engine (2138cc) & 4 synchro gearbox for commission Nos 'TCF'.

Production of the TR3B ended in October 1962.

INTERIOR TRIM

The interior trim for TR2 was fairly basic, with upgrades in seats, carpet design and trim panels largely following changes in model/body modifications through the TR3 range. Generally as follows.

SEATS

TR2 - Sheet metal seat frame (both seats fixed), spring case on the base with 'horsehair' paddings under the seat covers. Seat covers originally vinyl, three pleats surrounded by a horseshoe design with self-coloured piping.

TR3 – (Up to TS22013) used the same design seat but with a fixed drivers & a folding passenger seat allowing access to the optional rear seat. Most seats featured Cream or White piping. Leather was offered as a factory option. See the 'Original Colours' Available' chart in each parts list in this catalogue)

TR3A – (TS22014 to end of production) front seat covers redesigned with horizontal flutes (1 fixed & 1 folding seat), optional rear seat (to TS60000 had a curved front edge) now consisted of a base assembly only. All seats had white piping. The rear seat from TS60001 to end of production had a straight front edge. Again, leather was offered as a factory option. TR3B seats were identical to TR3A seats.

PANELS


 $\mathbf{TR2} - (\mathbf{TS1} - 8636)$ Door panels were padded, no piping at the top, straight edged pocket opening with a flocked pocket assembly behind. Rear quarter panels had no padding & no piping. Wheel arch covers had self-coloured piping with a felt padding underneath. Rear Cockpit panel had no padding, made from plain fibreboard, creased to give fold points, covered in vinyl/leathercloth & with a shaped metal bracket fixed vertically at the back of the board.

TR3 – (TS8637 – 22013) Door panels and rear quarter panels were the same as TR2. Wheel arch covers were the same shape as TR2 but with white piping (For most colours). The rear cockpit panel was a painted & grained board with an embossed pattern in its surface & creased at fold points.

TR3A – (TS22014 – approx. 35350) Door panels were padded with white piping along top edge, kidney shaped pocket opening & a flocked pocket behind. Rear quarter panels were padded with white piping along top edges. Wheel arch covers were white piped. The rear cockpit panel changed for this model. A vinyl horizontal sewn flute design with white piping around the wheel arch cut outs. The sewn cover was trimmed (with a wadding padding underneath) over a plywood lower panel riveted to a shaped metal top. This assembly was held in place with a single upper bracket & two lower brackets. (As were the cockpit panels of all subsequent models).

TR3A – (TS approx. 35351 – TS60000) Door panels, rear quarter panels & wheel arch covers were the same as the previous model. The rear cockpit panel was changed to simplify its construction. Now on a one piece moulded hardboard, the padded fluted design of the previous model was reproduced using high frequency welding. White piping was again used around the wheel arch cut outs.







TR3A – (TS60001 – 83572) and **TR3B** – (TSF1 – 530) & (TCF1 – 2804). This model was produced from the re-tooled body panels resulting in a 'Facelift' model with a revised flat rear floor. The door panels had a rounded lower rear corner, otherwise similar to previous model. Rear quarter panel as previous model. Re-designed wheel arch cover with white piping. The rear cockpit panel was similar in construction to the previous model but with a larger cut out in the board at the middle of its bottom edge to clear the re-designed body.



TR2 INTERIOR Matador Red vinyl with matador red piping.



Cherokee red vinyl with white piping.



<u>CARPETS</u> - Originally there were three basic styles of carpet set as follows;

TR2 - 3 (TS1 - 22013)

Front footwell mats had a heelmat on the driver's side along with a small kick pad on the driver's scuttle carpet. The front tunnel covering was made in three sections in an effort to follow the tunnel contours. All floor mats & front edge of tunnel carpets were bound. Originally supplied in wool only.

TR3A (TS22014 – 60000)

Similar to previous model – simplified front tunnel carpet & redesigned rear area. Originally supplied in wool up to TS35350, Then in Nylon loop pile up to TS60000.

TR3A/B – (TS60001 on)

Similar to the previous model but with a redesigned rear area due to new body tooling. Originally supplied with Nylon loop pile carpet.

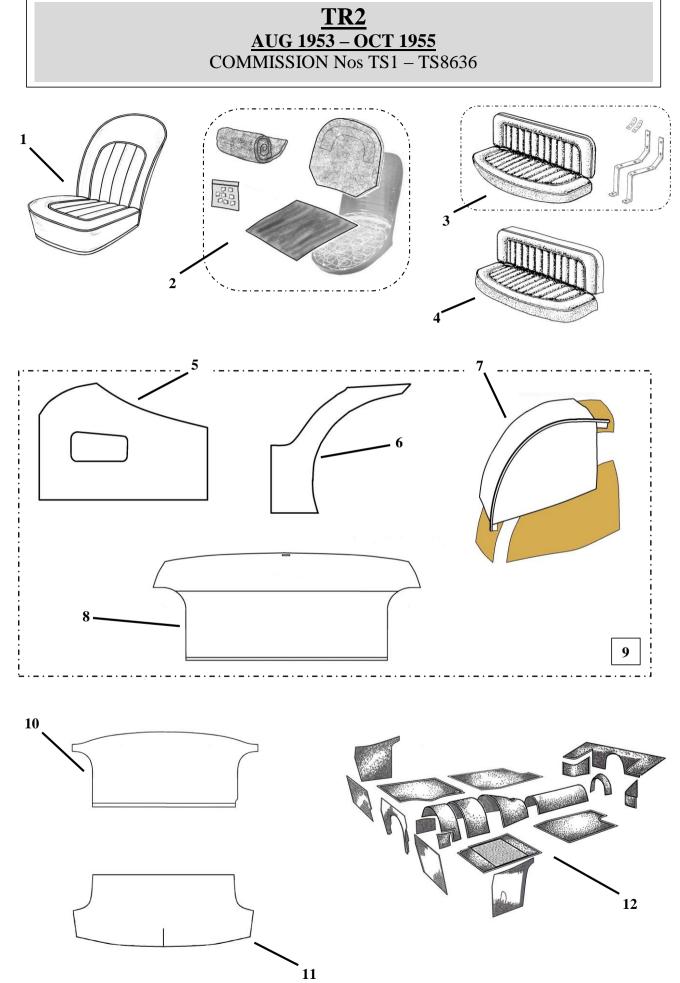
BOOT TRIM

TR2 Was fitted with a Boot Bulkhead board, held in place with self-tapping screws & cup washers. This board was painted to match the body colour up to end of TR3 (TS22013), after which they were all painted black. We only offer black.

Boot Floor Mats were originally carpet with bound edges to match the main carpet set (Up to TS22013). Cars after this (TR3A&B) all had boot floor mats made from black Hardura. (We can supply carpet if required)

The carpets sets offered in this catalogue all follow the original design for each model and are currently available only in a tufted or a fibre bonded nylon automotive grade carpet with same coloured binding or, if required please enquire about a contrasting coloured binding.

The following pages show all the trim items available for each model, indicating commission numbers and build dates to help decide what should be correct for your car.



<u>TR2</u> <u>AUG 1953 – OCT 1955</u> COMMISSION Nos TS1 – TS8636

Diag. No	Part Number	Description			
1	SC3402	Seat Cover Kit – Vinyl – Both seats.			
1	SC3403	Seat Cover Kit – Leather – Both seats.			
	NOTE	; Originally both seats were fixed – piping was self-coloured on TR2.			
2	RFK258	Seat Padding Kit – For 2 seats.			
3	S3420	Complete Occasional Rear Seat Assembly – Vinyl. (Includes mounting brackets)			
3	S3425	Complete Occasional Rear Seat Assembly – Leather. (Includes mounting brackets)			
4	SC3420	Occasional Rear Seat Covering Kit – Vinyl.			
4	SC3425	Occasional Rear Seat Covering Kit – Leather.			
	NOTE; Although rear s	eats are offered as an option here, they were NOT originally available on this model.			
5	DP2500	Door Panels – Pair (Includes fitted flocked pocket).			
6	WA2500	Rear Quarter Panels – Pair.			
7	WAC2500	Wheel Arch Covers – Pair (Includes felt padding).			
8	CP2508	Rear Cockpit Panel – (Includes fitted rear central metal fixing bracket).			
9	BTK3200	Trim Panel Kit – 7 Piece – (Includes items 5, 6, 7 & 8 above).			
	NOTE; For other Panel Kit options - See Pages 14, 15 & 16				

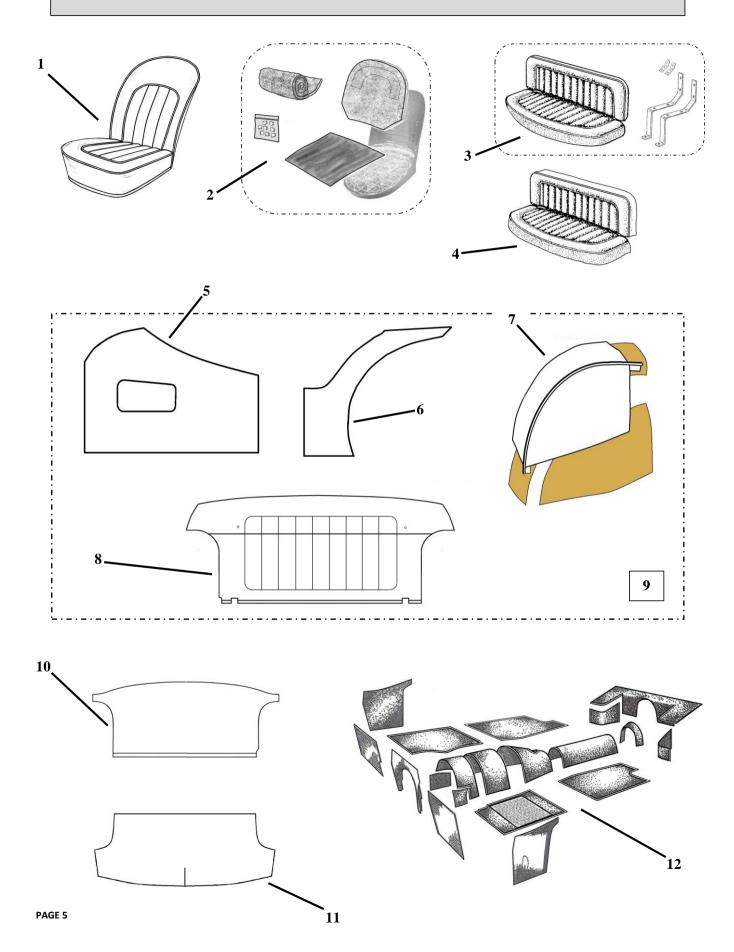
SEAT & TRIM PANEL - ORIGINAL COLOURS AVAILABLE							
	NOTE; All pipings were originally self-coloured						
COLOUR CODE	COLOUR CODE DESCRIPTION COLOUR CODE DESCRIPTION						
А	A BLACK (STAG GRAIN) F TAN (CINNAMON)						
М	RED (CHEROKEE RED – BRIGHT)	D	BEIGE (T-TYPE BEIGE)				
M2	M2 RED (MATADOR RED) D2 STONE (DOESKIN)						
MB	MB MIDNIGHT BLUE P GREY						
OTHER COLOURS ARE AVAILABLE – PLEASE ENQUIRE.							

BOOT TRI	M	
10	PT2500A	Boot Bulkhead Panel – (Painted & grained fibreboard – Black only).
NOTE; O	riginally this part	was painted to match the body colour, you can overspray to your colour choice.
11	CK3420	Boot Floor Mat – Carpet to match main carpet set – bound edges.
CARPET S	SETS	
12	CK3430	Carpet Set – LHD – Nylon tufted or fibre bonded with matching binding.
12	CK3431	Carpet Set – RHD – Nylon tufted or fibre bonded with matching binding.

CARPET COLOURS					
COLOUR CODE	DESCRIPTION & TYPE	COLOUR CODE	DESCRIPTION & TYPE		
Α	BLACK - (TUFTED)	В	BLUE - (FIBRE BONDED)		
F	AUTUMN LEAF - (TUFTED)	М	RED - (TUFTED)		
Р	GREY - (FIBRE BONDED)				

PLEASE NOTE; - OTHER COLOURS ARE AVAILABLE – PLEASE ENQUIRE.





<u>TR3</u> <u>OCT 1955 – AUG 1957</u>

COMMISSION Nos TS8637 – TS22013

Diag. No	Part Number	Description		
1	SC3404	Seat Cover Kit – Vinyl – Both seats.		
1	SC3405	Seat Cover Kit – Leather – Both seats.		
<u>NOTE;</u> o	riginally the driver's	seat was fixed & passenger seat was folding – contrasting piping on most colours, see chart below.		
2	RFK258	Seat Padding Kit – For 2 seats.		
3	S3420	Complete Occasional Rear Seat Assembly – Vinyl. (Includes mounting brackets)		
3	S3425	Complete Occasional Rear Seat Assembly – Leather. (Includes mounting brackets)		
4	SC3420	Occasional Rear Seat Covering Kit – Vinyl.		
4	SC3425	Occasional Rear Seat Covering Kit – Leather.		
NC	NOTE; Rear seats were offered as a Factory optional extra – hence the need for a folding front seat to allow access.			
5	DP2500	Door Panels – Pair (Includes fitted flocked pocket).		
6	WA2500	Rear Quarter Panels – Pair.		
7	WAC2510	Wheel Arch Covers – Pair (Includes felt padding).		
8	CP2509	Rear Cockpit Panel – (Black painted & grained, creased fibreboard)		
	NOTE; Originally the Rear Cockpit Panel was supplied black painted or to match the rest of the interior trim, our black panels can be over painted with a suitable automotive spray paint or a domestic colour matched emulsion paint using a spray application.			
9	BTK3201	Trim Panel Kit – 7 Piece (Includes items 5,6,7 & 8 above)		
	NOTE; For other Panel Kit options – See Pages 14, 15 & 16			

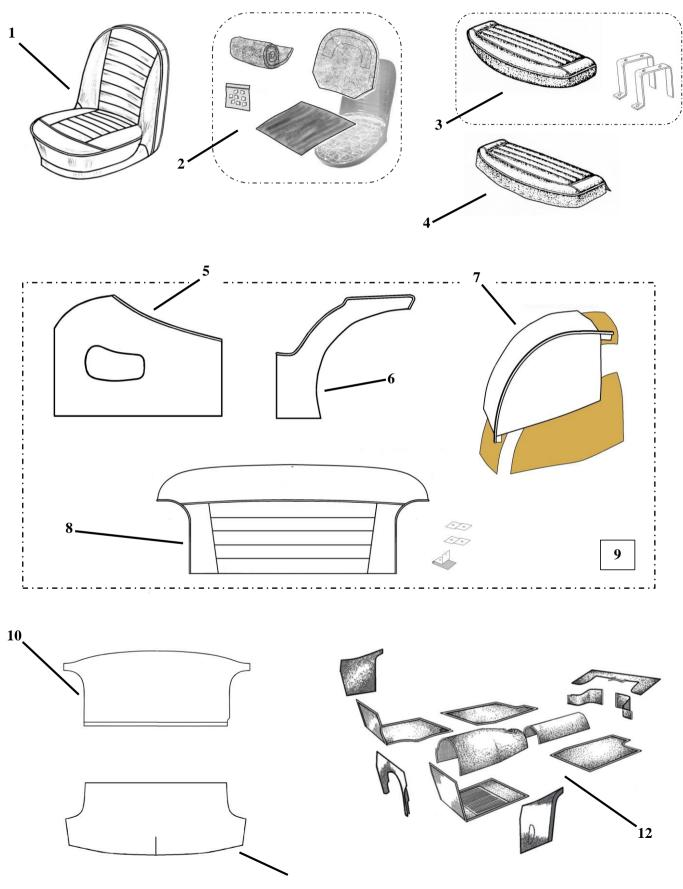
	SEAT & TRIM PANEL – ORIGINAL COLOURS AVAILABLE				
NOTE; General	NOTE; Generally a White contrasting piping was used on seats & wheel arch covers with the exception of some neutral colours as				
	shown be	low right.			
COLOUR CODE	COLOUR CODE DESCRIPTION COLOUR CODE DESCRIPTION				
AW	BLACK/WHITE	F	TAN (CINNAMON)		
MW	RED(CHEROKEE RED)/WHITE	D	BEIGE (T – TYPE BEIGE)		
M2W	M2W RED(MATADOR RED)/WHITE D2 STONE (DOESKIN)				
MBW	MBW MIDNIGHT BLUE/WHITE P GREY				
OTHER COLOURS ARE AVAILABLE – PLEASE ENQUIRE					

BOOT TR	RIM					
10	PT2500A	Boot Bulkhead Panel – (Painted & grained fibreboard – Black only).				
	NOTE; Originally this part was painted to match the body colour, you can overspray to your colour choice.					
	1					
11	CK3420	Boot Floor Mat – Carpet to match main carpet set – bound edges.				
CARPET	<u>SETS</u>					
12	CK3430	Carpet Set – LHD – Nylon tufted or fibre bonded with matching binding.				
12	CK3431	Carpet Set – RHD – Nylon tufted or fibre bonded with matching binding.				

CARPET COLOURS					
COLOUR CODE	DESCRIPTION & TYPE	COLOUR CODE	DESCRIPTION & TYPE		
Α	BLACK - (TUFTED)	В	BLUE - (FIBRE BONDED)		
F	AUTUMN LEAF - (TUFTED)	М	RED - (TUFTED)		
Р	GREY - (FIBRE BONDED)				

<u>PLEASE NOTE;</u> - OTHER COLOURS ARE AVAILABLE – PLEASE ENQUIRE.

<u>TR3A</u> <u>SEPT1957 – MID 1958</u> COMMISSION Nos TS22014 – APPROX. TS35350



<u>TR3A</u> <u>SEPT1957 – MID 1958</u>

COMMISSION Nos TS22014 – APPROX. TS35350

Diag. No	Part Number	Description		
1	SC3406	Seat Cover Kit – Vinyl – Both seats.		
1	SC3407	Seat Cover Kit – Leather – Both seats.		
<u>NOTE;</u> 0	riginally the driver's	seat was fixed & passenger seat was folding – contrasting piping on most colours, see chart below.		
2	RFK258	Seat Padding Kit – For 2 seats.		
3	S3421	Complete Occasional Rear Seat Assembly – Vinyl. (Includes mounting brackets)		
3	S3426	Complete Occasional Rear Seat Assembly – Leather. (Includes mounting brackets)		
4	SC3421	Occasional Rear Seat Covering Kit – Vinyl.		
4	SC3426	3426 Occasional Rear Seat Covering Kit – Leather.		
NOTE;	Rear seat bases only,	were offered as a Factory optional extra – hence the need for a folding front seat to allow access.		
5	DP2510	Door Panels – Pair (Includes fitted flocked pocket).		
6	WA2510	Rear Quarter Panels – Pair.		
7	WAC2510	Wheel Arch Covers – Pair (Includes felt padding).		
8	CP2510	Rear Cockpit Panel – (Supplied with fixing brackets)		
NOTE; A	NOTE; As original, the Rear Cockpit Panel is made from a plywood lower & a metal top with a padded sewn covering considered enough to provide support as the rear seat back if fitted.			
9	BTK3202	Trim Panel Kit – 7 Piece (Includes items 5,6,7 & 8 above)		
NOTE; For other Panel Kit options – See Pages 14, 15 & 16				

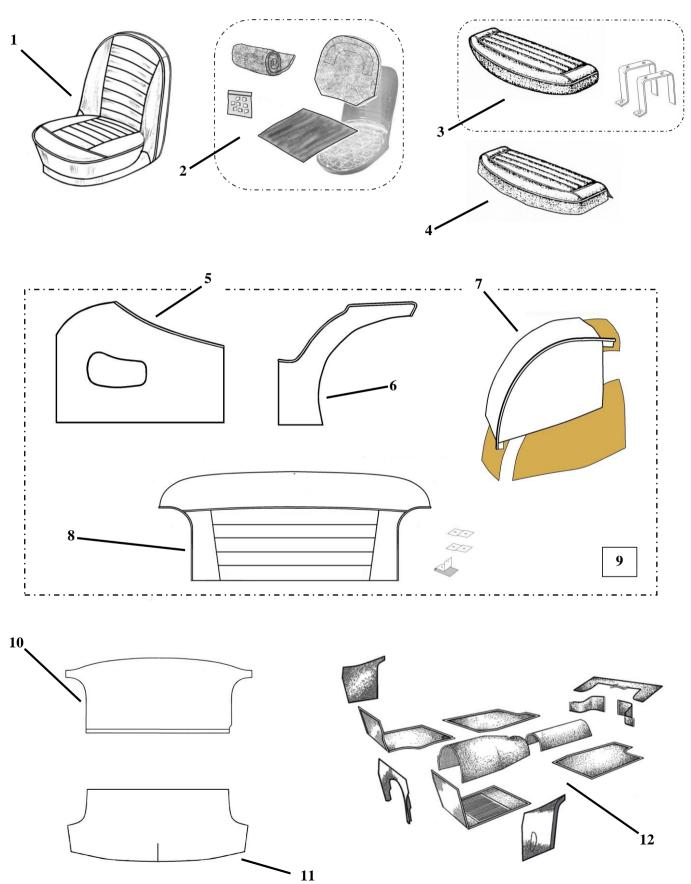
SEAT & TRIM PANEL – ORIGINAL COLOURS AVAILABLE					
NOTE; Gener	NOTE; Generally a White contrasting piping was used on seats, door tops, rear quarter panel tops & wheel arch covers with the				
exception of some neutral colours as shown below right. COLOUR CODE DESCRIPTION COLOUR CODE DESCRIPTION					
AW	BLACK/WHITE	F	TAN (CINNAMON)		
MW	RED(CHEROKEE RED)/WHITE	D	BEIGE (T – TYPE BEIGE)		
M2W	M2W RED(MATADOR RED)/WHITE D2 STONE (DOESKIN)				
MBW	MBW MIDNIGHT BLUE/WHITE P GREY				
OTHER COLOURS ARE AVAILABLE – PLEASE ENQUIRE					

BOOT TR	IM			
10	PT2500A	Boot Bulkhead Panel – (Painted & grained fibreboard – Black only).		
	NOTE; From con	mission No TS22014 onwards this part was originally only supplied in a black finish.		
11	CK3426	Boot Floor Mat –Black Hardura – unbound edges. (As original)		
CARPET S	SETS			
12	CK3434	Carpet Set – LHD – Nylon tufted or fibre bonded with matching binding.		
12	CK3435	Carpet Set – RHD – Nylon tufted or fibre bonded with matching binding.		

CARPET COLOURS					
COLOUR CODE	DESCRIPTION & TYPE	COLOUR CODE	DESCRIPTION & TYPE		
А	BLACK - (TUFTED)	В	BLUE - (FIBRE BONDED)		
F	AUTUMN LEAF - (TUFTED)	М	RED - (TUFTED)		
Р	GREY - (FIBRE BONDED)				

<u>PLEASE NOTE;</u> - OTHER COLOURS ARE AVAILABLE – PLEASE ENQUIRE.

<u>TR3A</u> <u>MID 1958 – SEPT 1959</u> COMMISSION Nos APPROX. TS35351 – TS60000



<u>TR3A</u> <u>MID 1958 – SEPT 1959</u>

COMMISSION Nos APPROX. TS35351 – TS60000

Diag. No	Part Number	Description			
1	SC3406	Seat Cover Kit – Vinyl – Both seats.			
1	SC3407	Seat Cover Kit – Leather – Both seats.			
<u>NOTE;</u> 0	riginally the driver's	seat was fixed & passenger seat was folding – contrasting piping on most colours, see chart below.			
2	RFK258	Seat Padding Kit – For 2 seats.			
3	S3421	Complete Occasional Rear Seat Assembly – Vinyl. (Includes mounting brackets)			
3	S3426	Complete Occasional Rear Seat Assembly – Leather. (Includes mounting brackets)			
4	SC3421	Occasional Rear Seat Covering Kit – Vinyl.			
4	SC3426	Occasional Rear Seat Covering Kit – Leather.			
NOTE;	NOTE; Rear seat bases only, were offered as a Factory optional extra – hence the need for a folding front seat to allow access.				
5	DP2510	Door Panels – Pair (Includes fitted flocked pocket).			
6	WA2510	Rear Quarter Panels – Pair.			
7	WAC2510	Wheel Arch Covers – Pair (Includes felt padding).			
8	CP2520	Rear Cockpit Panel – (Supplied with fixing brackets)			
NOTE; The rear cockpit panel was originally made from a moulded hardboard panel with a covering of a similar design to the previous model but the lines were heat welded not sewn. Due to manufacturing restrictions our panels are made from a hardboard lower section with a shaped metal top to achieve the original shape. In all other respects the original design is followed.					
9	BTK3203	Trim Panel Kit – 7 Piece (Includes items 5,6,7 & 8 above)			
NOTE; For other Panel Kit options – See Pages 14, 15 & 16					

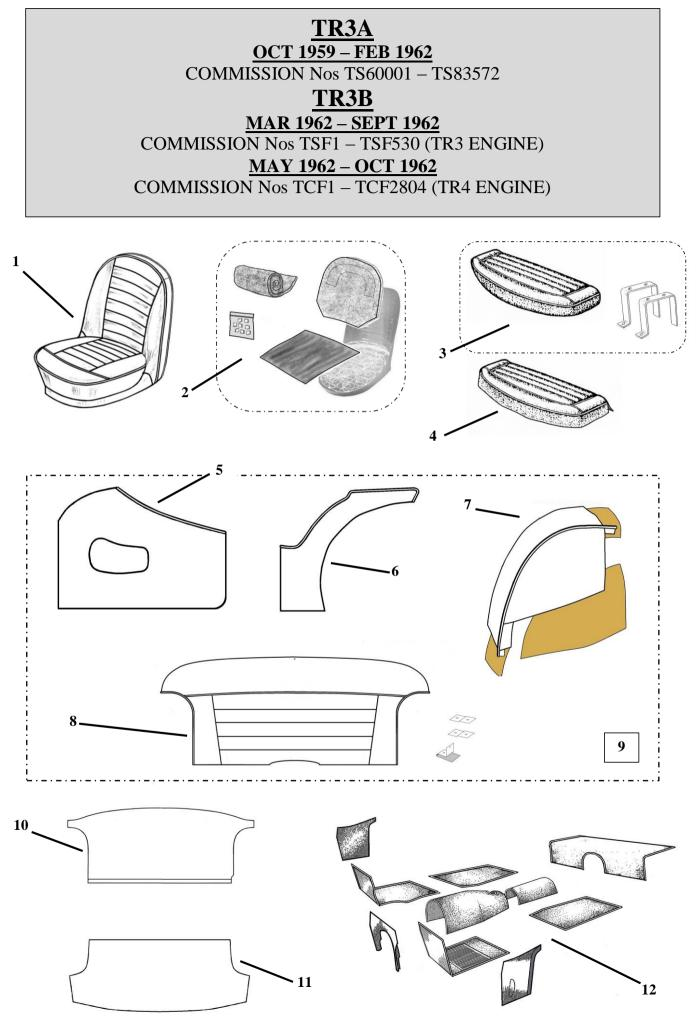
SEAT & TRIM PANEL – ORIGINAL COLOURS AVAILABLE

NOTE; Generally a White contrasting piping was used on seats, door tops, rear quarter panel tops & wheel arch covers with the					
	exception of some neutral colours as shown below right.				
COLOUR CODE	CODE DESCRIPTION COLOUR CODE DESCRIPTION				
AW	BLACK/WHITE	F	TAN (CINNAMON)		
MW	RED(CHEROKEE RED)/WHITE	D	BEIGE (T – TYPE BEIGE)		
M2W	RED(MATADOR RED)/WHITE	D2	STONE (DOESKIN)		
MBW	MIDNIGHT BLUE/WHITE	Р	GREY		
OTHER COLOURS ARE AVAILABLE – PLEASE ENQUIRE					

BOOT TR	IM	
10	PT2500A	Boot Bulkhead Panel – (Painted & grained fibreboard – Black only).
	NOTE; From con	nmission No TS22014 onwards this part was originally only supplied in a black finish.
11	CK3426	Boot Floor Mat –Black Hardura – unbound edges. (As original)
CARPET S	SETS	
12	CK3434	Carpet Set – LHD – Nylon tufted or fibre bonded with matching binding.
12	CK3435	Carpet Set – RHD – Nylon tufted or fibre bonded with matching binding.

<u>CARPET COLOURS</u>				
COLOUR CODE	DESCRIPTION & TYPE	COLOUR CODE	DESCRIPTION & TYPE	
Α	BLACK - (TUFTED)	В	BLUE - (FIBRE BONDED)	
F	AUTUMN LEAF - (TUFTED)	М	RED - (TUFTED)	
Р	GREY - (FIBRE BONDED)			

PLEASE NOTE; - OTHER COLOURS ARE AVAILABLE – PLEASE ENQUIRE.



TR3A <u>OCT 1959 – FEB 1962</u>

COMMISSION Nos TS60001 – TS83572

TR3B

MAR 1962 – SEPT 1962 COMMISSION Nos TSF1 – TSF530 (TR3 ENGINE)

<u>MAY 1962 – OCT 1962</u>

COMMISSION Nos TCF1 – TCF2804 (TR4 ENGINE)

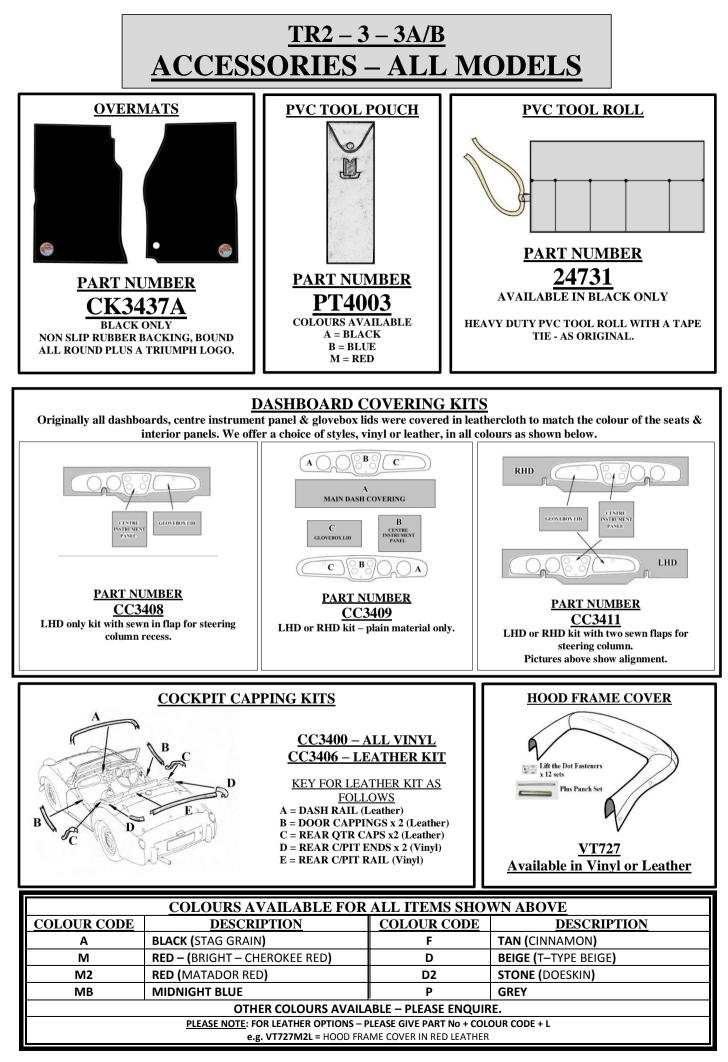
Diag. No	Part Number	Description			
1	SC3406	Seat Cover Kit – Vinyl – Both seats.			
1	SC3407	Seat Cover Kit – Leather – Both seats.			
<u>NOTE;</u> c	riginally the driver's	seat was fixed & passenger seat was folding – contrasting piping on most colours, see chart below.			
2	RFK258	Seat Padding Kit – For 2 seats.			
3	S3422	Complete Occasional Rear Seat Assembly – Vinyl. (Includes mounting brackets)			
3	S3427	Complete Occasional Rear Seat Assembly – Leather. (Includes mounting brackets)			
4	SC3422	Occasional Rear Seat Covering Kit – Vinyl.			
4	SC3427	Occasional Rear Seat Covering Kit – Leather.			
NOTE;	Rear seat bases only,	were offered as a Factory optional extra – hence the need for a folding front seat to allow access.			
5	DP2520	Door Panels – Pair (Includes fitted flocked pocket).			
6	WA2510	Rear Quarter Panels – Pair.			
7	WAC2520	Wheel Arch Covers – Pair (Includes felt padding).			
8	CP2530	Rear Cockpit Panel – (Supplied with fixing brackets)			
NOTE; The	NOTE; The rear cockpit panel was originally made from a moulded hardboard panel with a covering of a similar design to the previous model but the				
lines were heat welded not sewn. Due to manufacturing restrictions our panels are made from a hardboard lower section with a shaped metal top to					
	a	achieve the original shape. In all other respects the original design is followed.			
9	ВТК3204	Trim Panel Kit – 7 Piece (Includes items 5,6,7 & 8 above)			
	NOTE; For other Panel Kit options – See Pages 14, 15 & 16				

	SEAT & TRIM PANEL – ORIGINAL COLOURS AVAILABLE			
NOTE; Generally a White contrasting piping was used on seats, door tops, rear quarter panel tops & wheel arch covers with the exception of some neutral colours as shown below right.				
COLOUR CODE	DESCRIPTION COLOUR CODE DESCRIPTION			
AW	BLACK/WHITE	F	TAN (CINNAMON)	
MW	RED(CHEROKEE RED)/WHITE	D	BEIGE (T – TYPE BEIGE)	
M2W	RED(MATADOR RED)/WHITE	D2	STONE (DOESKIN)	
MBW	MIDNIGHT BLUE/WHITE	Р	GREY	
	OTHER COLOURS ARE AVAILABLE – PLEASE ENQUIRE			

BOOT TR	IM	
10	PT2500A	Boot Bulkhead Panel – (Painted & grained fibreboard – Black only).
	NOTE; From cor	nmission No TS22014 onwards this part was originally only supplied in a black finish.
11	CK3426	Boot Floor Mat –Black Hardura – unbound edges. (As original)
CARPET S	<u>SETS</u>	
12	CK3436	Carpet Set – LHD – Nylon tufted or fibre bonded with matching binding.
12	CK3438	Carpet Set – RHD – Nylon tufted or fibre bonded with matching binding.

CARPET COLOURS				
COLOUR CODE	DESCRIPTION & TYPE	COLOUR CODE	DESCRIPTION & TYPE	
А	BLACK - (TUFTED)	В	BLUE - (FIBRE BONDED)	
F	AUTUMN LEAF - (TUFTED)	М	RED - (TUFTED)	
Р	GREY - (FIBRE BONDED)			

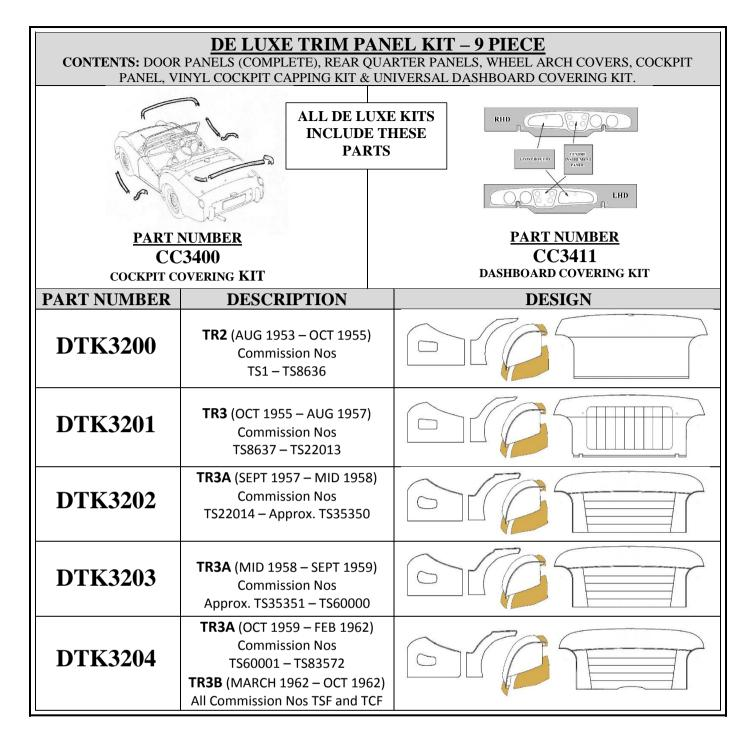
PLEASE NOTE; - OTHER COLOURS ARE AVAILABLE – PLEASE ENQUIRE.



TR2/3/3A/3B PANEL KITS

STANDARD TRIM PANEL KIT – 6 PIECE CONTENTS: DOOR PANELS (COMPLETE), REAR QUARTER PANELS & WHEEL ARCH COVERS ALL TO ORIGINAL SPECIFICATION				
PART NUMBER	DESCRIPTION	DESIGN		
ATK3200	TR2 (AUG 1953 – OCT 1955) Commission Nos TS1 – TS8636 TR3 (OCT 1955 – AUG 1957) Commission Nos TS8637 – TS22013			
ATK3202	TR3A (SEPT 1957 – SEPT 1959) Commission Nos TS22014 – TS60000)			
ATK3204	TR3A (OCT 1959 – FEB 1962) Commission Nos TS60001 – TS83572 TR3B (MARCH 1962 – OCT 1962 All Commission Nos TSF and TCF			

	<u>STANDARD TRIM PANEL KIT – 7 PIECE</u>				
PART NUMBER	R PANELS (COMPLETE), REAR QUARTER P DESCRIPTION	ANELS, WHEEL ARCH COVERS & COCKPIT PANEL. DESIGN			
BTK3200	TR2 (AUG 1953 – OCT 1955) Commission Nos TS1 – TS8636				
BTK3201	TR3 (OCT 1955 – AUG 1957) Commission Nos TS8637 – TS22013				
BTK3202	TR3A (SEPT 1957 – MID 1958) Commission Nos TS22014 – Approx. TS35350				
BTK3203	TR3A (MID 1958 – SEPT 1959) Commission No. Approx. TS35351 – TS60000				
BTK3204	TR3A (OCT 1959 – FEB 1962) Commission Nos TS60001 – TS83572 TR3B (MARCH 1962 – OCT 1962 All Commission Nos TSF and TCF				



	TRIM PANEL – ORIGINAL COLOURS AVAILABLE				
NOTE; Generally	NOTE; Generally a White contrasting piping was used on seats, door tops, rear quarter panel tops & wheel arch covers for TR3/3A/3B models, with the exception of some neutral colours as shown below right.				
COLOUR CODE	COLOUR CODE DESCRIPTION COLOUR CODE DESCRIPTION				
AW	BLACK/WHITE	F	TAN (CINNAMON)		
MW	RED(CHEROKEE RED)/WHITE	D	BEIGE (T – TYPE BEIGE)		
M2W	M2W RED(MATADOR RED)/WHITE D2 STONE (DOESKIN)				
MBW	MIDNIGHT BLUE/WHITE	Р	GREY		
OTHER COLOURS ARE AVAILABLE – PLEASE ENQUIRE PLEASE NOTE: NAMES IN BRACKETS SHOW THE MODERN COLOUR NAMES.					

	LEATHER COVERED TRIM PANEL KIT – 7 PIECE CONTENTS: DOOR PANELS (COMPLETE), REAR QUARTER PANELS, WHEEL ARCH COVERS & COCKPIT PANEL.			
PART NUMBER	DESCRIPTION	DESIGN		
CTK3200	TR2 (AUG 1953 – OCT 1955) Commission Nos TS1 – TS8636			
CTK3201	TR3 (OCT 1955 – AUG 1957) Commission Nos TS8637 – TS22013			
	NOTE: REAR C/PIT PANEL IN THIS KIT NOT LE	ATHER COVERED – AS ORIGINAL STYLE – IF REQUIRED PLEASE ENQUIRE.		
СТК3202	TR3A (SEPT 1957 – MID 1958) Commission Nos TS22014 – APPROX. TS35350			
		NOTE: REAR COCKPIT PLEATS SEWN – AS NORMAL FOR THIS MODEL.		
CTK3203	TR3A (MID 1958 – SEPT 1959) Commission Nos Approx. TS35351 – TS60000			
		NOTE: REAR COCKPIT PLEATS SEWN		
CTK3204	TR3A (OCT 1959 – FEB 1962) Commission Nos TS60001 – TS83572 TR3B (MARCH 1962 – OCT 1962)			
	All Commission Nos - TSF and TCF	NOTE: REAR COCKPIT PLEATS SEWN		

TRIM PANEL – ORIGINAL COLOURS AVAILABLE			
NOTE; Generally a White contrasting piping was used on seats, door tops, rear quarter panel tops & wheel arch covers for			
TR3/3A/3B models, with the exception of some neutral colours as shown below right.			
COLOUR CODE	DESCRIPTION	COLOUR CODE	DESCRIPTION
AW	BLACK/WHITE	F	TAN (CINNAMON)
MW	RED(CHEROKEE RED)/WHITE	D	BEIGE (T – TYPE BEIGE)
M2W	RED(MATADOR RED)/WHITE	D2	STONE (DOESKIN)
MBW	MIDNIGHT BLUE/WHITE	Р	GREY
OTHER COLOURS ARE AVAILABLE – PLEASE ENQUIRE			
PLEASE NOTE: NAMES IN BRACKETS SHOW THE MODERN COLOUR NAMES.			

ARE YOU AWARE THAT NEWTON COMMERCIAL ALSO PRODUCES INTERIOR TRIM FOR THE FOLLOWING VEHICLES?

CLASSIC MINI NEWTON NEWTON NEWTON MORRIS MINOR sic car interior trim MGB TRIM CATALOGUE MG T – TYPE MG T-TYPE Mini TRIM CATALOGUE MGB MGF MG MIDGET A.H. SPRITE **TRIUMPH TR2 - 3** TRIUMPH TR4 – 6 NEWTON **TRIUMPH HERALD NEWTON** COMMERCIAL **TRIUMPH TRIUMPH VITESSE TR4-4A-5-6 TRIM** MGA TRIM CATALOGUE CATALOGUE HERALD **TRIUMPH SPITFIRE** VITESSE **TRIUMPH GT6** SPITFIRE GT6 VW CLASSIC BEETLE NEWTON COMMERCIAL **VW TYPE 2 VAN** EASTLANDS INDUSTRIAL ESTATE, LEISTON, SUPFOLK, IP16 4LL TIL: 0044 (0) 1728 832880 FAX: 0044 (0) 1728 832810 WEB STIE: www.gestimcomm.co.uk EASTLANDS INDUSTRIAL ESTATE LEISTON, SUFFOLK, IP16 4LL ENGLAND TEL. 01728-832880 FAX. 01728-832881 Web site www.newtoncomm.co.ak EASTLANDS INDUSTRIAL ESTATE, LEISTON, SUFFOLK, IP16 4LL WEB SITE: w **VW TYPE 25 VAN VW TYPE 4 VAN VW KARMANN GHIA** COMMERCIAL VW GOLF Mk 1 & Mk11 AL ESTATE, LESITON, SUFFOLK, IP164 LI 8 832850 FAX: 4044 (9) 1728 832881 VW SCIROCCO Mk1 & 11 Sprite & Midget Trim Catalogue **VW CORRADO** MORRIS MINOR LOTUS ELAN 62 - 73 TRIM PLUS OTHERS NEWTON

PLEASE VISIT OUR WEB SITE OR CONTACT OUR SALES TEAM FOR INFORMATION, CATALOGUES, COLOUR SAMPLES AND PRICES.

NEWTON COMMERCIAL

EASTLANDS INDUSTRIAL ESTATE, LEISTON, SUFFOLK. IP16 4LL. TEL: 0044 (0) 1728 832880 FAX: 0044 (0) 1728 832810 WEB SITE: <u>www.newtoncomm.co.uk</u> E-MAIL: <u>sales@newtoncomm.co.uk</u>