

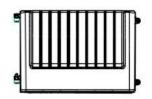
LED Full-Cutoff Wall Pack

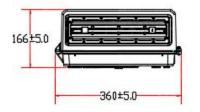






DIMENSIONS







Tanlite Lighting E-mail: sales@tanlite.com Call: (510) 556 0948 www.asmart-light.com

ADVANTAGE

- > UL cUL DLC 5.1 premium certificate.
- Lumileds 2835, high CRI.
- > IP65 Internal driver.
- Input voltage 120-277VAC.
- > Output constant current lever can beadjusted

through output cable with 0-10V

- > No UV or IR in the beam.
- Easy to install and operate.
- Energy saving, long lifespan.
- > Light is soft and uniform, safe to eyes.
- > Instant start, NO flickering, NO humming.
- ➢ Green and eco-friendly without mercury.

APPLICATION

- Entrance lighting, courtyard lighting;
- Industrial lighting,Outdoor landscape lighting;
- Building, The hotel;
- > Wall lighting area and so on.



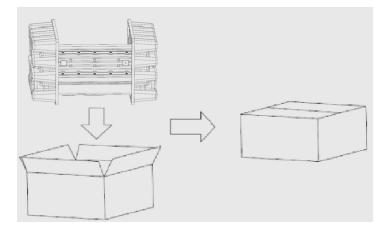
SPECIFICATIONS

OPTICAL	Input Power (Tolerance : ±10%) 80W							
	Color Temperature	3000k	3500K	4000K	4500K	5000K	5700K	6500K
	Lumen (Tolerance : -10%): LM	10480	10480	10640	10720	10800	10880	11040
	Efficacy (Tolerance : -3%): LM/W	131	131	133	134	135	136	138
	CRI	>80						
	Color Consistency	<6Steps (or <6SDCM)						
	BUG	B3-U3-G1						
	Distribution Pattern	Туре III						
	Beam Angle (50%) (Tolerance : ±15%)	100 Degree						
ELECTRICAL	Input Voltage and Frequency	120-277VAC, 50/60Hz						
	PF (Tolerance : -3%)	≥0.9						
	THD (Tolerance : +5%)	≤20%						
	Flicker Percent	<60%						
	Driver Brand	Daermay						
	Driver Model	MP-080TG130A						
	Driver Surge protection	L-N:6KV,L-PE:6KV, N-PE:6KV						
	Dimming	0-10V dimming standard						
	Optional Accessory	Surge protector / Motion Mircowave sensor / Motion PIR sensor/						
		Photocell						
	LED Brand	Lumileds						
	LED Туре	2835						
MATERIALS	LED QTY	168PCS						
MAIERIALS	Housing	Die-cast aluminum						
	Housing Color	Bronze, Black, or Customized						
	Waterproof Rating	WET (IP65)						
OTHERS	Operating Temperature	-40℃ TO 50℃;						
	Storage Temperature	10%-90% RH						
	Operating Humidity	-40℃ T	0 80 ℃					
	Storage Humidity	10%-95% RH						
	Warranty	5 years warranty with 24/7 operating hours Luminaire lifetime at 25 $^\circ\!\mathbb{C}.$						

PACKAGE

Bracket Type	Carton Size	Qty / Carton	Net Weight / Carton	Gross Weight / Carton
Outer box	400*300*230 MM	1 PC	3.4 KG	4.3KG

Tolerance of Carton Size: ±15 MM, Tolerance of Weight: ±10%.





LIGHT DISTRIBUTION TESTING PARAMETERS

Luminaire Property

Luminaire Manufacturer: Luminaire Category: Lamp Catalog: Number of Lamps: Luminous Length (mm): Luminous Height (mm): Current: 0.690 A Power Factor: 0.995

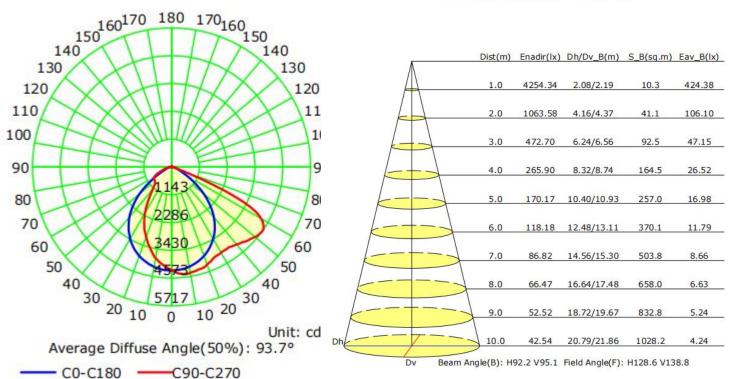
Luminaire Description: Lamp Description: Lumens per Lamp: Luminous Width (mm): Voltage: 120.0 V Power: 82.50 W

Photometric Results

IES Classification: Type III Total Rated Lamp Lumens: 10879.7 lm Efficiency: 100% Upward Ratio: 1% COrO Intensity: 4254.34 cd Pos of Max. Intensity: H90 V55

Luminous Intensity Distribution Curve

Longitudinal Classification: Very Short Measurement Flux: 10879.7 Im Downward Ratio: 99% Luminaire Efficacy Rating (LER): 131.93 Max. Intensity: 4573.94 cd



Illuminance at a Distance



NOTICE FOR USER

- > Please turn off power before install or change assembly parts.
- The input voltage and lamps should be matched, after connecting the power line, Please make sure the wiring section is insulated.
- > No-professionals, must not install and disassemble the lamps.

TROUBLE SHOOTINGS

Troubles	Check points			
Flickering of the light	Turn off the power and turn on again in 3 minutes. If same phenomena occur, then call agencies.			
Out of working	Please check the connection.			