

Fan Units are designed to work seamlessly with up to two Compute Blades each, providing a comprehensive cooling solution even in packed Rack spaces.

The smart fan unit enhances your Compute Blade setup by providing numerous functions, features, and the flexibility to customize the operating logic. It incorporates an additional Raspberry Pi, the RP2040, to expand the capabilities of your system.

Key Features (Smart Fan Unit)



Programmable Raspberry Pi RP2040



Fan controller EMC2101



Noctua NF-A4x20 5V PWM fan



2 temperature sensors



Precise Temperature Monitoring Unit - EMC2101



2 UARTs for interfacing with Compute Blades



2 LEDs for Compute Blade status indication



2 User-Programmable Digital RGB LEDs



1 User-Programmable LED to GPI025



Boot and Reset Buttons



User-Programmable Button



Smart Power MUX chip



Serial Flash Memory 16M-Bit



Integrates within Compute Blade Enclosures



USB-C Port

Compute Blade Platform Applications



Home labs

An enterprise-level homelab experience that you can use to build, play with, and explore new technologies



CI/CD systems and Automated tests

Perform performance tests on dedicated hardware for results far more stable than running tests on virtual machines.



Smart Homes

Make your home server highly available and increase the possibilities e.g by adding more modules like the Uptime AI-Module.



Hosting provider

Provide dedicated resources and isolate customer machines on a physical layer, to protect against modern CPU/hypervisor exploits.



Stateless Computing

Seamlessly deploy specialized stateless computing platforms, such as OpenFaaS, onto the blades to enhance functionality and performance.



Private Cloud

Create your own secure, scalable private cloud for efficient data management and tailored IT services.



Edge servers

Reduce latency and extend compute power to make your processes leaner, more efficient, and more costeffective.



High Availability Computing

Deploy robust, high-availability computing to maintain critical operations and services with minimal downtime.




Education

Enhance educational experiences with practical, hands-on tech learning, facilitating innovation and computing skills.

Advanced Cooling for Advanced Computing


Interacting with your Compute Blades allows you full control over cooling and even adds another layer of possibilities by including the SMART fan unit, which incorporates an MCU, the RP2040, and additional sensors into your cluster.



Unlike conventional blade servers, our system eliminates a single point of failure as it doesn't rely on a server platform. While it still uses a PoE network switch (also necessary for blade servers), switches are simpler to replace or keep as spares compared to entire server platforms.

Individual blades can be rebooted or power-cycled by momentarily disabling their switch port power. Thanks to the CM4's network boot feature, reprovisioning and system rescue are straightforward. Each blade is compact, devoid of moving parts, and can be easily shipped without special handling.

Specifications



Compability	Compute Blade RC2, V1.0		
	Compute Blade Enclosures		
Storage	16M-Bit Serial Flash Memory		
Compute Blade Interface	UART - Fan Unit Connector		
GPI0	2 x UART (RP2040 - UARTO, UART1)		
	Fan Unit Port		
	Boot Button		
	User Button		
	2 x Digital RGB LEDs (19-C47/RSGHBHC-5V01/2T)		
	1x LED to GPI025		
Operating Voltage	5V - Fan Unit Port (provided by Compute Blade)		
	5V - USB-Type C Connector		
Input Power (max.)	0.5W		
Airflow Control Unit	EMC2101		
Temperature Monitoring Unit	EMC2101		
Fan	PWM Fan, 5V, 40x20mm (Noctua NF-A4x20 5V PWM)		
Dimensions	40 x 95 x 43.2 mm		

Versions

STA Fan Unit

Simplified variant of the smart fan unit, featuring the same form factor and fan, but without the capability to execute or be controlled by custom applications.

The STA fan unit is powered and controlled directly by the compute blade, without the need for any additional wiring.



Smart Fan Unit

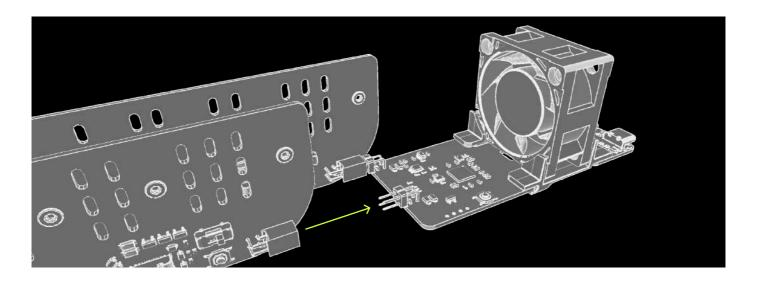
The smart fan unit enhances your Compute Blade setup by providing numerous functions, features, and the flexibility to customize the operating logic.

It incorporates an additional Raspberry Pi, the RP2040, to expand the capabilities of your system.

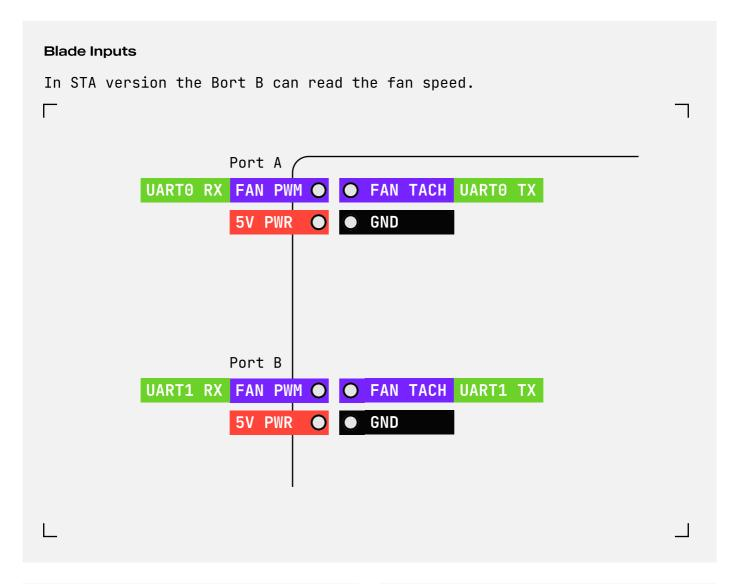
	Smart Fan Unit	STA Fan Unit
UART Compute Blade Interface	~	×
PWM Compute Blade Interface	×	~
Fan Unit Connector	~	~
PWM Fan	~	~
Raspberry Pi RP2040	~	×
Reset Button	~	×
Boot Button	~	×
Programmable Button	~	×
Compute Blade Status LEDs	~	×
Temperature Sensors	✓	×

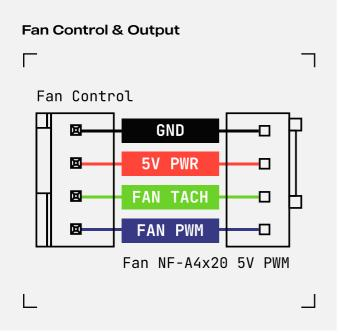
One Fan Unit for two Compute Blades

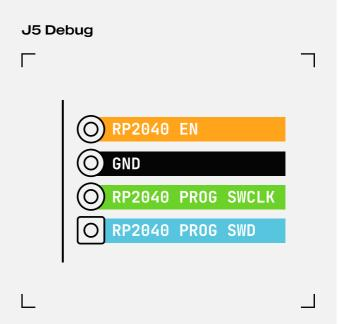
To interface with the Compute Blades, the smart fan unit utilizes two separate UART interfaces, one for each blade. Furthermore, the smart fan unit is powered directly through the Compute Blade, eliminating the need for any additional wiring.



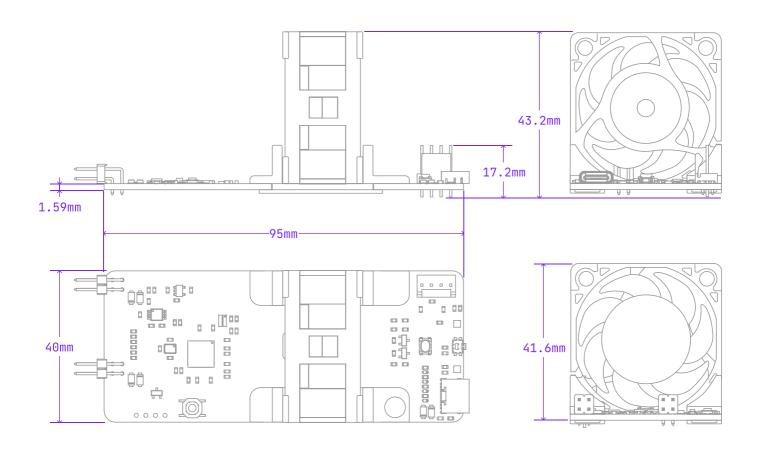
GPIO







Mechanical



Documentation



DOCUMENTATION

docs.computeblade.com



GET STARTED

docs.computeblade.com/getting-started



DISCORD

uplab.pro/discord



GITHUB

github.com/Uptime-Lab



DATA SHEETS

docs.computeblade.com/about



3D MODELS

docs.computeblade.com/models







© 2024 Uptime Industries Inc. All rights reserved. 'Uptime Industries', 'Compute Blade', and 'BladeRunner' are trademarks or registered trademarks of Uptime Industries Inc. All other company names and product names mentioned are trademarks or registered trademarks of their respective owners and are associated with the respective products. Product features, pricing, availability, and specifications are subject to change without notice.