



HEALTHY GREEN REVITALIZER

Spinach and Pineapple Delight	6
Classic Green Juice	8
Cucumber Mint Cooler	10
Sweet Green Goddess	12
Green Carrot Juice	14
Spinach Apple Juice	16
Parsley Power Juice	18

FRUIT FUSION BLISS

Apple Pear Beet Blast	22
Cucumber Orange Cantaloupe Cooler	24
Orange Melon Carrot Reviver	26
Apple Pear Orange Splash	28
Carrot Beet Melon Mix	30
Melon Cucumber Pineapple Refresher	32
Orange Pineapple Pear Blend	34

100% PURE FRUIT NECTAR

38

40

42 44


46 48 50

Cantaloupe Ju	lice
Pear Juice	
Carrot Juice	
Orange Juice	
Peach Juice	
Honeydew Me	lon Juice
Apple Juice	

NTRAY

CREATIVE JUICY COCKTAIL

Beetroot Bourbon Bliss	54
Apple Whiskey Winddown	56
Citrus Bliss Martini	58
Minty Melon Mojito	60
Pineapple Screwdriver	62
Vodka Apple	64
Pear Gin Mix	66



HEALTHY GREEN REVITALIZER



SPINACH AND PINEAPPLE DELIGHT

Indulge in a tropical fusion of nutrient-packed spinach and sweet pineapple, a refreshing sip of health that's as delightful as it is nourishing.

INGREDIENTS • 2 cups spinach • 1/2 cucumber

• 1 cup pineapple chunks

• I green apple (cored)

INSTRUCTIONS

1. Wash and chop the ingredients.

2. Juice them together using the Ventray Juicer.

3. Pour into a glass and enjoy.









CLASSIC GREEN JUICE

Experience the timeless goodness of this vibrant blend of greens, brimming with vitamins and minerals, for a revitalizing taste of pure, green vitality.

INSTRUCTIONS

INGREDIENTS

🔊 • 2 cups kale

✓ • 2 cucumbers

• 4 celery stalks

• 2 green apples (cored)

J

- 1. Wash and prepare the ingredients.
- 2. Run them through the Ventray Juicer.
- 3. Serve chilled.







CUCUMBER MINT COOLER

A cool breeze of cucumber and invigorating mint come together in this thirst-quenching elixir, promising refreshment and rejuvenation in every sip.

INGREDIENTS $\bigcirc \circ 2$ cucumbers $\bigcirc \circ 1/2$ cup fresh mint leaves $\bigcirc \circ 1/4$ lime (peeled)

INSTRUCTIONS

1. Wash and cut the cucumbers into appropriate sizes.

2. Juice the cucumbers and lime in the Ventray Juicer.

3. Blend in mint leaves.

4. Serve over ice for a refreshing drink.







 $10/_{11}$



SWEET GREEN GODDESS

Savor the divine harmony of sweetness and green vibrancy in this elixir fit for the gods, a true testament to the power of nature's bounty.

 $\frac{1 \text{ N G R E D I E N T S}}{2 \text{ cups spinach}}$

• 2 green apples (cored)

🖉 • 1 cucumber

INSTRUCTIONS

1. Wash and chop the ingredients.

3. Sip on this naturally sweet green juice.

2. Juice them together using the Ventray Juicer.







GREEN CARROT JUICE

Witness the vibrant union of greens and carrots, a symphony of color and flavor that promises to boost your health and energize your day.

INGREDIENTS

• 2 cups spinach
• 4 carrots (peeled)
• 1 green apple (cored)

VENTRAY

INSTRUCTIONS

1. Wash and chop the ingredients.

2. Juice them together using the Ventray Juicer.









14/₁₅



SPINACH APPLE JUICE

An apple a day meets the nourishing embrace of spinach in this harmonious blend, delivering a crisp, refreshing sip of vitality.

INGREDIENTS

• 2 cups fresh spinach leaves
• 2 green apples (cored)

INSTRUCTIONS

1. Wash and chop the ingredients.

2. Juice them together using the Ventray Juicer.

3. Enjoy this delicious green concoction.







*16/*₁₇



PARSLEY **POWER JUICE**

Feel the invigorating rush of green goodness with the mighty parsley, a powerhouse herb that elevates your health with every sip.

INGREDIENTS • 1 cup parsley leaves

• 2 celery stalks

• I green apple (cored)

INSTRUCTIONS

1. Wash and chop the ingredients.


2. Juice them together using the Ventray Juicer. 3. Pour into a glass and serve immediately.







18/19





APPLE PEAR BEET BLAST

A vibrant blend of apples, pears, and beets for a zesty, health-packed juice explosion.

INGREDIENTS 2 apples (cored) 3 • 1 pear (cored) 3 • 1 small beet (peeled)

INSTRUCTIONS

Wash and chop the apples, pear, and beet.
 Juice all ingredients using the Ventray Juicer.

3. Mix well and serve immediately.





CUCUMBER ORANGE CANTALOUPE COOLER

Crisp cucumber, sweet cantaloupe, and zesty orange unite in a refreshing, hydrating concoction.

INGREDIENTS

-) 1 cucumber
- $\cancel{9}$ 1/4 cantaloupe (skin and seeds removed)
- 1/2 orange (peeled)

INSTRUCTIONS

- Wash the cucumber, cantaloupe, and orange.
 Chop them into appropriate sizes.
- 2. Juice them all together with the Ventray Juicer.
- 3. Chill and enjoy.





ORANGE MELON CARROT REVIVER

A revitalizing blend of orange, melon, and carrot to jumpstart your day with zest.

INGREDIENTS $\bigcirc \bullet 2 \text{ oranges (peeled)}$ $\bigcirc \bullet 1 \text{ cup melon chunks}$

• 2 carrots (peeled)

INSTRUCTIONS

Wash and chop the orange, carrots, and melon.
 Use the Ventray Juicer, juice all the ingredients.

3. Serve immediately for a refreshing kick.

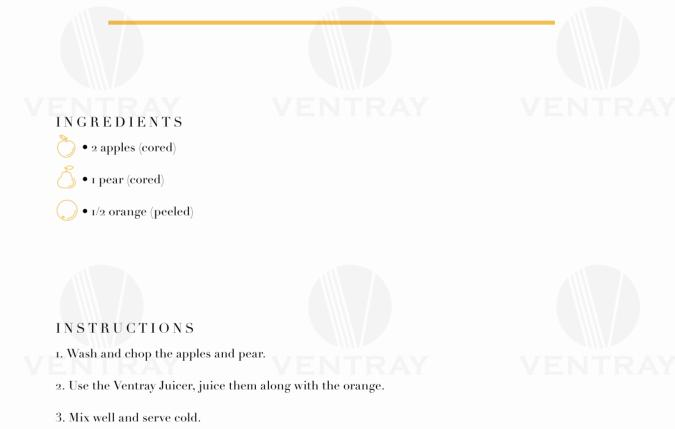




VENTRAY

APPLE PEAR ORANGE SPLASH

A juicy symphony of apple, pear, and orange for a delightful and invigorating sip.





28/29



CARROT BEET MELON MIX

Sweet melon harmonizes with the earthiness of carrots and beets in this energizing elixir.

INGREDIENTS

- 2 carrots (peeled)
 1 small beet (peeled)
- I cup melon chunks

INSTRUCTIONS

Prepare and chop carrots, beet, and melon.
 Juice all ingredients together using the Ventray Juicer.

3. Chill and enjoy the vibrant mix.







MELON CUCUMBER PINEAPPLE REFRESHER

Cool melon meets the vitality of wheatgrass for a revitalizing juice that's both delicious and nutritious.

INGREDIENTS \bigcirc • 1 cup melon chunks \bigcirc • 1/2 cucumber

• 1 cup pineapple chunks

INSTRUCTIONS

Prepare and dice the melon, cucumber, and pineapple.
 Use the Ventray Juicer, juice all the ingredients.

3. Pour into a glass and enjoy.

 $32/_{33}$



ORANGE PINEAPPLE PEAR BLEND

A sunny blend of orange, pineapple, and pear for a fruity, vitamin-rich morning treat.

INGREDIENTS \bigcirc • 1 orange (peeled)

- 1 cup pineapple chunks
- 1 pear (cored)

INSTRUCTIONS

Wash and chop the orange, pineapple, and pear.
 Juice all ingredients together using the Ventray Juicer.

3. Savor your creation! Pour over ice, if desired.









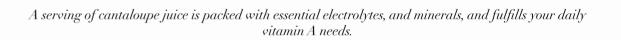
100% PURE FRUIT NECTAR

NTRAY

ENTRAY

VENTRA

CANTALOUPE JUICE



INGREDIENTS $(\mathcal{J}) \bullet_1$ cantaloup VENTRAY

INSTRUCTIONS

1. Cut the cantaloupe in half and remove the seeds.

2. Slice, and remove the rinds, then cut into small cubes.

3. Juice the cantaloupe with the Ventray Juicer.

4. Enjoy.

VENTRAY



RAY





PEAR JUICE



Refreshingly low-calorie homemade pear juice is a summer must-have, packed with vitamins, minerals, and fiber.

INGREDIENTS

INSTRUCTIONS

1. Wash the pears.

2. Core the pears and cut them into small chunks.

3. Juice the pears with the Ventray Juicer.

4. Enjoy!





 $40/_{41}$



CARROT JUICE

VENTRAY

Carrot juice packs a tasty punch of vitamins A, C, and K, delivering both nutrition and flavor.

INSTRUCTIONS

INGREDIENTS

• 4 carrots

- 1. Wash and peel the carrots.
- 2. Chop them into small pieces.
- 3. Juice the carrots with the Ventray Juicer.

4. Enjoy!











ORA JU

ORANGE JUICE

Packed with vitamins and minerals, orange juice naturally enhances immunity.

I N G R E D I E N T S• 4 oranges

INSTRUCTIONS
1. Cut oranges into wedges, and peel.



VENTRAY

2. Add oranges to the Ventray Juicer and juice.

3. Serve.











PEACH JUICE



Sweet, ripe peaches blended to perfection for a refreshing, all-natural juice that tastes like summer in a glass.

INGREDIENTS

INSTRUCTIONS

1. Wash the peaches.

VENTRAY



3. Juice the peaches with the Ventray Juicer.

4. Serve.









HONEYDEW MELON JUICE

Enjoy the refreshing sweetness of hydrating honeydew melon juice, bursting with delightful ripe flavors.

INGREDIENTS

• 1 ripe honeydew melon

INSTRUCTIONS

1. Wash the honeydew melon, cut in half, and remove the seeds.

2. Slice and remove the rinds of the melon then cut it into small cubes.

3. Juice the melon with the Ventray Juicer.

4. Enjoy!





 $48/_{49}$

VENTRAY



ENTRAY

APPLE JUICE



A refreshing and healthful beverage, brimming with vitamins and minerals, supports your immune system.

INGREDIENTS

VENTRAY

VENTRAY

INSTRUCTIONS

Wash the apples.
 Cut them into quarters and remove the core and seeds.

3. Juice the apples with the Ventray Juicer.

4. Enjoy!







50/₅₁



CREATIVE JUICY COCKTAIL

VENTRAY

VENTR

VENTRA

ITRAY



BEETROOT BOURBON BLISS

Dive into the earthy notes of beetroot mingling with the warmth of bourbon.

INGREDIENTS

>> 2 beetroots

>> 2 oz bourbon

INSTRUCTIONS

1. Wash and cut beetroot into small pieces.

2. Juice the beetroot pieces using the Ventray Juicer.

3. Mix the juice with 2 oz bourbon.

4. Serve chilled.





VENTRAY





APPLE WHISKEY WINDDOWN

A touch of whiskey with the sweet tanginess of fresh apples.

INGREDIENTS

ENTRAY

VENTRAY

INSTRUCTIONS

1. Core and cut apples into chunks.

2. Juice the apple chunks using the Ventray Juicer.

3. Stir in 2 oz whiskey to the apple juice.

4. Serve over ice with a cinnamon stick.

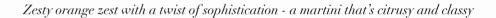








CITRUS BLISS MARTINI



INGREDIENTS $\bigcirc \bullet 3$ large oranges

- 2 oz vodka
 - oz vodka
- Orange or lemon twist for garnish (optional)

INSTRUCTIONS

- 1. Cut oranges into wedges, and peel.
- 2. Juice the oranges using the Ventray Juicer.
- 3. Mix the fresh orange juice with vodka.
- 4, If desired, garnish with a twist of orange or lemon peel.
- 5. Serve over ice.





VENTRA

58/₅₉



MINTY MELON MOJITO

A refreshing blend of melon juice with the cool essence of mint and rum.

• 2 cups melon • a handful of mint leaves • 2 oz rum

INGREDIENTS

INSTRUCTIONS

1. Cut the melon into small pieces.

2. Juice the melon and mint leaves using the Ventray Juicer.

3. Mix the juice with 2 oz rum.

4. Serve over ice with a sprig of mint.







PINEAPPLE SCREWDRIVER

Vodka's tropical twist meets the juiced delight of fresh pineapple - a sun-soaked sip.

INGREDIENTS

- 4-5 fresh pineapple slices
- 2 oz vodka
- Pineapple slice or wedge for garnish (optional)

INSTRUCTIONS

- 1. Juice the pineapple slices using the Ventray Juicer.
- 2. Stir in the vodka to the pineapple juice.
- $3. \, {\rm If} \ {\rm desired}, \ {\rm garnish} \ {\rm with} \ {\rm a} \ {\rm pineapple} \ {\rm slice} \ {\rm or} \ {\rm wedge}.$
- 4. Serve over ice.









ENTRAY

VODKA APPLE

VENTRAY

Crisp apples meet smooth vodka, shaken to perfection - a spirited sip of orchard elegance.

INGREDIENTS

• 2 apples

• 2 oz vodka

Apple slice or wedge for garnish (optional)

INSTRUCTIONS

1. Wash the apples, cut into quarters, and remove the core and seeds.

- 2. Juice the apples using the Ventray Juicer.
- 3. Mix the fresh apple juice with Vodka.
- 4, If desired, garnish with a thin apple slice or wedge.

5. Serve over ice.











PEAR GIN MIX

VENTRAY

Blend the essence of ripe pears with a dash of gin to create a luscious cocktail – your sip of pure delight.

INGREDIENTS

• 2 oz gin

Pear slice for garnish (optional)

INSTRUCTIONS

1. Wash and peel the ripe pears, removing the cores. Cut them

into small chunks.

2. Juice the pears using the Ventray Juicer.

3. Mix the fresh pear juice with gin.

4, If desired, garnish with a thin pear slice.

5. Serve over ice.

VENTRAY





Other Kitchen Accessories





Aprons

Bowls and plates



Utensils



Upcoming New Arrivals



Tablecloths



Gloves

Tablewares

ΨP(











480 Slow Press

Masticating Juicer



800 Slow Press

Masticating Juicer



800 Slow Press

Masticating Juicer









900 Slow Press Masticating Juicer







with Attachment Hub



BabyGrow Plus

Baby Food Maker

Peach



Baby Food Maker







BabyGrow Baby Food Maker Blue



BabyGrow

Baby Food Maker

Dishwasher



DW55AD Countertop

Dishwasher



DW55 Countertop

Dishwasher



Oven

VENTRAY Mini Oven Master





BabyGrow Plus

Baby Food Maker

Green

Blender



Baby Food Maker











EL-GRILL Smokeless

EL-GRILL Smokeless EL-GRILL Smokeless Electric Indoor Grill-Red Electric Indoor Grill-Blue

EL-GRILL Smokeless Electric Indoor Grill-Beige

EL-GRILL Smokeless Electric Indoor Grill-White Electric Indoor Grill-Pink

Massage Shower Head







New Arrival Ventray Essential





Ginnie Juicer-Yellow Ginnie Juicer-Green



VENTRAY Essential Every Grill-Purple

VENTRAY Essential VENTRAY Essential Every Grill-Orange Every Grill-Green

VENTRAY Essential Every Grill-Blue



Share your #VentrayKitchen on 💿 🖸 🕑 to win FREE accessories!

























